SIDCL/Sect./2016-17/1487

September 23, 2016

BSE Limited Phiroze Jeejeebhoy Towers Dalal Street, Mumbai - 400 001 BSE Script code: 511411

The Secretary
The Calcutta Stock Exchange Limited
7, Lyons Range
Kolkata - 700001
CSE Script code: 26027

Dear Sir / Madam,

Sub: 26th Annual General Meeting of Company

This is to inform you that the 26th Annual General Meeting (AGM) of the Company has been duly convened and held on Friday, 23rd September 2016 at the 'India Power Convergence Centre', Plot No. X- 1, 2 & 3, Block-EP, Sector-V, Salt Lake City, Kolkata-700091 at 11:00 A.M.

In this regard, please find enclosed the following:

- A gist of the proceedings of the 26th Annual General Meeting of the Company held on 23rd September, 2016 as per Regulation 30 of SEBI (Listing Obligations and Disclosure Requirements) Regulations 2015.-Annexure-I
- 2. Voting results in the prescribed format as per Regulation 44(3) of SEBI (Listing Obligations and Disclosure Requirements) Regulations 2015- Annexure-II
- Consolidated Scrutinizer's Report dated 23rd September 2016 submitted by CS Deepak Kumar Khaitan, Practicing Company Secretary (FCS No. 5615, CP No. 5207) appointed as Scrutinizer to conduct the voting process (remote e-voting and voting at the AGM through Ballot Paper).- Annexure-III
- 4. Annual Report of the Company for the Financial Year 2015-16 pursuant to Regulation 34 of the SEBI (Listing Obligations and Disclosure Requirements) Regulations 2015 duly approved and adopted by the Members of the Company.- Annexure-IV

Pursuant to Section 108 of the Companies Act 2013 read with Rule 20 of the Companies (Management and Administration) Rules 2014 and Clause 8.6.2 of the Secretarial Standard-2 on General Meeting issued by The Institute of Company Secretaries of India as amended from time to time and the voting results alongwith the Scrutinizer's Consolidated Report is available on the Company's website www.shristicorp.com and on the website of Karvy Computershare Private Limited (https://evoting.karvy.com) for information of all concerned.

This is for your information and records.

Thanking you,

Yours faithfully,

For Shrist Infrastructure Development Corporation Limited

Manoj Agarwal Company Secretary

Enclo: As above

Shristi Infrastructure Development Corporation Ltd.

Corporate Office: D-2, 5th Floor, Southern Park, Saket Place, Saket, New Delhi - 110 017, India, T.: +91 11 6602 5600 F.: +91 11 6602 5818

Registered Office: Plot No. X - 1, 2 & 3, Block-EP, Sector-V, Salt Lake City, Kolkata-700 091, T.: +91 33 4020 2020/4015 4646 F.: +91 33 4020 2099

E.: contact@shristicorp.com www.shristicorp.com CIN - L 65922WB1990PLC049541





Gist of Proceedings of 26th Annual General Meeting of Shristi Infrastructure Development Corporation Limited

The 26th Annual General Meeting of the Members of Shristi Infrastructure Development Corporation Limited has been duly convened and held on Friday, 23rd September 2016 at the 'India Power Convergence Centre', Plot No. X – 1, 2 & 3, Block – EP, Sector – V, Salt Lake City, Kolkata – 700091 at 11:00 A.M.

Mr. Dipak Kumar Banerjee, Chairman of the Company, took the Chair and welcomed all those present to the 26th Annual General Meeting (AGM) of the Company.

He informed that as per the record of the attendance 145 Members representing 21250520 Equity Shares were present at the Meeting.

Therefore, he informed the Members that the requisite quorum was present and called the Meeting to order. The Quorum was present throughout the Meeting.

The Meeting was attended by all the Directors (except Mr. Vinod Kumar Anand Juneja, Independent Director due to some personal reasons), Chief Financial Officer, Company Secretary, representative of Statutory Auditor and the Secretarial Auditor of the Company.

Thereafter, the Chairman delivered his speech. He gave an overview of the financial performance of the Company for the Financial Year ending 31st March 2016 and its future outlook. He also stated in his speech that the Company is now expanding its operations on pan India basis. He further informed that there are no qualifications, reservation or adverse remark in the Auditor's Report on Financial Statements and the report of the Secretarial Auditor of the Company.

The Chairman informed the Members that in compliance with the provisions of Section 108 of the Companies Act 2013 read with Rule 20 of the Companies (Administration and Management) Rules 2014 and the provisions of Regulation 44 of the SEBI (Listing Obligations and Disclosure Requirements) Regulations 2015 (hereinafter referred as SEBI (LODR) Regulation 2015), the Company had extended Remote electronic voting (e-voting) facility, i.e. facility of casting votes by an electronic voting system from a place other than venue of general meeting, to the Members in respect of the business transacted at the 26th AGM. The Remote e-voting period commenced on Tuesday, September 20, 2016 (9:00 A.M) and ended on Thursday, September 22, 2016 (5:00 P.M).

The Chairman further informed the Members that voting at the AGM through ballot paper was made available at the meeting for the Members who have not casted their votes through Remote e-voting.





He further informed that the Company had engaged the services of M/s. Karvy Computershare Private Limited (Karvy) as the authorized agency to provide e-voting facility and had appointed CS Deepak Kumar Khaitan, Practicing Company Secretary (FCS No. 5615, CP No. 5207) as the Scrutinizer for the purpose of scrutinizing the voting process (Remote e-voting as well as voting at the AGM through Ballot paper) in a fair and transparent manner.

Before ordering for vote by Ballot paper, the Chairman invited the Members to ask their questions, comments or clarification on the Annual Report or any of the items stated in the Notice of the 26th AGM of the Company. Upon the Members completing their submissions, the Chairman furnished requisite clarifications to all the relevant queries raised by the Members.

Thereafter, the Chairman took up the Agenda Items contained in the Notice and ordered for voting by ballot paper on all resolutions for the Ordinary and Special Business as set out in the Notice of the 26th AGM of the Company, which are as follows:

Adoption of Audited Financial Statements including Audited Consolidated Financial Statements for the financial year ended 31st March 2016 and the Reports of the Board of Directors and Auditors thereon. Declaration of dividend for the Financial Year ended 31st March 2016 Appointment of a Director in place of Mr. Sunil Jha (holding DIN 00085667), who retires by rotation and being eligible, seeks re-appointment. Ratification of appointment of M/s. S. S. Kothari & Co. as Statutory Auditors and to authorize the Board to fix their remuneration for the financial year ending 31st March 2017. Special Business Approval of Related Party Transactions.

Thereafter, the Chairman invited the Scrutinizer appointed for scrutinizing the e-voting and ballot voting process, after closure of the meeting, to take over the ballot voting proceedings and informed that results of the voting will be declared on or before Sunday, 25th September 2016 at the registered office of the Company at Plot No. X–1, 2 & 3, Block–EP, Sector–V, Salt Lake City, Kolkata–700091 and thereafter the announced Voting Results and the Scrutinizer's Consolidated Report shall be submitted to the Stock Exchanges in the prescribed format and the same shall also be placed on the Company's website www.shristicorp.com and Karvy's website https://evoting.karvy.com.

Thanking the Members for their participation, the Chairman announced formal closure of the 26th Annual General Meeting.



Shristi Infrastructure Development Corporation Limited	
Details of Voting Results as per Regulation 44(3) of SEBI (Listing Obligations and Disclosure Requirements) Regulations, 2015	ons, 2015
Date of AGM/ EGM :	Friday, 23 rd September 2016
Total no. of Shareholders on record date	11886
No. of shareholders present in the meeting either in person or through proxy:	145
Promoters and Promoter Group:	1
Public	144
No. of shareholders attended the meeting through Video Conferencing	
Promoters and Promoter Group:	Not Applicable
Public	Not Applicable

em)
=:
용
h agend
£
Sacl
or e
Ę
- €
arat
ara
Ř
ğ
Š
ŏ
g:
ě
2
e Ē
ē
2
픙
얆
ě
Ξ̈́
ė
Ē
89
⋖

Resolution required (Ordinals/Aspecel):	ORDINARY FLOR ECEIVE, consideral the financial year ended 31st Marc	elverconsiderar nded 31st Marc	d adoptified n2015 and the	ndited Financial Sta Reports of the Boar	ements including A diof Directors and	udited Consoli Auditors thered	ind adopt the Audited Financial Statements Including Audited Consolidated Financial Statements for ch 2016 and the Reports of the Board of Directors and Auditors thereon		
Whether promoter/ promoter group are interested in the agenda/resolution?	ON.							Manage section and the section and the section of t	
A STATE OF THE PARTY OF THE PAR				Scott Votes valled 8			% of Votes In a garage		
		Ozof shares			or other lates Now	October 1			
		held it				agalinsi (5) 1. 6-			
Promoter and Promoter Group	E-Voting		16638919	100.000	16638919	0	100.000	0.000	
	Poll		0	0.000	0	0	0.000	0.000	
	Postal Ballot	16538919							
	(if applicable)		•	•	-	1	•	1	
	Total	16638919	16638919	100.000	16638919	0	100.000	0.000	
Public- Institutions	E-Voting		0	0.000	0	0	0.000	0.000	
	Poll	1	0	0.000	0	0	0.000	0.000	
	Postal Ballot (if	L 07							
	applicable)		-	-	•	1	•	1	
	Total	20	0	0.000	0	0	0.000	0.000	
Public- Non Institutions	E-Voting		4710110	84.698	4710110	0	100.000	0.000	
	Poll	1501523	163	0.003	161	2	98.773	1.227	7
	Postal Ballot	TOOTOCC			···			WE	S
	(if applicable)		-	*	1	•	•		H
	Total	5561061	4710273	84.701	4710271	2	100.000	0.000	-
Total		22200000	21349192	96.168	21349190	2	100.000	0.000	R
			No.	STATE OF THE PARTY				то	IS ⁻
			SAIR	S VA VA VA				LIFE	ΓΙ
			3	101 VIVE					





Resolution required: (Ordinary)/ Special)** Whether promoter/ promoter group are	ORDINARY - To de	are dividend fo	rthe financial y	claire dividend for the financial year ended 31st March 2016	arch 2016			
Caregory (1)	Mode-of Vraing	No. of shares held (I)	No. or votes polled (2)	% of youtes Polled on outstanding No of Votes = space 1, 1, 1, 1, 1, 1, 1, 1, 1, 1, 1, 1, 1,	No. of Votes – IN In: Evotri (d)	No. Of Votes - against (5)	% of Votes in Payour or votes policy policy policy policy (5) = 100 · 100 · 100 · 100 · 100 · 100 · 100 · 100 · 100 · 100 · 100 · 100 · 100 · 100 · 100 · 100 · 100 · 100 · 100 · 100 · 100 · 100 · 100 · 100 · 100 · 100 · 100 · 100 · 100 · 100 · 100 · 100 · 100 · 100 · 100 · 100 · 100 · 100 · 100 · 100 · 100 · 100 · 100 · 100 · 100 · 100 · 100 · 100 · 100 · 100 · 100 · 100 · 100 · 100 · 100 · 100 · 100 · 100 · 100 · 100 · 100 · 100 · 100 · 100 · 100 · 100 · 100 · 100 · 100 · 100 · 100 · 100 · 100 · 100 · 100 · 100 · 100 · 100 · 100 · 100 · 100 · 100 · 100 · 100 · 100 · 100 · 100 · 100 · 100 · 100 · 100 · 100 · 100 · 100 · 100 · 100 · 100 · 100 · 100 · 100 · 100 · 100 · 100 · 100 · 100 · 100 · 100 · 100 · 100 · 100 · 100 · 100 · 100 · 100 · 100 · 100 · 100 · 100 · 100 · 100 · 100 · 100 · 100 · 100 · 100 · 100 · 100 · 100 · 100 · 100 · 100 · 100 · 100 · 100 · 100 · 100 · 100 · 100 · 100 · 100 · 100 · 100 · 100 · 100 · 100 · 100 · 100 · 100 · 100 · 100 · 100 · 100 · 100 · 100 · 100 · 100 · 100 · 100 · 100 · 100 · 100 · 100 · 100 · 100 · 100 · 100 · 100 · 100 · 100 · 100 · 100 · 100 · 100 · 100 · 100 · 100 · 100 · 100 · 100 · 100 · 100 · 100 · 100 · 100 · 100 · 100 · 100 · 100 · 100 · 100 · 100 · 100 · 100 · 100 · 100 · 100 · 100 · 100 · 100 · 100 · 100 · 100 · 100 · 100 · 100 · 100 · 100 · 100 · 100 · 100 · 100 · 100 · 100 · 100 · 100 · 100 · 100 · 100 · 100 · 100 · 100 · 100 · 100 · 100 · 100 · 100 · 100 · 100 · 100 · 100 · 100 · 100 · 100 · 100 · 100 · 100 · 100 · 100 · 100 · 100 · 100 · 100 · 100 · 100 · 100 · 100 · 100 · 100 · 100 · 100 · 100 · 100 · 100 · 100 · 100 · 100 · 100 · 100 · 100 · 100 · 100 · 100 · 100 · 100 · 100 · 100 · 100 · 100 · 100 · 100 · 100 · 100 · 100 · 100 · 100 · 100 · 100 · 100 · 100 · 100 · 100 · 100 · 100 · 100 · 100 · 100 · 100 · 100 · 100 · 100 · 100 · 100 · 100 · 100 · 100 · 100 · 100 · 100 · 100 · 100 · 100 · 100 · 100 · 100 · 100 · 100 · 100 · 100 · 100 · 100 · 100 · 100 · 100 · 100 · 100 · 100 · 100 · 100 · 100 · 100 · 100 · 100 · 100 · 100 · 100 · 100 · 100 · 100 · 100 · 100	% of Votes against on votes polled (7)≡[(5)/(2)]*100
Promoter and Promoter Group	E-Voting		16638919	100.000	16638919	0	100.000	00000
	Poll	1000010	0	000:0	0	0	000:0	0.000
	Postal Ballot (if applicable)		ı		,	1	•	
	Total	16638919	16638919	100.000	16638919	0	100.000	0.000
Public- Institutions	E-Voting		0	0.000	0	0	0.000	0.000
	Poll	L	0	0.000	0	0	0.000	0.000
	Postal Ballot (if applicable)	<u> </u>	'		,	•	,	4
	Total	20	0	0.000	0	0	0.000	0.000
Public- Non Institutions	E-Voting		4710110	84.698	4710110	0	100.000	0.000
	Poll	190192	163	0.003	191	2	98.773	1.227
	Postal Ballot	TOOTOCC						
	(if applicable)	•	1	1	•	•	•	1
	Total	5561061	4710273	84.701	4710271	2	100.000	0.000
Total		22200000	21349192	96.168	21349190	2	100.000	0.000





(K-solution, required: (Ordinary/Special)	ORDINAR/ATO ap	point a Directorin place of Mr. 8 g eligible, seeks re-appointment	in place of Mr re-appointmen	Sunflisha (holding	DIN 00085567), W	no retires by r	point a Director in place of Mr. Sunil Jha (holding DIN 00085667), who retires by rotation at this Annual General g eligible, seeks re-appointment:	
Whether promoter/ promoter group are interested in the agenda/resolution?	No							
				% of Votes Polled			SOLVE SILE	
		No. of shares	No. of woles	Ē	No of Votes - No of Votes -	o of Votes	8	
	- Throng side-Institute	# heid(d)	poller (2) 54	Shares	m favour (d)	against (5)	ALEXADES Verrenes	
高語の B. C. Mar 18 18 18 18 18 18 18 18 18 18 18 18 18				(S)=(2)/(4)(£.100)			8	
Promoter and Promoter Group	E-Voting		16638919	100.000	16638919	0	100.000	0.000
	Poll	01006331	0	0.000	0	0	0.000	0.000
	Postal Ballot	ETCOCOOT						
	(if applicable)		•	-	•	_	1	1
	Total	16638919	16638919	100.000	16638919	0	100.000	0.000
Public- Institutions	E-Voting		0	0.000	0	0	0.000	0.000
	Poll		0	0.000	0	0	0.000	0.000
	Postal Ballot	707						
	(if applicable)		•	-	-	8	•	
	Total	20	0	0000	0	0	0.000	0.000
Public- Non Institutions	E-Voting		4710110	84.698	4710110	0	100.000	0.000
	Poll	1001001	163	0.003	161	2	98.773	1.227
	Postal Ballot	TOOTOCC						
	(if applicable)		-	_		_	•	1
	Total	5561061	4710273	84.701	4710271	2	100.000	0.000
Total		22200000	21349192	96.168	21349190	2	100.000	0.000





Resolution required: (Ordinary/ Special)	Ospininky rozali reminestion opi	fythe appoint ne fnancal ye	iff,the appointment of M/s. S. Sakothari &.C. the financial year ending on 31st March 2019	S. Kelitali Meosas r. Marel 2017	Skrintos/Alidite	os and to auth	iNgthe appointment of MJS S Sakothani & Co, sasStatutory Auditors and to authorize the Board to figure in Finan he financial year-ending on 31.51 March 2017	
Whether promoter/ promoter group are interested in the agenda/resolution?	No							
			8 45 8 10 57	Soft Consider	* CANADIDATE		Protection	
VIO.711.4				on confidential for		e do volvan	Ú	
			polled 21 se			akajnst (5)	(6)=[(4)/(2)]*ΩΩ]=(
Promoter and Promoter Group	E-Voting		16638919	100.000	16638919	0	100.000	0.000
	Poll	16639010	0	0000	0	0	0.000	0.000
	Postal Ballot	CTCOCOOT						
	(if applicable)		•	-	,	1		1
	Total	16638919	16638919	100.000	16638919	0	100.000	0.000
Public- Institutions	E-Voting		0	0.000	0	0	0.000	0.000
	Poll	0,	0	0.000	0	0	0.000	0.000
	Postal Ballot	07						
	(if applicable)		1	•	-	•	1	•
	Total	20	0	0.000	0	0	0.000	0.000
Public- Non Institutions	E-Voting		4710110	84.698	4710110	0	100.000	0.000
	Poll	120122	163	0.003	161	2	98.773	1.227
	Postal Ballot	TOOTOCC						
	(if applicable)		1	•	-		1	•
	Total	5561061	4710273	84.701	4710271	2	100.000	0.000
Total		22200000	21349192	96.168	21349190	2	100.000	0.000





Resolution required: (Ordinary// Special) #1	Ordinary Approva		of Related Party, Transactions					
Whether promoter/ promoter group are	Yes							
			BERNSHAD!	% of Votes Polled		6-1		は日本語の地である。
		An alastra Mosalivita	SCHOOL TOOK	्रेगीनाध्यक्षांक्रकार्		of Votes – fat	davour on Voles	
		i E	polled (9)	Starts	in avoir (ii) Litains (i)			
						(9)	(6) (9) (9) (5) (6)	
Promoter and Promoter Group	E-Voting		16538319	99.395	16538319	0	100.000	0.000
	Poll	01000301	0	0000	0	0	0.000	0.000
	Postal Ballot	Teeseat						
	(if applicable)	-	-,	•	•	•	•	•
	Total	16638919	16538319	99.395	16538319	0	100.000	0.000
Public- Institutions	E-Voting		0	0000	0	0	0.000	0.000
	Poll		0	0.000	0	0	0.000	0.000
	Postal Ballot	07						
	(if applicable)		•	-	-	١	•	•
	Total	20	0	0.000	0	0	0000	0.000
Public- Non Institutions	E-Voting		4710110	84.698	4710110	0	100.000	0.000
	Poll	1901951	163	0.003	161	2	98.773	1.227
	Postal Ballot	Tentecc		-				
	(if applicable)		•	•	•	•	•	•
	Total	5561061	4710273	84.701	4710271	2	100.000	0.000
Total		22200000	21248592	95.714	21248590	2	100.000	0.000



CS Deepak Kumar Khaitan B.Com(H), M.Com, F.C.S.,DCG(ICSI) Practising Company Secretary

Mobile: + 91 90070 55560 ⊕:khaitan52@gmail.com / info@deepakkhaitan.com : + 91 98303 06692 ⊕:officedkk@gmail.com

GEM House, 5B Russell Street, Unit 7B, 7th Floor, Kolkata - 700 071

Consolidated Report of the Scrutinizer

[In accordance with Section 108 of the Companies Act, 2013 read with Rule 20 of The Companies (Management and Administration) Rules, 2014]

To
The Chairman
Shristi Infrastructure Development Corporation Limited
Plot No. X - 1, 2 & 3 Block - EP
Sector - V, Salt Lake City
Kolkata - 700 091
West Bengal

Dear Sir,

Pursuant to the letter dated 13th August, 2016 issued by Shristi Infrastructure Development Corporation Limited having CIN: L65922WB1990PLC049541 (hereinafter referred to as 'the Company') appointing me as the Scrutinizer under Section 108 of the Companies Act, 2013 read with Rule 20(4)(ix) of The Companies (Management and Administration) Rules, 2014 in respect of Notice of Annual General Meeting dated 13th August, 2016 for the purpose of remote e-voting and voting by ballot process at the meeting. I have examined the records of remote e-voting, ballots and other relevant papers as required for that purpose. In my opinion and to the best of my information and according to the examinations carried out by me and explanations furnished to me by the Company, its officers and agents, I hereby submit my consolidated report w.r.t the aforesaid remote e-voting and voting by ballot process at the meeting as under:-

- The remote e-voting was unblocked on 23rd September, 2016 in the presence of two witnesses who are not in employment of the Company i.e. CS Siddhi Dhandharia and CS Prerna Verma, as prescribed by law.
- 2. Particulars of all the remote e-voting and voting by ballot process as received at the meeting have been entered in a register separately maintained for the purpose.

CS Deepak Kumar Khaitan B.Com(H), M.Com, F.C.S.,DCG(ICSI)

Mobile: + 91 90070 55560 *\text{d}:khaitan52@gmail.com/info@deepakkhaitan.com}

Practising Company Secretary 2: +91 98303 06692 : officedkk@gmail.com

GEM House, 5B Russell Street, Unit 7B, 7th Floor, Kolkata - 700 071

- 3. The remote e-voting as well as the voting by ballot process at the meeting were duly scrutinized wherein the shareholding was matched with the closing status of the Register of Members on the cut-off date i.e. 16th September, 2016 as provided by the Company and the votes casted have been considered accordingly.
- 4. I am producing before you the ballot papers, register and the related records including print out of remote e-voting as available from the login Id from the website being https://evoting.karvy.com (as provided by Karvy Computershare Private Limited) for verification at your end at the time of submitting this report but they shall remain under my safe custody till you consider, approve and sign the minutes of the meeting.
- 5. Thereafter the same shall be handed over to you in terms of Rule 20(4)(xv) of The Companies (Management and Administration) Rules, 2014.
- 6. In my opinion, based on the above scrutiny, the 5 (Five) resolutions from item nos. 1 to 5 of the above-mentioned notice may be considered to have been passed with requisite majority as understood herein below:-

Item No.	Particulars	In terms of no. of Shares	Percentage out of valid votes cast
1.	Votes cast in favour of the		
	proposed resolution		
	By Remote e-voting	21349029	
	By Ballot Paper	161	
	Sub total (A)	21349190	100.00
	Votes cast against the proposed		
	resolution		
	By Remote e-voting	0	
	By Ballot Paper	. 2	
	Sub total (B)	2	opak Kuma, 0.00
	TOTAL (A) + (B)	21349192/ ₆	F.C.S. No. 5015 2

CS Deepak Kumar Khaitan B.Com(H), M.Com, F.C.S.,DCG(ICSI) Practising Company Secretary

Mobile: + 91 90070 55560 ⊕:khaitan52@gmail.com / info@deepakkhaitan.com **2**: + 91 98303 06692 ⊕:officedkk@gmail.com

GEM House, 5B Russell Street, Unit 7B, 7th Floor, Kolkata - 700 071

Item No.	Particulars	In terms of no. of Shares	Percentage out of valid votes cast
2.	Votes cast in favour of the proposed resolution		
	By Remote e-voting	21349029	
	By Ballot Paper	161	
	Sub total (A)	21349190	100.00
	Votes cast against the proposed resolution		
	By Remote e-voting	0	
	By Ballot Paper	2	
	Sub total (B)	2	0.00
	TOTAL (A) + (B)	21349192	100

Item	Particulars	In terms of no.	Percentage out of
No.	i di dicalai s	of Shares	valid votes cast
3.	Votes cast in favour of the		
	proposed resolution		
	By Remote e-voting	21349029	
=	By Ballot Paper	161	
	Sub total (A)	21349190	100.00
	Votes cast against the proposed		
	resolution		
	By Remote e-voting	0	
	By Ballot Paper	2	
	Sub total (B)	2	0.00
	TOTAL (A) + (B)	21349192	100



CS Deepak Kumar Khaitan B.Com(H), M.Com, F.C.S.,DCG(ICSI)

Practising Company Secretary

Mobile: + 91 90070 55560 ⁴:khaitan52@gmail.com / info@deepakkhaitan.com **雷**: + 91 98303 06692 ℃: officedkk@gmail.com

GEM House, 5B Russell Street, Unit 7B, 7th Floor, Kolkata - 700 071

Item	Particulars	In terms of no.	Percentage out of
No.	Particulars	of Shares	valid votes cast
4.	Votes cast in favour of the		
	proposed resolution		
	By Remote e-voting	21349029	
	By Ballot Paper	161	
	Sub total (A)	21349190	100.00
	Votes cast against the proposed		
	resolution		
	By Remote e-voting	0	
	By Ballot Paper	2	
	Sub total (B)	2	0.00
	TOTAL (A) + (B)	21349192	100

Item No.	Particulars	In terms of no. of Shares	Percentage out of valid votes cast
5.	Votes cast in favour of the proposed resolution		
	By Remote e-voting	21248429	
	By Ballot Paper	161	
-	Sub total (A)	21248590	100.00
	Votes cast against the proposed		- William Control
	resolution		
	By Remote e-voting	0	
	By Ballot Paper	2	
	Sub total (B)	2	0.00
	TOTAL (A) + (B)	21248592	100

CS Deepak Kumar Khaitan B.Com(H), M.Com, F.C.S.,DCG(ICSI) Practising Company Secretary

Mobile: +91 90070 55560

⊕:khaitan52@gmail.com / info@deepakkhaitan.com

=: +91 98303 06692⊕:officedkk@gmail.com

GEM House, 5B Russell Street, Unit 7B, 7th Floor, Kolkata - 700 071

7. Decimals have been suitably rounded off, wherever required.

8. You may accordingly satisfy yourself and declare the result.

F.C.S. No. 5615 C. P. No. 5207

Company

Thanking you,

Place: Kolkata

Date: 23.09.2016

Signature:

Name: Deepak Kumar Khaitan F.C.S. No.: 5615 / C.P. No.: 5207

ICSI Unique Code No. : I2003WB347200

as authorized

Saristi infrastructuse
Saryalopment Corporation 246

Dulaiteur

Scientificants parameters.

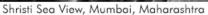
Countersigned by (Chairman)

Date: 23.09.2016



ANNUAL REPORT 2015-16







Westin Hotel and The V, Kolkata, West Bengal

Vision

To evolve and deliver new paradigms of living that create a fusion of Indian wisdom blended with the best of global innovations.

Mission

To develop and achieve holistic environment for generations, in order to bequeath a legacy across all economic segments, which will transcend the limits of present global lifescapes.

SHRISTI INFRASTRUCTURE DEVELOPMENT CORPORATION LIMITED

CORPORATE INFORMATION

BOARD OF DIRECTORS

Mr. Dipak Kumar Banerjee, Chairman

Mr. Kailash Nath Bhandari

Mr. Sakti Prasad Ghosh

Mr. Vinod Kumar Anand Juneja

Mr. Braja Behari Mahapatra

Dr. Srabani Roy Choudhury

Mr. Sunil Jha, Managing Director

CHIEF FINANCIAL OFFICER

Mr. Badri Kumar Tulsyan

COMPANY SECRETARY

Mr. Manoj Agarwal

STATUTORY AUDITORS

S. S. Kothari & Co.

Chartered Accountants

INTERNAL AUDITORS

G. P. Agrawal & Co.

Chartered Accountants

SECRETARIAL AUDITORS

K. Arun & Co.

Company Secretaries

ADVOCATES

Khaitan & Co.

PRINCIPAL BANKERS

Yes Bank

Axis Bank

Indian Bank

Oriental Bank of Commerce

UCO Bank

REGISTERED OFFICE

Plot No.X-1, 2 & 3, Block- EP,

Sector V, Salt Lake City, Kolkata-700091

Tel: +91-33- 40202020; Fax: +91-33- 40202099

Website: www.shristicorp.com

CORPORATE IDENTIFICATION NUMBER

L65922WB1990PLC049541

LISTING

BSE Limited

The Calcutta Stock Exchange Limited

AUDIT COMMITTEE

Mr. Sakti Prasad Ghosh, Chairman

Mr. Dipak Kumar Banerjee

Mr. Kailash Nath Bhandari

Mr. Braja Behari Mahapatra

STAKEHOLDERS' RELATIONSHIP COMMITTEE

Dr. Srabani Roy Choudhury, Chairperson

Mr. Sakti Prasad Ghosh

Mr. Kailash Nath Bhandari

Mr. Vinod Kumar Anand Juneja

Mr. Braja Behari Mahapatra

NOMINATION & REMUNERATION COMMITTEE

Mr. Braja Behari Mahapatra, Chairman

Mr. Kailash Nath Bhandari

Mr. Dipak Kumar Banerjee

Mr. Sakti Prasad Ghosh

COMMITTEE OF DIRECTORS

Mr. Dipak Kumar Banerjee, Chairman

Mr. Sakti Prasad Ghosh

Mr. Braja Behari Mahapatra

Mr. Sunil Jha

SHARE TRANSFER COMMITTEE

Mr. Sakti Prasad Ghosh, Chairman

Mr. Sunil Jha

Mr. Badri Kumar Tulsyan

Mr. Manoj Agarwal

REGISTRAR & SHARE TRANSFER AGENTS

Karvy Computershare Pvt. Ltd.

Karvy Selenium, Tower- B,

Plot no. 31-32, Gachibowli, Financial District,

Nanakramguda,

Hyderabad - 500032

Tel: 1800 3454 001, 040-67162222

Fax: 040-23001153

DEPOSITORIES

National Securities Depository Limited Central Depository Services (India) Limited

26TH ANNUAL GENERAL MEETING

To be held on Friday, September 23, 2016 at 11:00 a.m. at "India Power Convergence Centre", Plot No X - 1, 2 & 3, Block EP, Sector V, Salt Lake, Kolkata-700091

CONTENTS





It is the duty of every person to contribute in the development and progress of India



Swami Vivekananda

THE ROAD TO LEADERSHIP


For over 16 years now, we have been relentlessly working to the cause of steering the nation ahead. By partnering with renowned names in the field of infrastructure, construction of roads, power plants, townships and other infrastructure projects, we have been playing a part in shaping modern India. In addition, we believe in 'inclusive growth' which involves bringing the fruits of economic development to all sections of society by making investments in tier II and III cities. At SHRISTI, we don't wait for the future, we create it. The Shristi Group has played quite the role of a 'visionary' in social infrastructure development of eastern & north-eastern India. The concept of a green integrated township was first executed by Shristi.

Today, Shristi is one of the largest infrastructure development companies in India. We have marked our presence in 12 cities including six retail developments in six cities; building Townships, Hotels, Logistic Hubs, Industrial Parks & more. We bring joy, delight and satisfaction to thousands of people. Our homes fulfill the dream of a family home; our Malls and Leisure Centres bring pleasure to the citizens & our Commercial and Industrial Hubs facilitate business. We draw inspiration from engineering marvels that have contributed immensely in raising the standards of infrastructure, and paving the way for economic prosperity and a good life for all.

At SHRISTI, we also find immense inspiration from the timeless masterworks of spiritual kind. These words of wisdom continue to guide us in our actions and thoughts, helping us to create a better life for the human kind.

Welcome to life!





India is an ancient country. It is also a country on the threshold of modern transformation that will not only make lives better but also seal its place among the world's greatest nations.

It is in this transformation that Shristi plays a role.


Smart cities, industrial parks, logistics parks, integrated townships are essential elements of this drive to modernity. So are roads, bridges and civic amenities. To make life better, people also need good homes and hotels; hospitals, offices and schools; and, of course, malls, clubs, multiplexes.

In each of these many aspects of modern infrastructure, Shristi has developed impeccable credentials - from concept to commissioning. We are one of the few companies in India to command holistic capabilities across the spectrum of infrastructure development. We are uniquely geared to create the India of tomorrow.



TOWNSHIP & RESIDENTIAL

Thousands of families are living in homes developed by Shristi, and the number is growing by the day. Its integrated townships and housing projects ensure a better quality of life, ushering in the metropolitan lifestyle in fast evolving towns.



Shristi Sea View, Mumbai, Maharashtra

Shristi Sea View, a heaven of tranquility, epitomises splendid living with a panoramic view of Mumbai.





Shristinagar, Guwahati, Assam

Shristinagar Guwahati is an integrated township spread across 250 acres in the capital of Assam. The township plan comprises Villas, Apartments, Commercial & Retail Development, Leisure, Educational and Health facilities.



The Arena, Haldia, West Bengal

The Arena - Residences is an integrated township built around a stadium.



Shanti Shristi, Santiniketan, West Bengal

Shanti Shristi is a designer Bungalow Estate in Santiniketan amidst nature and is an abode of peace.

MALLS & MIXED USE DEVELOPMENTS



Sentrum, Asansol, West Bengal

Sentrum, Asansol's largest Shopping Mall with Multiplex and Food Court at Shristinagar - Asansol, is operational. It also comprises a Club, a Global School and Commercial Buildings.



Sentrum, Krishnanagar, West Bengal

Krishnagar Sentrum comprises Housing Towers with a Leisure Club and Commercial Complex.



City Centre, Durgapur, West Bengal

Durgapur City Centre, Shristi's first condominium project, comprises a Commercial Plaza & Shopping Mall along with Multiplex, Food Court and Residential Tower.



Aitorma Sentrum, Agartala, Tripura

Aitorma Agartala Sentrum is the first-of-its-kind Retail & Commercial Plaza in the state of Tripura. It has elevated the lifestyle of the people of Agartala.

ECONOMIC PARKS



Kanchanjanga Integrated Park, Siliguri, West Bengal

The Integrated Park at Fatapukur comprises an Industrial Zone, Social Infrastructure and related facilities for the development of the Industrial Park.



Raniganj Square - The Highway Hub, Raniganj, West Bengal

Raniganį Square - The Highway Hub comprises Shopping, Warehousing, Transport and Logistics services which will provide integrated transport facilities at a common location.

HOSPITALITY & HEALTHCARE



Westin Hotel and The V, Kolkata, West Bengal Shristi Hotel Private Ltd. is developing a premium Five Star Hotel Complex at New Town, Kolkata.



Shristi Udaipur Hotels & Resorts, Udaipur, Rajasthan

Shristi Udaipur Hotels & Resorts Pvt. Ltd. is developing a Mixed-Use Complex comprising Shopping, Hospitality and Entertainment at Udaipur. The complex also includes Serviced Apartments.



Suasth Hospital, Navi Mumbai, Maharashtra

Suasth Healthcare (I) Pvt. Ltd. is setting up a 371 bed Super Speciality Hospital and a centre for Liver and Multi-organ Transplant Facility at Navi Mumbai.

INFRASTRUCTURE: CONSTRUCTION & CONSULTANCY

In the field of Infrastructure Construction, SHRISTI has created its mark through the successful completion of these projects, while many more are on the anvil.


- 12 MW (1 x 12) Power Plant at Dishergarh, Asansol
- 450 MW (3 x 150) Power Plant at Haldia
- 220/33 KV Substation Project at J.K. Nagar, Ranigani
- Substations at New Delhi
- Effluent & Sewage Treatment Plant at Durgapur
- Kurseong Sub-divisional Hospital, Darjeeling
- Earth Embankment Work at Tehri Dam
- Eye Hospital at Haldia
- Dwelling Units with complete external services, roads, drainage, etc. at Bareilly
- Dwelling Units for Ministry of Defence in Bhopal
- Auto Component Park at Kharagpur
- Road Projects at various places
- Special Economic Zones (SEZ)

Shristi Urban Infrastructure Development Ltd. is a joint venture with Housing and Urban Development Corporation Ltd. (HUDCO), a Public Sector Company wholly owned by Government of India. It has a pan-India presence, specialising in the fields of Infrastructure, Housing, Commercial Activities, Social & Urban Development and Transport Systems.



The Company has successfully completed several town planning projects, and other challenging projects in various parts of the country are on the anvil:

- Pilot Project for Slum Redevelopment in Haridwar, Uttarakhand under Rajiv Awas Yojana
- Master Plans for seven towns & Rural Development Plans for five villages in Rajasthan
- Preparation of DPR for Scheme of Rehabilitation of twelve towns in Uttar Pradesh
- Planning of District Centre at Pratap Nagar, Jaipur for Rajasthan Housing Board
- City Development Plan of Gangtok City, Sikkim
- Preparation of DPR for Slum Rehabilitation Project for Jalandhar City, Punjab
- Master Plans of two towns in Jharkhand









EXPLORING LIFESPACE IN HARMONY WITH THE ELEMENTS

Created from the belief that the five elements form the basis of all creation, Shristi is a group engaged in infrastructure development with a deep-rooted commitment to create 'spaces for life', in harmony with the elements.

One of the leading Construction and Infrastructure Development Companies in India, Shristi Infrastructure Development Corporation Ltd. started commercial operations in 1999 and is today a pan-Indian company in the fields of Infrastructure Construction, Infrastructure Development and Infrastructure Consultancy.

Infrastructure Construction activities include roads, power plants, hotels, hospitals and urban water systems.

Infrastructure Development has created its mark in projects like integrated townships, healthcare, hospitality, retail malls, logistics hubs, entertainment & sports facilities, commercial & residential complexes, industrial parks and special economic zones.

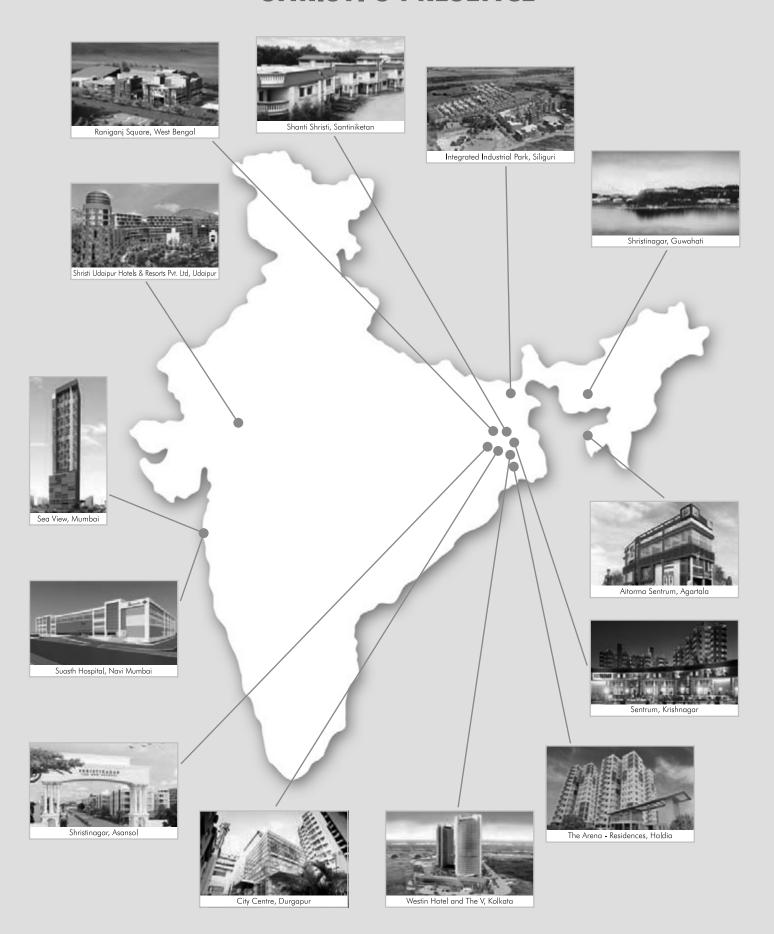
Infrastructure Consultancy includes city development plans, detailed project reports for schemes of rehabilitation as well as urban development, major infrastructural projects and providing total project management solutions.

Shristi has several companies under Public-Private Partnership models with various State and Central Government organisations.

Shristi's focus is to be a creator of new-age urban & social infrastructure, achieve & develop a holistic environment, which will go beyond today's imagination. Exploring traditional wisdom as well as the science of design and planning, Shristi includes cultural contexts and combines the strength of professionalism, environment-friendly practices as well as modern technological innovations to deliver sustainable development.

Shristi has continuously been working to expand the umbrella of companies, products and services to provide a comprehensive mix of infrastructure development solutions. From individuals or institutions to government bodies, Shristi offers the benefit of experience as well as a seamless and complementary combination of resources and expertise of its own and its group companies. Listed on the Calcutta and Bombay Stock Exchanges, the Company focuses on creating value and ensuring timely delivery to clients. Indeed, Shristi aims to become a benchmark in quality and customer satisfaction and a name synonymous with trust, excellence and partnership for growth.

SHRISTI'S PRESENCE



ARCHITECTS & ASSOCIATES

SHRISTI has a long-term strategy based on mutual hand-holding where all architects are able to realise their corporate aims and objectives as well as contribute to the growth of the partnership and industry as a whole. SHRISTI not only recognises but underscores the importance of global and local partnership to emerge as a truly world-class company.





SAA, SINGAPORE

INTERNATIONAL



TOWNLAND, HONGKONG



WORK SYSTEM, AMERICA - ASIA - EUROPE





AWP, SINGAPORE



CERVERA & PIOZ, SPAIN



SURBANA, SINGAPORE

Chapman Taylor

U.K.



STEIN · MANI · CHOWFLA

STEIN MANI CHOWFLA

NATIONAL



BUILCON



EDIFICE



C.P. KUKREJA ASSOCIATES



ORTEGA SHAH STEINMANN & ASSOCIATES

OS2 ASSOCIATES

Kerr & Associates


SHETH COMMITTEE STATES

SALIENT

KEF

KERR & ASSOCIATES







Shristinagar - Guwahati



Sentrum Mall, Shristinagar - Asansol

AWARDS



"Integrated Township of the Year" for Shristinagar Asansol by ABP News



Sentrum Mall, Shristinagar-Asansol awarded "Estate Avenues Best Malls & Shopping Centres of the Year"



Shristinagar - Asansol awarded "Best Promising Integrated Green Township of the Year" (by Brands Academy in Association with NDTV)



Shristinagar - Guwahati awarded "Most Admired Upcoming Project of the Year" by ABP News

Cautionary Statement:

This report contains forward looking statements, which are based on certain assumptions and expectations of further events. The Company cannot guarantee that these assumptions and expectations are accurate or will be realised. The Company's actual results, performance or achievements could thus differ materially from those projected in any such forward looking statements. The Company assumes no responsibility to publicly amend, modify or revise any forward looking statements, on the basis of any subsequent development, information or events.

Director's Profile

Dipak Kumar Banerjee Independent Director Chairman

He is a Chartered Accountant by profession and has over four and half decades of experience, particularly in the field of mergers & acquisitions, corporate restructuring, corporate and financial management. He was associated with Unilever Group of Companies in India and UK for two decades and retired as Chairman, Unilever Uganda Limited. He is a member of the Governing body of Indian Institute of Cerebral Palsy. He is on the Board of reputed companies like Tata Sponge Iron Limited, The Tinplate Company of India Limited, DIC Limited, Mjunction Services Limited, etc.

Kailash Nath Bhandari Independent Director

He is a Law graduate and has vast experience in financial management and insurance sector. He has been the Chairman and Managing Director of New India Assurance Company Limited and also United India Insurance Company Limited. He is a Director in School of Insurance Studies, National Law University, Jodhpur. He is also on the Board of reputed companies like Hindalco Industries Limited, Jaiprakash Associates Limited, Saurashtra Cement Limited, Andhra Cement Limited, etc.

Sakti Prasad Ghosh Independent Director

He is Masters in Commerce, CAIIB and Diploma in Industrial Finance from Indian Institute of Bankers and Diploma in Financial Management from Jamunalal Bajaj Institute of Management. He has enormous experience in the field of finance, investment, regulatory affairs and training due to his long association with the Reserve Bank of India, spanning over three and half decades. He retired as the Executive Director of National Housing Bank. He was associated with Asian Development Bank and CITI Bank as Consultant, post his superannuation. He is also on the Board of reputed companies like Bengal Ambuja Housing Development Limited, Balrampur Chini Mills Limited, etc.

Vinod Kumar Anand Juneja Independent Director

He is a Law graduate & Ph.D and has over thirty years of vast experience in the Banking sector with special expertise in International Banking, Foreign Exchange Syndication and Marketing and has won many awards including the "Bharat Gaurav Award" and "Unique Achiever Award". He was the former Deputy Managing Director of The Bank of Rajasthan Limited and has also served as Deputy Chief Executive Officer of Chohung Bank of Korea and Sumitomo Bank. He is the Vice President of SAARC Chamber of Commerce & Industry and National Executive Committee Member of FICCI. He is also on the Board of reputed companies like Edelweiss Securities Limited, Shyam Telecom Limited, etc.

Shristi Infrastructure Development Corporation Limited

Braja Behari Mahapatra Independent Director

He is an IPS, IAS, LLB, MBA on Port Management from University of Delf, Netherlands and Diploma on Financial Management from IIM, Ahmedabad. He has vast experience in project and port management, administrative functions, arbitration and land matters. He was the Past Chairman of National Mangalore Port Trust, National Textiles Corporation & National Jute Manufacturers Corporation. He has held various positions as District Magistrate, Commissioner, Principal Secretary in Government of West Bengal and retired as Additional Chief Secretary of West Bengal. He has won various awards including the "Best Port Chairman Award" & "Uddyog Rattan Award".

Srabani Roy Choudhury Independent Director

She is a Professor in Japanese Studies in the Centre for East Asian Studies, Jawaharlal Nehru University (JNU), New Delhi and is specialized in the field of Japanese Economy and Management. She has been in advisory role in many companies implementing Japanese Management practices. She is a member of Japanese Manufacturing Companies Study Group and Melbourne Research Group and actively participates in International Conferences. She has published extensively in national and international journals. She is also a panelist and area expert for Rajya Sabha TV & Doordarshan and is a contributor to print media during India-Japan Prime Ministers Summit.

Sunil JhaManaging Director

He is a Chartered Accountant and has also attended Real Estate Management Program at Harvard Business School. He has been associated with the Company since last 14 years and has over 27 years of multidimensional experience in finance, operations and team development. Under his stewardship, the Company has won various awards for its development projects. As Managing Director of the Company, he is spearheading the diversified operations and is leading the management team.



Dear Members,

Your Directors are pleased to present the 26th Annual Report together with the Audited Financial Statements of your Company for the Financial Year ended 31st March 2016. The summarized standalone and consolidated financial performance of your Company is as under:

FINANCIAL RESULTS (₹ in Lakhs)

	Standalone		Consolidated	
Particulars	Year Ended	Year Ended	Year Ended	Year Ended
rai ticulai S	31st March	31st March	31st March	31st March
	2016	2015	2016	2015
Total Revenue	16256.24	10737.64	20406.66	15826.65
Total Expenses (Excluding Finance Cost, Depreciation	12376.20	9216.84	14483.47	10812.76
and Amortization)				
Profit Before Finance Cost, Depreciation, Tax and	3880.04	1520.80	5923.19	5013.89
Amortization (PBIDTA)				
Less: Finance Cost	3452.66	1183.53	5450.78	4554.76
Profit Before Depreciation, Tax and Amortization	427.38	337.27	472.41	459.13
(PBDTA)				
Less: Depreciation and Amortization	45.01	25.07	104.32	91.05
Profit Before Tax (PBT)	382.37	312.20	368.09	368.08
Less: Current Tax	124.00	101.00	142.36	128.81
Deferred Tax	(4.77)	(13.75)	(2.52)	(18.64)
Income Tax in respect of earlier years	_	_	0.23	1.05
Profit After Tax Before Extraordinary Items &	263.14	224.95	228.02	256.86
Minority Interest				
Less: Extraordinary Items	_	_	0.96	_
Profit After Tax Before Minority Interest	263.14	224.95	227.06	256.86
Less: Minority Interest	_	_	0.32	0.22
Net Profit	263.14	224.95	226.74	256.64
Add: Surplus brought forward from Previous Year	762.84	610.54	868.67	692.63
Addition on Amalgamation	154.02	_	_	_
Profit Available For Appropriation	1180.00	835.49	1095.41	949.27
Paid up Equity Share Capital	2220.00	2220.00	2220.00	2220.00
Reserves and Surplus	37538.31	8135.29	39953.31	39749.95
Earning Per Share	1.19	1.01	1.02	1.16

BUSINESS AND OPERATIONS REVIEW

Shristi, a leading Infrastructure Development Company in India specialises in development of infrastructure projects like roads, power plants, townships, hotels, residential and commercial complexes. Shristi commenced its operations in 1999 and has ever since focused on creating value and timely delivery to all its clients and the people of India. Since inception, Shristi has proven its ability and expertise in the execution of major construction projects using cutting-edge technology and state-of-the-art plant and equipment. Shristi has the capability to develop, build and operate projects on time, while maintaining high quality for the maximum satisfaction of all the Clients.

During the year under review, the total revenue of the Company on standalone basis has increased by 51% i.e. from ₹ 10738 lakhs to ₹ 16256 lakhs and Profit before Tax has increased by 22% i.e. from ₹ 312 lakhs to ₹ 382 lakhs. Similarly, on consolidated basis, the total revenue of the Company has increased by 29% i.e. from ₹ 15827 lakhs to ₹ 20407 lakhs though Profit before Tax remains almost the same as previous year i.e. ₹ 368 lakhs. Inspite of challenging economic environment, the Company's cautious strategy has helped the Company in sustaining its profitability. Further, segment wise, on standalone basis, the total revenue from construction business is ₹ 12336 lakhs and from infrastructure development & real estate business is ₹ 3485 lakhs.

Your Company has been engaged in the infrastructure construction business with focus on EPC for Power Plants and PMC contracts for Special Economic Zones (SEZs) and High Rise Buildings. The infrastructure development projects were being pursued primarily through its subsidiaries, associate and joint venture companies. Due to severe slowdown in the infrastructure sector in the last few years, your Company had realigned its business strategy from delivering high growth to one that focuses on efficiency of operations and generating cash flows. The Company has in the last financial year applied for consolidation of the businesses of the Company under one entity to create better synergies for the business operations of the Company, including reduction in managerial, administrative and other common costs. Accordingly, Shristi Housing Development Limited, Company's wholly owned flagship Development Company along with its two wholly owned subsidiaries, namely, Vitthal Hospitality Private Limited and Vivekananda Skyroad Limited, have amalgamated with the Company vide Hon'ble Calcutta High Court order dated 16th February 2016 (Appointed date being 1st January 2015 and Effective date being 31st March 2016).

The Financial Statements have been prepared by your Company in accordance with the accounting principles generally accepted in India, including the Accounting Standards specified under the Companies Act 2013 read with the Companies (Accounts) Rules 2014.

SUBSIDIARIES, ASSOCIATES AND JOINT VENTURE COMPANIES

The Statement in Form AOC-1 containing the salient features of the financial statements of your Company's Subsidiaries, Associates and Joint Venture Companies pursuant to first proviso to Section 129(3) of the Companies Act 2013 ('Act') read with Rule 5 of the Companies (Accounts) Rules 2014, forms part of the Annual Report. Further, in line with Section 129(3) of the Act read with the aforesaid Rules, SEBI (Listing Obligations and Disclosure Requirements) Regulations 2015 and in accordance with the Accounting Standard, Consolidated Financial Statements prepared by your Company include financial information of its Subsidiary, Associates & Joint Venture Companies.

A report on the performance and financial position of each of the Subsidiaries, Associates and Joint Venture Companies included in the Consolidated Financial Statements prepared by your Company as per Rule 8(1) of the Companies (Accounts) Rules, 2014, forms part of the annual financial statements of each of the Subsidiaries, Associates and Joint Venture Companies which have been placed on the website of your Company www.shristicorp.com and also forms part of Form AOC-1 pursuant to Rule 5 of the Companies (Accounts) Rules 2014, which forms part of this Annual Report. Members interested in obtaining a copy of the annual accounts of the Subsidiaries, Associates and Joint Venture Companies may write to the Company Secretary at your Company's Registered Office. The said report is not repeated here for the sake of brevity. The Subsidiaries of the Company function independently, with an adequately empowered Board of Directors.

During the financial year under review, World City Development Private Limited has ceased to be a subsidiary of the Company. Further, Shristi Housing Development Limited alongwith its two wholly owned subsidiaries namely, Vitthal Hospitality Private Limited and Vivekanada Skyroad Limited have amalgamated with the Company vide Hon'ble Calcutta High Court order dated 16th February 2016.

POLICY FOR DETERMINING MATERIAL SUBSIDIARIES

The Company has in place a Policy for determining 'Material' Subsidiaries as per Regulation 16 of the SEBI (Listing Obligations and Disclosure Requirements) Regulations, 2015. The said Policy is available on your Company's website www.shristicorp.com and a link to the same has been provided elsewhere in this Annual Report.

MATERIAL CHANGES AND COMMITMENTS, IF ANY AFFECTING THE FINANCIAL POSITION

There have been no material changes and commitments affecting the financial position of the Company which have occurred between the end of the Financial Year of the Company to which the financial statements relate and the date of this report.

RESERVES

During the year under review, no amount was transferred to General Reserve from the profits made by the Company.

DIVIDEND

In continued pursuit of distributing profits to shareholders, your Directors have recommended equity dividend of ₹ 0.50 per share (i.e. 5%) for the financial year 2015-16 (financial year 2014-15: ₹ 0.25). The dividend if approved by the Members at the 26th Annual General Meeting of your Company will be paid to the shareholders subject to Corporate Dividend Tax to be paid by your Company.

DEPOSIT

During the year under review, your Company has not accepted any deposit from the public within the ambit of section 73 of the Companies Act 2013 and the Companies (Acceptance of Deposits) Rules 2014.

PROMOTER GROUP SHAREHOLDING

During the year under review, there were various instances of acquisitions as well as transfer of shares amongst the Promoter / Promoters' Group of your Company resulting in increase of your Company's Promoter / Promoters' Group shareholding by 1.35 percent from 73.60 percent to 74.95 percent. The aggregate shareholding of Promoter / Promoters' Group of your Company as on 31st March 2016 is as follows:

SI.	Name of the Promoter / Promoters' Group	Shareholding		
No.	Name of the Promoter / Promoters Group	No.	%	
1.	Mr. Sujit Kanoria	100600	0.45	
2.	M/s. Adishakti Commercial Private Limited*	16538319	74.50	
	Total	16638919	74.95	

^{*}As on 31st March 2016, 3080000 shares of M/s. Adishakti Commercial Private Limited were under pledge.

TRANSFER TO INVESTOR EDUCATION AND PROTECTION FUND (IEPF)

During the year under review, your Company transferred a sum of ₹ 175,938/- (Rupees One Lakh Seventy Five Thousand Nine Hundred Thirty Eight only) to the Investor Education & Protection Fund (IEPF) of the Central Government, being the dividend amount pertaining to the FY 2007-08, which was due & payable and remained unclaimed and unpaid for a period of 7 (seven) years, as provided in Section 205A and 205C of the Companies Act, 1956 read with the Investor Education and Protection Fund (Awareness and Protection of Investors) Rules, 2001.

GLOBAL OUTLOOK

According to the World Bank, the world economy is projected to expand at 2.4 percent in 2016, roughly at the same pace as in 2015. Global growth rate is expected to pick up slowly to 3 percent by 2018. The estimates by International Monetary Fund (IMF) are little more optimistic than the World Bank projections. IMF expects global economy to grow by 3.1 percent in 2016 and by 3.4 percent in 2017.

Before the June 23, 2016 vote ('Brexit') in the United Kingdom in favor of leaving the European Union, economic data and financial market developments suggested that the global economy was evolving broadly. The outcome of the U.K. vote, which surprised global financial markets, implies the materialization of an important downside risk for the world economy. As a result,

the global outlook for 2016-17 has worsened, despite the better-than-expected performance in early 2016. This deterioration reflects the expected macroeconomic consequences of a sizable increase in uncertainty, including that on the political front. With "Brexit" still very much unfolding, both World Bank and IMF have modestly revised down the baseline global growth forecast as envisaged pre-Brexit in their respective January 2016 and April 2016 global outlook. Brexit-related revisions are concentrated in advanced European economies, with a relatively muted impact elsewhere, including in the United States and China.

The prospects of global growth remain muted as per World Bank. Emerging market and developing economies face challenges, including the fall-out of sluggish advanced economical growth, tighter financial conditions and stubbornly low commodity prices. Hence, against this backdrop of weak growth, pronounced risks and limited policy space, the policymakers of the emerging and developing economies should put a premium on enacting reforms, which, even if they seem difficult in the short run, foster stronger growth in the medium and the long run. Among these measures, efforts to invest in infrastructure and education, health and other human skills and well being, as well as initiatives to promote economic diversification and liberalize trade, will boost growth prospects and improve standards of living.

INDIAN SCENARIO

As per IMF Indian economy has been one of the bright spots amidst the global slowdown. Growth in India picked up to 7.6 percent in FY 2015-16, a 0.4 percentage point increase over FY 2014-15, driven largely by domestic demand.

The Government of India has done well in adhering to fiscal targets, initiating a number of national schemes and structural reforms, expanding the scope of direct benefit transfer scheme, re-starting stalled projects besides stepping public investment in infrastructure projects. Increased public investment in power generation, roads, railways and urban infrastructure is contributing to an improved business environment and reduced supply-side constraints.

Nonetheless, India faces notable headwinds. Rural consumption has been hard-hit by two years of poor monsoons (rainfall in 2015-16 was 14 percent below the historical average). Despite five interest rate cuts since 2015, credit growth to the corporate sector remains sluggish because of stressed asset quality in the banking sector.

India will continue to grow faster than its large emerging market peers, with growth rates of 7.6-7.7 percent from FY 2016-17 to FY 2018-19. Rural incomes and spending should improve with the return of normal monsoon, as the benefit of direct transfers through the rolling out of the mobile banking initiative are realized and improvements in agricultural productivity improve. New sectors will continue to attract FDI. In addition, the government's planned investments in infrastructure, and the streamlining of business procedures and of the tax regime, are expected to alleviate some constraints. Nonetheless, private investment will still be held back by infrastructure bottlenecks, a challenging regulatory environment, and by tight credit amidst the ongoing resolution of stressed assets in the banking sector. If implemented as planned, continued fiscal consolidation from 2016 onwards should support investor confidence in India through future bouts of turmoil in global financial markets.

INDIA'S INFRASTRUCTURE SECTOR

The infrastructure sector and economic growth have a symbiotic relationship. As described in The Economic Survey of India, 2015-16, infrastructure is a sine qua non or absolute necessity for robust economic growth in India. In direct terms, the infrastructure sector is the second largest segment after agriculture in India's economy providing employment to 40 million people and contributing to around 8% of India's GDP.

Equally, steady economic growth is essential to create a balance between risk and return in long term investments like infrastructure projects, in order to attract capital into the sector. Finally, the general economic well-being and purchasing power of the population needs to improve to afford and sustain better infrastructure.

The Government of India (GoI) has launched several reform measures to boost sectors like roads, railways, power distribution, rural and urban development. The Union Budget 2016-17 has allocated a record ₹ 2.21 lakh crore for the infrastructure sector. The roads sector alone has been allocated ₹ 97,000 crore as the government plans to award 10,000 kilometres of new road projects in 2016-17. Corrective action is being taken on several fronts sector-wise and thus is paving the way for a more mature and robust Public Private Partnership (PPP). Additionally, the Indian Government's renewed focus and thrust on the housing sector through several initiatives as well as enactment of Real Estate (Regulation & Development) Act 2016 are all sure signs of the priority the sector is being given. We believe all these positive developments will increasingly help improve sentiments in the current reticent environment.

BUSINESS OUTLOOK AND FUTURE PLANS

Infrastructure sector is the backbone of the economy and with strong government emphasis on infrastructure development, the outlook for the sector appears to be quite optimistic in 2016-17. The Government has announced a number of steps which will open up business opportunities. Notable steps regarding smart cities, housing for all, incentives for low cost housing, relaxation on Foreign Direct Investment rules, implementing reforms in generation, transmission & distribution and renewable energy, private sector participation in creation of railways infrastructure, sprucing up rural infrastructure, increasing the pace of construction of national highways etc. are all expected to give a boost to Infrastructure development in India.

All these initiatives augur well for the future of the infrastructure sector. However, the future momentum of infrastructure growth will be greatly influenced by how well Government can get into the implementation part. Your Company is actively tracking all these developments and is well poised to leverage these opportunities and continue its focus of creating value for all its stakeholders.

RISK & CONCERNS

Risks are generally classified into two categories, namely, those which are beyond the control of the Company and those which are within the control of the Company. Your Company is exposed to risks such as economic, regulatory, taxation and environmental risks and also the investment outlook towards the Indian infrastructure sector. Some of the risks that may arise in the normal course of its business and impact its ability for future developments inter-alia, include credit risk, liquidity risk, regulatory risk and market risk. Your Company's chosen business strategy of focusing on certain key products and geographical segments is also exposed to the overall economic and market conditions. The Company already has in place the procedure to inform the Board about the risk assessment and minimization procedures. Your Company has appropriate risk management systems in place for identification and assessment of risks, measures to mitigate them, and mechanisms for their proper and timely monitoring and reporting. The Board periodically reviews implementation and monitoring of the risk management plan for the Company including identification therein of elements of risks, if any, which in the opinion of the Board may threaten the existence of the Company.

INTERNAL FINANCIAL CONTROLS

The Company has in place adequate internal financial controls with reference to the financial statements. During the year, such controls were tested and no reportable material weakness was observed. Internal control systems and process level checks and balances are reviewed and updated on a continuous basis. The internal control is supplemented by an extensive program of internal audit, reviewed by the Management, documented policies, guidelines and procedures. The top management and Audit Committee of the Board review the findings evolved during checking of system and operation and take steps accordingly.

HUMAN RESOURCES

Shristi firmly believes that its employees are one of the most valuable resources. Only highly motivated employees can enable the Company to meet and exceed the expectations of various stakeholders including customers and investors. Employees are encouraged to develop their respective individual development plans and continuous learning processes help them to perform better. Your Company creates and maintains a supportive environment, to attract and cultivate the very best talent in this business. Employer Branding of Shristi is maintained and leveraged through a well-knit, winning embrace of Talent Acquisition, Talent Management & Talent Engagement that provides the competitive edge to the Company in adding agility and ability through continuous capability building mechanism that imparts sustainable human capital advantage in today's dynamic, turbulent business landscape. The details relating to employees have been mentioned elsewhere in this Report.

CORPORATE GOVERNANCE

The Company is committed to maintain the highest standards of Corporate Governance and adhere to the Corporate Governance requirements. The report on Corporate Governance as stipulated under Regulation 34 read with Schedule V of the SEBI (Listing Obligations and Disclosure Requirements) Regulations 2015 forms an integral part of this Report. The requisite certificate from the Auditors of the Company confirming compliance with the conditions of Corporate Governance is attached to the report on Corporate Governance.

DETAILS OF BOARD MEETINGS

During the Financial Year 2015-16, 5 (five) Board meetings were held and the details of such Board meetings including the Committee Meetings have been furnished in the Corporate Governance Report forming part of this Annual Report.

EXTRACT OF ANNUAL RETURN

As per the provisions of Section 92(3) of the Companies Act 2013 read with Rule 12(1) of the Companies (Management and Administration) Rules 2014, an extract of Annual Return of the Company for the financial year ended 31st March 2016 in Form MGT-9 is annexed herewith as **Annexure I** to this Report.

AUDIT COMMITTEE

The Audit Committee as on 31st March 2016 comprises of Mr. Sakti Prasad Ghosh, Mr. Dipak Kumar Banerjee, Mr. Kailash Nath Bhandari and Mr. Braja Behari Mahapatra, all being Independent Directors of the Company. Mr. Sakti Prasad Ghosh, Independent Director is the Chairman of the Audit Committee. The Company Secretary of your Company acts as the Secretary to the Audit Committee. The terms of Reference of the Audit Committee has been provided in the Corporate Governance Section forming a part of this Report.

VIGIL MECHANISM / WHISTLE BLOWER POLICY

In terms of Section 177(9) of the Companies Act 2013 read with Rule 7 of the Companies (Meetings of Board and its Powers) Rules 2014 and Regulation 22 of the SEBI (Listing Obligations And Disclosure Requirements) Regulations, your Company has formulated the Vigil Mechanism / Whistle Blower Policy to deal with instances of unethical and / or improper conduct and actioning suitable steps to investigate and correct the same. The said Policy is available on your Company's website www. shristicorp.com and a link to the said Policy has been provided elsewhere in this Annual Report.

DISCLOSURE POLICY UNDER THE SEXUAL HARASSMENT OF WOMEN AT WORKPLACE (PREVENTION, PROHIBITION AND REDRESSAL) ACT 2013

The Company has been employing women employees in various cadres within its office premises. The Company has in place a policy against Sexual Harassment in line with the requirements of the Sexual Harassment of Women at Workplace (Prevention, Prohibition and Redressal) Act 2013. Internal Complaint Committee is set up to redress any complaints received and are monitored by line supervisors. All employees are covered under the policy. There was no complaint received from any employee during the financial year 2015-16 and hence no complaint is outstanding as on 31st March 2016 for redressal.

PARTICULARS OF LOANS, GUARANTEES AND INVESTMENTS

Your Company, being an infrastructure Company, is exempted from the provisions as applicable to loans, guarantees and securities under Section 186 of the Companies Act 2013. The details of investments are provided in the notes to the Standalone Financial Statements.

PARTICULARS OF CONTRACTS AND ARRANGEMENTS WITH RELATED PARTIES

In terms of the SEBI (Listing Obligations and Disclosure Requirements) Regulations 2015, your Company has obtained prior approval of the Audit Committee for entering into any transaction with related parties. The Audit Committee also reviews all related party transactions on a quarterly basis. However, few related party transactions initiated by amalgamated wholly owned subsidiary which due to amalgamation have now devolved in the books of the Company need to additionally comply with SEBI (Listing Obligations and Disclosure Requirements) Regulations 2015. Hence, as recommended by the Audit Committee and Board of Directors of the Company, the same is being placed for approval by the shareholders at the 26th Annual General Meeting of the Company.

All other contracts / arrangements / transactions entered into by the Company during the financial year with related parties were in the ordinary course of business and on an arm's length basis. During the year, the Company had not entered into any other contract / arrangement / transaction with related parties which could be considered material in accordance with the policy of the Company on related party transactions. The Policy on related party transactions and dealing with related party transactions as approved by the Board is available on your Company's website www.shristicorp.com and a link to the said Policy has been provided elsewhere in this Annual Report. Your Directors draw attention of the members to Note 27 to the standalone financial statement which sets out related party disclosures.

PARTICULARS OF EMPLOYEES AND RELATED DISCLOSURES

Statements of disclosure of remuneration in terms of the provisions of Section 197 of the Companies Act 2013 read with Rule 5(1) of the Companies (Appointment and Remuneration of Managerial Personnel) Rules, 2014 is attached to this Report as **Annexure II**.

Details of employee remuneration as required under Rule 5(2) & 5(3) of Companies (Appointment and Remuneration of Managerial Personnel) Rules 2014 will be provided upon request by any member of the Company. In terms of Section 136(1) of the Companies Act 2013, the Report & Accounts are being sent to the Members excluding the aforesaid details. Any member interested in obtaining the copy of the same may write to the Company Secretary at the Registered Office of the Company.

PARTICULARS OF CONSERVATION OF ENERGY, TECHNOLOGY ABSORPTION AND FOREIGN EXCHANGE EARNINGS AND OUTGO

Particulars of statement under Rule 8 of Companies (Accounts) Rules 2014 for conservation of Energy, Technology absorption are not given as the Company has not undertaken any manufacturing activity. During the year under review, the total foreign exchange expenditure of your Company was ₹ 23.59 lakhs (previous year ₹ 22.97 lakhs).

STATUTORY AUDITORS, THEIR REPORT AND NOTES TO FINANCIAL STATEMENTS

M/s. S. S. Kothari & Co., Chartered Accountants, having firm registration no.302034E allotted by The Institute of Chartered Accountants of India (ICAI), were appointed as Statutory Auditors of the Company for a period of 3 years in the twenty-fourth Annual General Meeting of the Company held on 19th September 2014 (subject to the ratification by the shareholders at every year thereafter). Further the Company has obtained a certificate from the Auditors to the effect that their appointment, if ratified in the ensuing AGM, would be in accordance with the conditions prescribed under the Companies Act 2013 and the Rules made thereunder, as may be applicable. Further, the report of the Statutory Auditors alongwith notes to Schedules is enclosed to this report. The observations made in the Auditors' Report are self-explanatory and therefore do not call for any further comments.

SECRETARIAL AUDIT

In terms of Section 204 of the Companies Act 2013 and Rules made there under, the Board has appointed M/s. K. Arun & Co., Company Secretaries to conduct Secretarial Audit for the Financial Year 2015-16. The Secretarial Audit Report for the financial year ended March 31 2016 is annexed herewith marked as **Annexure III** to this Report. The Secretarial Audit Report for the financial year ended 31st March 2016, does not contain any qualification, reservation or adverse remark.

DIRECTORS AND KEY MANAGERIAL PERSONNEL

Composition of the Board

There was no change in the composition of Board of Directors and the Key Managerial Personnel of the Company during the year under review. Dr. Srabani Roy Choudhury who was appointed as an Additional Director of the Company in November 2014 was appointed as an Independent Director of the Company for a period of 5 years from the date of the Twenty fifth Annual General Meeting of the Company held on 23rd September 2015, not liable to retire by rotation.

The Company has received declarations from all the Independent Directors of the Company confirming that they meet the criteria of independence as prescribed under both the Companies Act, 2013 and SEBI (Listing Obligations and Disclosure Requirements) Regulations, 2015.

Re-appointment of Director Retiring by Rotation

In terms of Section 152 of the Companies Act 2013, Mr. Sunil Jha, Managing Director (DIN: 00085667) is liable to retire by rotation at the ensuing Annual General Meeting and being eligible offers himself for re-appointment.

Performance Evaluation

Pursuant to the provisions of the Companies Act, 2013 and Listing Regulations, the Directors have carried annual performance evaluation of Board, Independent Directors, Non-Executive Directors, Executive Directors, Committees and Chairman of the Board. The evaluation framework focused on various aspects of the Board and Committees such as review, timely information from management etc. Also, the performance of individual directors was divided into Executive, Non-Executive and Independent Directors and based on the parameters such as contribution, attendance, decision making, action oriented, external knowledge etc. Board members have evaluated Independent Directors, Non-Executive Directors, Executive Directors, Committees and Chairman of the Board. The result of evaluation was satisfactory and meets the requirements of the Company.

Shristi Infrastructure Development Corporation Limited

Nomination & Remuneration Policy

As approved by the Board of Directors of your Company, the Nomination & Remuneration Policy for Directors, Key Managerial Personnel and other employees of the Company is available on your Company's website www.shristicorp.com and a link to the said Policy has been provided elsewhere in this Annual Report.

Familiarization Programme

The details of programme for familiarization of Independent Directors with the Company, their roles, rights and responsibilities in the Company, nature of the industry in which the Company operates, business model of the Company and related matters are put up on the website of the Company at www.shristicorp.com and a link to the said Policy has been provided elsewhere in this Annual Report.

Directors' Responsibility Statement

Pursuant to the requirement clause (c) of sub-section (3) of Section 134 of the Companies Act 2013, your Directors confirm that:

(a) in the preparation of the annual accounts, the applicable accounting standards had been followed along with proper explanation relating to material departures;

(b) the directors had selected such accounting policies and applied them consistently and made judgments and estimates that are reasonable and prudent so as to give a true and fair view of the state of affairs of the Company at the end of the financial year and of the profit and loss of the Company for that period;

(c) the directors had taken proper and sufficient care for the maintenance of adequate accounting records in accordance with the provisions of the Act for safeguarding the assets of the Company and for preventing and detecting fraud and other irregularities;

(d) the directors had prepared the annual accounts on a going concern basis; and

(e) the directors have laid down internal financial controls to be followed by the Company and that such internal financial controls are adequate and were operating effectively.

(f) the directors had devised proper systems to ensure compliance with the provisions of all applicable laws and that such systems were adequate and operating effectively.

SIGNIFICANT AND MATERIAL ORDERS PASSED BY THE REGULATORS

There are no significant material orders passed by the Regulators/Courts which would impact the going concern status of the Company and its future operations.

SHRISTI WEBSITE

The website of your Company, www.shristicorp.com carries a comprehensive database of information of interest to the investors including the corporate profile and business activities of your Company and the various projects which are handled by your Company.

ACKNOWLEDGEMENT

Your Directors place on record their appreciation for employees at all levels, who have contributed towards the growth and performance of your Company. Your Directors also thank the clients, vendors, bankers, shareholders and advisers of the Company for their continued support. Your Directors also thank the Central and State Governments and other statutory authorities for their continued support.

For and on behalf of the Board of Directors

Dipak Kumar Banerjee

Chairman

Place: Kolkata Date: 13th August 2016

Annexure-I

Form No. MGT-9

EXTRACT OF ANNUAL RETURN

as on the financial year ended on 31st March, 2016

οf

Shristi Infrastructure Development Corporation Limited

[Pursuant to Section 92(1) of the Companies Act, 2013 and rule 12(1) of the Companies (Management and Administration) Rules, 2014]

I. REGISTRATION AND OTHER DETAILS:

i) CIN : L65922WB1990PLC049541

ii) Registration Date : 03.08.1990

iii) Name of the Company : Shristi Infrastructure Development Corporation Limited

iv) Category / Sub-Category of the Company : Public Company Limited by shares

v) Address of the Registered Office and contact details: Plot No. X-1, 2 & 3, Block-EP, Sector-V, Salt Lake City,

Kolkata -700091

Telephone: 033 40202020; Fax: 033 40202099 Email: investor.relations@shristicorp.com

Website: www.shristicorp.com

vi) Whether Listed company : Yes

vii) Name, Address and contact details of Registrar

and Share Transfer Agents

As on 31st March 2016 and till 31st May 2016

MCS Share Transfer Agent Limited

12/1/5, Manoharpukur Road, Ground Floor, Kolkata-700026

Email: mcssta@rediffmail.com

With effect from 1st June 2016

Karvy Computershare Private Limited

Karvy Selenium Tower-B, Plot 31-32, Gachibowli Financial District, Nanakramgura, Hyderabad- 500 032

Email: einward.ris@karvy.com

II. PRINCIPAL BUSINESS ACTIVITIES OF THE COMPANY

All the business activities contributing 10 % or more of the total turnover of the company shall be stated:-

SI. No.	Name and Description of main products /services	NIC Code of the Product/ service	% to total turnover of the Company
1	Infrastructure Construction & Allied Services	410, 422 & 429	78
2	Infrastructure Development & Real Estate activities	681	22

III. PARTICULARS OF HOLDING, SUBSIDIARY AND ASSOCIATE COMPANIES

SI. No.	Name and Address of the Company	CIN/GLN	Holding/ Subsidiary/ Associate		Applicable Section
1	Adishakti Commercial Private Limited 3, Middle Road, Hastings, Kolkata-700022	U67190WB2014PTC199721	Holding	74.50	2(46)

SI. No.	Name and Address of the Company	CIN/GLN	Holding/ Subsidiary/ Associate	% of shares held	Applicable Section
2	Shristi Urban Infrastructure Development Ltd (SUIDL) D-2, 5th Floor, Southern Park, Saket Place, Saket, New Delhi-110017	U45203DL2005PLC137777	Subsidiary	59.99	2(87)
3	Shristi Udaipur Hotels & Resorts Private Limited (60.01% held by SUIDL), Plot No. X-1,2 & 3, Block-EP, Sector-V, Salt Lake City, Kolkata-700091	U55101WB2007PTC112974	Subsidiary	39.39	2(87)
4	Kanchan Janga Integrated Infrastructure Development Private Limited Plot No. X-1,2 & 3, Block-EP, Sector-V, Salt Lake City, Kolkata-700091	U51101WB2009PTC132625	Subsidiary	73.94	2(87)
5	Finetune Engineering Services Private Limited Plot No. X-1,2 & 3, Block-EP, Sector-V, Salt Lake City, Kolkata-700091	U74900WB2009PTC134793	Subsidiary	100	2(87)
6	Vipani Hotels & Resorts Private Limited D-2, 5th Floor, Southern Park, Saket Place, Saket, New Delhi-110017	U55101DL2007PTC166953	Subsidiary	100	2(87)
7	Border Transport Infrastructure Development Ltd. Plot No. X-1,2 & 3, Block-EP, Sector-V, Salt Lake City, Kolkata-700091	U45203WB2008PLC122497	Subsidiary	100	2(87)
8	East Kolkata Infrastructure Development (P) Ltd. Plot No. X-1,2 & 3, Block-EP, Sector-V, Salt Lake City, Kolkata-700091	U70109WB2008PTC127008	Subsidiary	100	2(87)
9	Medi-Net Services Private Limited Plot No. X-1,2 & 3, Block-EP, Sector-V, Salt Lake City, Kolkata-700091	U72200WB2007PTC117940	Subsidiary	75	2(87)
10	Shristi Hotel Private Limited Plot No. X-1,2 & 3, Block-EP, Sector-V, Salt Lake City, Kolkata-700091	U55101WB2004PTC098787	Associate	50	2(6)
11	TSCCF Shristi Infrastructure Development Limited Registrar of Co-operative Societies, Govt. of Tripura, North Gate, Palace Compound, Agartala, Tripura-799001	U45203TR2005PLC008015	Associate	49.05	2(6)
12	Bengal Shristi Infrastructure Development Limited Administration Block No.1, City Centre, Durgapur, Burdwan-713216	U45201WB2001PLC092865	Associate	49.78	2(6)
13	Suasth Health Care (India) Private Limited Plot No. X-1,2 & 3, Block-EP, Sector-V, Salt Lake City, Kolkata-700091	U85100WB2008PTC130971	Associate	49.3	2(6)
14	Suasth Liver Centre Private Limited Office No-1007, 10th Floor, Landmark, Building, Sector-7, Plot No-26A, Kharghar, Navi Mumbai-410210	U93030MH2012PTC238224	Associate	49.3	2(6)
15	Asian Healthcare Services Limited Konkan Unnati Mitra Mandal, Bombay Mutual Annexe Bldg, 3rd Floor, Cawasji Patel Street, Mumbai-400001	U85110MH2004PLC146291	Associate	49.89	2(6)

IV. SHAREHOLDING PATTERN (Equity Share Capital Breakup as percentage of Total Equity)

(i) Category-wise Share Holding

	No. of SI		at the begi year	nning of	No. of Shares held at the end of the year				% Change
Category of Shareholders	Demat	Physical	Total	% of Total Shares	Demat	Physical	Total	% of Total Shares	during the year
A. Promoters									
1. Indian									
(a) Individual/HUF	100600	_	100600	0.45	100600	_	100600	0.45	_
(b) Central Govt	_	_	_	_	_	_	_	_	_
(c) State Govt (s)	_	_	_	-	-	-	_	_	_
(d) Bodies Corp.	16238943	_	16238943	73.15	16538319	_	16538319	74.50	1.35
(e) Banks / FI	_	_	_	_	_	_	_	_	_
(f) Any Other	_	_	_	_	_	_	_	_	_
Sub-total(A)(1)	16339543	_	16339543	73.60	16638919	_	16638919	74.95	1.35
2. Foreign									
(a) NRIs-Individuals	-	_	_	_	_	_	_	_	_
(b) Other–Individual	-	_	_	_	_	_	_	_	_
(c) Bodies Corp.	_	_	_	_	_	_	_	_	_
(d) Banks / FI	_	_	_	_	_	_	_	_	_
(e) Any Other	_	_	_	_	_	_	_	_	_
Sub-total (A)(2)	-	_	_	_	_	_	_	-	_
Total shareholding of Promoter (A) = A)(1) + (A)(2)	16339543	-	16339543	73.60	16638919	_	16638919	74.95	1.35
B. Public Shareholding									
1. Institutions									
(a) Mutual Funds	_	680	680	0.003	_	680	680	0.003	_
(b) Banks / FI	20	_	20	0.0001	20	_	20	0.0001	_
(c) Central Govt	_	_	_	_	_	_	_	_	_
(d) State Govt(s)	_	_	_	_	_	_	_	_	-
(e) Venture Capital Funds	_	_	_	_	_	_	_	_	_
(f) Insurance Companies	_	_	_	_	_	_	_	_	_
(g) FIIs	_	_	_	_	_	_	_	_	_
(h) Foreign Venture Capital Funds	_	_	_	_	-	_	_	_	_
(i) Others (specify)	_	_	_	_	_	_	_	_	_
Sub-total (B)(1):-	20	680	700	0.003	20	680	700	0.003	_
2. Non-Institutions									
(a) Bodies Corp.	443726	4060	447786	2.02	4957465	4060	4961525	22.35	20.33
(i) Indian	_	_	_	-	-	_	_	_	_
(ii) Overseas	_	_	_	_	_	_	_	_	_

0 1 1 1 1 1	No. of SI		at the begi year	nning of	No. of Sha	ares held a	t the end o	f the year	
Category of Shareholders	Demat	Physical	Total	% of Total Shares	Demat	Physical	Total	% of Total Shares	during the year
(b) Individuals									
Individual shareholders (i) holding nominal share capital upto ₹1 lakh	306195	206352	512547	2.31	286901	202492	489393	2.20	(0.10)
Individual shareholders (ii) holding nominal share capital in excess of ₹ 1 lakh	77912	_	77912	0.35	77912	0	77912	0.35	-
(c) Others (specify)									
(i) Trust & Foundations	4800000	_	4800000	21.62	_	_	_	_	(21.62)
(ii) Cooperative Societies	_	-	_	_	-	_	_	_	-
(iii) Educational Institutions	_	-	_	_	-	_	_	_	_
(iv) Non Resident Individuals	21512	_	21512	0.10	31551	_	31551	0.14	0.05
(v) Foreign Companies	_	_	_	_	_	_	_	_	_
(vi) OCB	_	ı	_	_	_	_	_	_	_
Sub-total (B)(2):-	5649345	210412	5859757	26.40	5353829	206552	5560381	25.05	(1.35)
Total Public Shareholding(B) =(B) (1) + (B)(2)	5649365	211092	5860457	26.40	5353849	207232	5561081	25.05	(1.35)
C. Shares held by Custodian for GDRs & ADRs	_	_	_	_	_	_	-	_	_
Grand Total (A+B+C)	21988908	211092	22200000	100.00	21992768	207232	22200000	100.00	_

(ii) Shareholding of Promoters

		Sharehold	ing at the be the year	ginning of	Shareholdir			
SI. No.	Shareholder's Name	No. of Shares	% of total Shares of the company	% of Shares Pledged/ encumbered to total shares	No. of Shares	% of total Shares of the company	% of Shares Pledged/ encumbered to total shares	% Change during the year
1	Adishakti Commercial Private Limited	13148943	59.23	_	16538319	74.50	13.87	15.27
2	Adishakti Retail Private Limited	3080000	13.87	13.87	_	_	_	(13.87)
3	Sujit Kanoria	100600	0.45	_	100600	0.45	_	_
4	Business Economics Publication Private Limited	5000	0.02	_	_	_	_	(0.02)
5	Vikarta Enterprises Private Limited (Formerly Aksara Enterprises Private Limited)	5000	0.02	_	_	_	_	(0.02)

(iii) Change in Promoters' Shareholding

CI			Shareholding at the bear	eginning of	Cumulative Share- holding during the year		
SI. No.	Shareholder's Name	Date	No. of shares	% of total of shares of company	No. of shares	% of total of shares of company	
1	Adishakti Retail Private Limited						
	At the beginning of the year	01.04.2015	3080000	13.87	1	_	
	Date wise Increase/Decrease in Promoters' Shareholding during the year specifying the reasons for increase/decrease	09.06.2015	209188 (Off Market Purchase)	0.94	3289188	14.82	
		18.11.2015	90188 (Market Purchase)	0.41	3379376	15.22	
		03.12.2015	(3379376) (Inter-se Transfer)	(15.22)	_	_	
	At the end of the year	31.03.2016	-	-	-	_	
2	Adishakti Commercial Private Limited						
	At the beginning of the year	01.04.2015	13148943	59.23	_	_	
	Date wise Increase/Decrease in Promoters' Shareholding during the year specifying the reasons for increase/decrease	24.11.2015	10000 (On market)	0.05	13158943	59.27	
		03.12.2015	3379376 (Inter-se Transfer)	15.22	16538319	74.50	
	At the end of the year	31.03.2016	16538319	74.50	_	_	
3	Business Economic Publications Private Limited						
	At the beginning of the year	01.04.2015	5000	0.02	_	_	
	Date wise Increase/Decrease in Promoters' Shareholding during the year specifying the reasons for increase/decrease	24.11.2015	(5,000) (On market)	(0.02)	_	-	
	At the end of the year	31.03.2016	-	_	_	_	
4	Vikarta Enterprise Private Limited						
	At the beginning of the year	01.04.2015	5000	0.02	ı	_	
	Date wise Increase/Decrease in Promoters' Shareholding during the year specifying the reasons for increase/decrease	24.11.2015	(5,000) (On market)	(0.02)	-	-	
	At the end of the year	31.03.2016	_	_	_	_	

(iv) Shareholding Pattern of top ten Shareholders (other than Directors, Promoters):

SI.	For Each of the Top 10		g at the begin- d of the year		Change			shareholding the year
No.		No. of shares	% of total of shares of Company	Date	in Share holding	Reason	No. of shares	% of total shares of Company
1	Kancham Enterprises Private	_	_	01.04.2015	-	_	-	-
	Limited	_	_	20.11.2015	2731800	Buy	2731800	12.31
		2731800	12.31	31.03.2016	-	_	-	-
2	Venkateshwar Vyawsay	_	_	01.04.2015	-	_	-	-
	Private Limited	_	_	20.11.2015	2731800	Buy	1978200	8.91
		1978200	8.91	31.03.2016	1	-	_	_
3	Rochak Distributors Private	93123	0.42	01.04.2015	ı	ı	_	_
	Limited			17.04.2015	1143	Buy	94266	0.42
				24.04.2015	186	Buy	94452	0.43
				01.05.2015	200	Buy	94652	0.43
				08.05.2015	1219	Buy	95871	0.43
				15.05.2015	1180	Buy	97051	0.44
				22.05.2015	1815	Buy	98866	0.45
				29.05.2015	535	Buy	99401	0.45
				05.06.2015	430	Buy	99831	0.45
				12.06.2015	620	Buy	100451	0.45
				19.06.2015	564	Buy	101015	0.46
				26.06.2015	395	Buy	101410	0.46
				03.07.2015	1042	Buy	102452	0.46
				10.07.2015	1013	Buy	103465	0.47
				17.07.2015	296	Buy	103761	0.47
				24.07.2015	915	Buy	104676	0.47
				07.08.2015	560	Buy	105236	0.47
				14.08.2015	754	Buy	105990	0.48
				28.08.2015	431	Buy	106421	0.48
				04.09.2015	1212	Buy	107633	0.48
				11.09.2015	340	Buy	107973	0.49
				18.09.2015	307	Buy	108280	0.49
				25.09.2015	469	Buy	108749	0.49
				30.09.2015	355	Buy	109104	0.49
				09.10.2015	295	Buy	109399	0.49
				16.10.2015	522	Buy	109921	0.50
				23.10.2015	64	Buy	109985	0.50
				30.10.2015	90	Buy	110075	0.50
				06.11.2015	476	Buy	110551	0.50
				20.11.2015	135	Buy	110686	0.50
				27.11.2015	198	Buy	110884	0.50

SI.	For Each of the Top 10		at the begin- d of the year		Change			shareholding the year	
No.	shareholders	No. of shares	% of total of shares of Company	Date	in Share holding	Reason	No. of shares	% of total shares of Company	
				04.12.2015	100	Buy	110984	0.50	
				11.12.2015	276	Buy	111260	0.50	
				18.12.2015	248	Buy	111508	0.50	
				25.12.2015	160	Buy	111668	0.50	
				08.01.2016	323	Buy	111991	0.50	
				15.01.2016	169	Buy	112160	0.51	
				22.01.2016	151	Buy	112311	0.51	
				29.01.2016	196	Buy	112507	0.51	
				05.02.2016	191	Buy	112698	0.51	
				12.02.2016	45	Buy	112743	0.51	
				19.02.2016	296	Buy	113039	0.51	
				29.02.2016	60	Buy	113099	0.51	
		113099	0.51	31.03.2016	_	_	_	_	
4	Vistar Financiers Private	166247	0.75	01.04.2015	-	_	_	-	
	Limited			12.06.2015	166247	Sell	_	-	
				06.11.2015	41000	Buy	41000	0.18	
		41000	0.18	31.03.2016	-	-	_	-	
5	Jyoti Poddar	30465	0.14	01.04.2015	-	-	-	-	
					No ch	ange during th	ne year	e year	
		30465	0.14	31.03.2016	-	_	_	_	
6	Jyoti Poddar	30000	0.14	01.04.2015	-	_	_	-	
					No ch	ange during th	ne year		
		30000	0.14	31.03.2016	-	_	_	_	
7	Chandana Poddar	17447	0.08	01.04.2015	-	-	_	-	
					No ch	ange during th	ne year		
		17447	0.08	31.03.2016	-	_	_	_	
8	Nirmal Hiroo Bharwani	15000	0.07	01.04.2015	_	-	-	_	
				12.02.2016	5000	Buy	20000	0.09	
				19.02.2016	5000	Buy	25000	0.11	
		25000	0.11	31.03.2016					
9	Consistent Vyapaar Private	16504	0.07	01.04.2015	-	_	_	_	
	Limited				No ch	ange during th	ne year		
		16504	0.07	31.03.2016	-	_	_	-	
10	Pushapdham Business Private	10000	0.05	01.04.2015	-	_	-	-	
	Limited			,	No ch	ange during th	ne year		
		10000	0.05	31.03.2016	-	_	_	_	

(v) Shareholding of Directors and Key Managerial Personnel:

SI.	For Fook of the Directors and MAD	Sharehold	ing at the beginning	Cumulative Shareholding during the year			
No.	For Each of the Directors and KMP	No. of shares	% of total of shares of Company	No. of shares	% of total of shares of Company		
Dire	ctors':						
1	Mr. Dipak Kumar Banerjee						
	At the beginning of the year	0	0		N.A.		
	Date wise Increase /Decrease in Share holding during the year specifying the reasons for increase / decrease (e.g. allotment / transfer / bonus/ sweat equity etc):		N.	Α.			
	At the end of the year	0	0		N.A.		
2	Mr. Kailash Nath Bhandari						
	At the beginning of the year	0	0		N.A.		
	Date wise Increase /Decrease in Share holding during the year specifying the reasons for increase / decrease (e.g. allotment / transfer / bonus/ sweat equity etc):						
	At the end of the year	0	0	N.A.			
3	Mr. Sakti Prasad Ghosh						
	At the beginning of the year	0	0		N.A.		
	Date wise Increase / Decrease in Share holding during the year specifying the reasons for increase / decrease (e.g. allotment / transfer / bonus/ sweat equity etc):						
	At the end of the year	0	0		N.A.		
4	Mr. Vinod Kumar Anand Juneja						
	At the beginning of the year	0	0		N.A.		
	Date wise Increase /Decrease in Share holding during the year specifying the reasons for increase / decrease (e.g. allotment / transfer / bonus/ sweat equity etc):		N.	A.			
	At the end of the year	0	0		N.A.		
5	Mr. Braja Behari Mahapatra						
	At the beginning of the year	0	0		N.A.		
	Date wise Increase /Decrease in Share holding during the year specifying the reasons for increase / decrease (e.g. allotment / transfer / bonus/ sweat equity etc):		N.	A.			
	At the end of the year	0	0		N.A.		
6	Dr. Srabani Roy Choudhury						
	At the beginning of the year	0	0		N.A.		
	Date wise Increase /Decrease in Share holding during the year specifying the reasons for increase / decrease (e.g. allotment / transfer / bonus/ sweat equity etc):						
	At the end of the year	0	0		N.A.		

SI.	For Each of the Directors and KMP	Sharehold	ing at the beginning	Cumulative Shareholding during the year		
No.	FOI EACH OF THE DIRECTORS AND KIMP	No. of shares	% of total of shares of Company	No. of shares	% of total of shares of Company	
Key	Managerial Personnel:					
7	Mr. Sunil Jha					
	At the beginning of the year	0	0		N.A.	
	Date wise Increase /Decrease in Share holding during the year specifying the reasons for increase / decrease (e.g. allotment / transfer / bonus/ sweat equity etc):					
	At the end of the year	0	0		N.A.	
8	Mr. Badri Kumar Tulsyan					
	At the beginning of the year	0	0		N.A.	
	Date wise Increase /Decrease in Share holding during the year specifying the reasons for increase / decrease (e.g. allotment / transfer / bonus/ sweat equity etc):					
	At the end of the year	0	0		N.A.	
9	Mr. Manoj Agarwal					
	At the beginning of the year	100	0.0005		N.A.	
	Date wise Increase /Decrease in Share holding during the year specifying the reasons for increase / decrease (e.g. allotment / transfer / bonus/ sweat equity etc):					
	At the end of the year	100	0.0005		N.A.	

V. INDEBTEDNESS

Indebtedness of the Company including interest outstanding/accrued but not due for payment

Particulars	Secured Loans excluding deposits (₹)	Unsecured Loans (₹)	Deposits (₹)	Total Indebtedness (₹)
Indebtedness at the beginning of the financial year				
i) Principal Amount	49,59,66,530	34,00,00,000	-	83,59,66,530
ii) Interest due but not paid	-	-	_	_
iii) Interest accrued but not due	-		_	_
Total (i+ii+iii)	49,59,66,530	34,00,00,000	_	83,59,66,530
Change in Indebtedness during the financial year				
Addition	6,39,04,78,314	3,29,20,00,000	_	9,68,24,78,314
• Reduction	6,46,13,15,074	2,72,50,00,000	_	9,18,63,15,074
Net Change	(7,08,36,759)	56,70,00,000	-	49,61,63,241
Indebtedness at the end of the financial year				
i) Principal Amount	42,51,29,771	90,70,00,000	-	1,33,21,29,771
ii) Interest due but not paid	-	_	-	_
iii) Interest accrued but not due	_	-	_	_
Total (i+ii+iii)	42,51,29,771	90,70,00,000	-	1,33,21,29,771

(All Figures in ₹)

VI. REMUNERATION OF DIRECTORS AND KEY MANAGERIAL PERSONNEL

A. Remuneration to Managing Director:

Sl. No.	Particulars of Remuneration	Mr. Sunil Jha (Managing Director)	Total Amount
1	Gross salary		
	(a) Salary as per provisions contained in section 17(1) of the Income-tax Act, 1961	80,00,000	80,00,000
	(b) Value of perquisites u/s 17(2) Income-tax Act, 1961		
	(c) Profits in lieu of salary under section 17(3) of Income Tax Act, 1961		
2	Stock Option	-	_
3	Sweat Equity	-	_
4	Commission	-	_
	- as % of profit	_	_
	- others, specify	-	_
5	Others, please specify	_	_
	Total (A)	80,00,000	80,00,000
	Ceiling as per the Act*		84,00,000

^{*} In view of inadequcy of profits, the remuneration is paid to the managerial person as per the limit prescribed under part II of Section II of Schedule V of the Companies Act 2013

B. Remuneration to other directors:

	Name of Director						
Particulars of Remuneration	Mr. Dipak	Mr. Kailash	Mr. Sakti	Mr. Vinod	Mr. Braja	Dr. Srabani	Total
	Kumar	Nath	Prasad	Kumar	Behari	Roy	Amount
	Banerjee	Bhandari	Ghosh	Anand Juneja	Mahapatra	Choudhury	
1. Independent Directors							
• Fee for attending board /committee meetings	5,25,000	5,50,000	6,87,000	3,00,000	5,50,000	2,50,000	28,62,000
• Commission	_	_	_	_	_	_	-
Others, please specify	_	_	_	_	_	_	_
Total (1)	5,25,000	5,50,000	6,87,000	3,00,000	5,50,000	2,50,000	28,62,000
2. Other Non-Executive Directors							
• Fee for attending board /committee meetings	_	_	-	_	-	_	-
• Commission	_	-	_	_	-	_	_
Others, please specify	-	_	-	-	_	_	_
Total (2)	_	-	-	-	-	_	_
Total (B)=(1+2)	5,25,000	5,50,000	6,87,000	3,00,000	5,50,000	2,50,000	28,62,000
Total Managerial Remuneration (A+B)							1,08,62,000
Overall Ceiling as per the Act	Non Executive Directors are not being paid any remuneration except sitting fees.				ing fees.		

(All Figures in ₹)

C. Remuneration to Key Managerial Personnel Other than MD/ Manager/WTD

SI.		Key Ma	nagerial Personnel	
No.	Particulars of Remuneration	Mr. Badri Kumar Tulsyan	Mr. Manoj Agarwal	Total
NO.		(Chief Financial Officer)	(Company Secretary)	Amount
1	Gross Salary			
	a) Salary as per provisions contained in section 17(1) of the	40,65,396	19,51,032	60,16,428
	Income-tax Act, 1961			
	(b) Value of perquisites u/s 17(2) Income-tax Act, 1961			
	(c) Profits in lieu of salary under section 17(3) of Income Tax			
	Act, 1961			
2	Stock Option	_	_	_
3	Sweat Equity	_	_	
4	Commission	_	-	_
	– as % of profit	_	-	_
	- others, specify	_	-	_
5	Others, please specify	_	_	_
	Total	40,65,396	19,51,032	60,16,428

VII. PENALTIES / PUNISHMENT/ COMPOUNDING OF OFFENCES:

There were no penalties / punishment / compounding of offences for breach of any section of Companies Act against the Company or its Directors or other officers in default, if any, during the year.

Annexure-II

Statement pursuant to Section 197(12) of the Companies Act, 2013 read with Rule 5(1) of the Companies (Appointment and Remuneration of Managerial Personnel) Rules, 2014

(i) Ratio of remuneration of each director to the median remuneration of the employees and percentage increase in remuneration:

SI. No	Name of Director/ KMP	Designation	Ratio of remuneration to median remuneration (Note)	% increase in remuneration Y-O-Y
1	Mr. Dipak Kumar Banerjee	Chairman, Independent	_	_
		Director		
2	Mr. Kailash Nath Bhandari	Independent Director	_	_
3	Mr. Sakti Prasad Ghosh	Independent Director	_	_
4	Mr. Vinod Kumar Anand Juneja	Independent Director	_	_
5	Mr. Braja Behari Mahapatra	Independent Director	_	_
6	Dr. Srabani Roy Choudhury	Independent Director	_	_
7	Mr. Sunil Jha	Managing Director	29:1	33.11
8	Mr. Badri Kumar Tulsyan	Chief Financial Officer	12:1	31.90
9	Mr. Manoj Agarwal	Company Secretary	6:1	19.10

Notes: The median remuneration of employees during the Financial Year was ₹ 3,32,526 (Rupees Three Lakh Thirty Two Thousand Five Hundred Twenty Six only)

- (ii) The percentage increase in the median remuneration of employees in the Financial Year 2015-16 was 28.48%.
- (iii) The number of permanent employees on the rolls of the Company as on March 31, 2016 was 56.
- (iv) Average percentile increase already made in the salaries of employees other than the managerial personnel in the last financial year and its comparison with the percentile increase in the managerial remuneration and justification thereof and point out if there are any exceptional circumstances for increase in the managerial remuneration:
 - Average percentile increase in salaries of employees other than the managerial personnel during the FY 2015-16 was 12.96%. Whereas, average increase in remuneration of managerial personnel was 28.01%. Percentage increase in remuneration of managerial personnel is based on responsibilities and contribution made in the business of the Company.
- (v) The remuneration is as per the Nomination and Remuneration Policy formulated by the Nomination and Remuneration Committee and approved by the Board of Directors of the Company.

Annexure-III

SECRETARIAL AUDIT REPORT

FOR THE FINANCIAL YEAR ENDED 31ST DAY OF MARCH 2016

[Pursuant to section 204(1) of the Companies Act, 2013 and rule No.9 of the Companies (Appointment and Remuneration of Managerial Personnel) Amendment Rules, 2015]

To,

The Members,

Shristi Infrastructure Development Corporation Limited

CIN: L65922WB1990PLC049541

We have conducted the Secretarial Audit of the compliance of applicable statutory provisions and the adherence to good corporate practices by Shristi Infrastructure Development Corporation Limited (hereinafter called "the Company"). The Audit was conducted in a manner that provided us a reasonable basis for evaluating the corporate conducts/statutory compliances and expressing our opinion thereon.

Based on our verification of books, papers, minute books, forms and returns filed and other records maintained by the Company and also the information provided by the Company, its officers, and authorized representatives during the conduct of Secretarial Audit, we hereby report that in our opinion the Company has, during the audit period covering the financial year ended 31st March, 2016 complied with the statutory provisions listed hereunder and also that the Company has proper Board-processes and compliance-mechanism in place to the extent, in the manner and subject to the reporting made hereinafter:

We have examined the books, papers, minute books, forms and returns filed and other records maintained by the Company for the financial year ended 31st March, 2016 according to the provisions of:

- I. The Companies Act, 2013 ('the Act') and the rules made thereunder;
- II. The Securities Contracts (Regulation) Act, 1956 and the rules made thereunder;
- III. The Depositories Act, 1996 and the Regulations and Bye-laws framed thereunder;
- IV. The following Regulations (as amended from time to time) and Guidelines prescribed under the Securities and Exchange Board of India Act, 1992:-
 - (a) The Securities and Exchange Board of India(Substantial Acquisition of Shares and Takeovers) Regulations, 2011;
 - (b) The Securities and Exchange Board of India (Issue of Capital and Disclosure Requirements) Regulations, 2009;
 - (c) The Securities and Exchange Board of India (Prohibition of Insider Trading) Regulations, 1992 and Securities and Exchange Board of India (Prohibition of Insider Trading) Regulations, 2015;
 - (d) The Securities and Exchange Board of India (Registrars to an Issue and Share Transfer Agents) Regulations, 1993;
- V. We further report that, having regard to the compliance system prevailingin the Company and on examination of the relevant documents and records in pursuance thereof, on test-check basis, the Company has complied with the following laws applicable specifically to the Company:
 - (a) Transfer of Property Act, 1882;
 - (b) Registration Act, 1908;
 - (c) Indian Stamp Act, 1899;
 - (d) Town & Country Planning Act and Development Control Regulations & Building Bye-laws as applicable at various locations

Shristi Infrastructure Development Corporation Limited

We have also examined the compliance by the company of the following statutory provisions/standards/regulations:

- a. The Listing Agreements entered into by the Company, with BSE Limited & The Calcutta Stock Exchange Limited (as applicable till 30th of November, 2015);
- b. The Securities & Exchange Board of India (Listing Obligations and Disclosure Requirements) Regulations, 2015 (applicable w.e.f. 01.12.2015).
- c. The Secretarial Standards (SS 1 and SS 2) issued by the Institute of Company Secretaries of India.

We further report that:

The Board of Directors of the Company is duly constituted with proper balance of Executive Directors, Non-Executive Directors, Independent Directors and a Woman Director. The changes in the composition of the Board of Directors that took place during the period under review were carried out in compliance with the provisions of the Act and Listing Agreements and/or SEBI (LODR) Regulations, 2015.

Adequate Notice is given to all Directors to schedule the Board Meetings. Agenda and detailed Notes on Agenda were sent at least seven days in advance, and a system exists for seeking and obtaining further information and clarifications on the agenda items before the meeting and for meaningful participation at the meeting.

We further report that there are adequate systems and processes in the Company commensurate with the size and operations of the Company to monitor and ensure compliance with applicable laws, rules, regulations and guidelines as also represented by the management.

We further report that during the audit period, the Amalgamation of Shristi Housing Development Limited (wholly owned subsidiary) along with its two wholly owned subsidiaries namely Vitthal Hospitality Private Limited and Vivekananda Skyroad Limited, with the Company has been approved by the Hon'ble Calcutta High Court order dated 16th February 2016 and the same has been filed with Registrar of the Companies, Kolkata on 31st March 2016 thereby making the amalgamation effective from 31st March 2016.

For K. Arun & Co
Company Secretaries

Arun Kr. Khandelia Partner C.P. No.: 2270

Place: Kolkata Date: 27.05.2016



Corporate Governance Report

GOVERNANCE PHILOSOPHY

Corporate Governance encompasses compliance with laws and regulations and adoption of good practices for effectively controlling the organization and maintaining transparency in business operations so as to create value for all its stakeholders.

Shristi is committed to best governance practices and endeavours to implement the Code of Corporate Governance in its true spirit. The Company believes that good governance brings about sustained corporate growth and long-term benefits for all its stakeholders and therefore, over the years, has been continuously improving its governance systems and processes. The Company is led by a distinguished Board, which provides strong oversight and strategic counsel. The philosophy of the Company in relation to corporate governance is to ensure transparency in all its operations, make disclosures and enhance stakeholder's value without compromising in any way on compliance with the laws and regulations.

Shristi is in compliance with the Corporate Governance guidelines as stipulated under erstwhile Clause 49 of the Listing Agreement with the Stock Exchanges and the SEBI (Listing Obligations and Disclosure Requirements) Regulations, 2015 (herein after referred to as 'SEBI Listing Regulations') effective from 1st December 2015. In accordance with erstwhile Clause 49 of the Listing Agreement with the Stock Exchanges and SEBI Listing Regulations, the details of compliances by the Company for the year ended 31st March 2016 are as under:

BOARD OF DIRECTORS

The Board of Directors ("Board"), an apex body formed by the shareholders, serve and protect the overall interests of shareholders; provide and evaluate the strategic directions of the Company; formulate and review management policies and ensures their effectiveness.

Composition of Board as on 31st March 2016:

The Board has an optimum combination of executive, non executive and independent directors, who are eminent professionals with rich experience in business, finance, law and administration. The Board has a total strength of 7 Directors as on 31st March 2016 of whom one is an Executive Director who is designated as Managing Director and the remaining six (including the Chairman and Woman Director) are Non-Executive Independent Directors. The Independent Directors bring an external and wider perspective in Board deliberation and decisions. The size and composition of the Board is in conformity with the provisions of Regulation 17 of SEBI Listing Regulations.

None of the Directors on the Board serves as an Independent Director of more than 7(seven) listed companies across all companies in which he/she is a director. Further, in compliance with Regulation 26 of SEBI Listing Regulations none of the Directors on the Board is a member of more than 10 committees and Chairman of more than 5(five) committees across all the companies in which he/she is a Director. Further, in compliance with Section 165 of the Companies Act 2013, none of the Directors on the Board hold directorship in more than 20 (Twenty) companies at the same time with the directorship in public companies not exceeding 10 (Ten). All the Directors have made necessary disclosures regarding committee positions occupied by them in other Companies. As per the declarations received by the Company, none of the Directors are disqualified under Section 164(2) of Companies Act 2013 read with the Companies (Appointment and Qualification of Directors) Rules, 2014. No Director of the Company is related to any other Director on the Board of the Company.

The details of the Board of Directors as on 31st March 2016 are as under:

SI. No.	Directors	DIN	Category
1.	Mr. Dipak Kumar Banerjee (Chairman)	00028123	Non – Executive & Independent
2.	Mr. Sunil Jha (Managing Director)	00085667	Executive
3.	Mr. Kailash Nath Bhandari	00191219	Non – Executive & Independent
4.	Mr. Sakti Prasad Ghosh	00183802	Non – Executive & Independent
5.	Mr. Vinod Kumar Anand Juneja	00044311	Non – Executive & Independent
6.	Mr. Braja Behari Mahapatra	05235090	Non – Executive & Independent
7.	Dr. Srabani Roy Choudhury	07006221	Non – Executive & Independent

Shareholding of Directors and Key Managerial Personnel (KMPs)

Mr. Manoj Agarwal, Company Secretary of the Company holds 100 equity shares in the Company as on 31st March 2016. None of the other Directors and KMPs hold any equity share in the Company.

Meeting of Independent Directors

The Independent Directors (IDs) met on 10th February 2016 without the presence of Managing Director and the Management Team. The meeting was attended by all IDs which enabled them to discuss various matters of Company's affairs and conduct a performance evaluation of the Board as well as individual Directors and thereafter put forth their combined views to the Board.

Board Agenda

The meetings of the Board are governed by a structured agenda. The agenda papers alongwith explanatory notes for Board meetings are circulated in advance to the Directors. Every Board member is free to suggest items for inclusion in the Agenda.

The information as specified is regularly made available to the Board, whenever applicable, for discussion and consideration. Considerable time is spent by the Directors on discussions and deliberations at the Board meetings. Necessary information as required under the statute and as per the guidelines on Corporate Governance are placed before and reviewed by the Board from time to time.

Board Meetings

5 (five) Board meetings were held during the financial year 2015-16 on 29th May 2015, 4th July 2015, 12th August 2015, 14th November 2015 and 10th February 2016. The maximum time gap between any two consecutive meetings did not exceed 120 (One Hundred Twenty) days.

Attendance of each Director at Board Meetings of the Company held during the year ended 31st March 2016 and at the last AGM are as under:

Sl. No.	Directors	No. of Board Meetings attended	Attendance at the last AGM
1.	Mr. Dipak Kumar Banerjee	5	Yes
2.	Mr. Sunil Jha	5	Yes
3.	Mr. Kailash Nath Bhandari	5	Yes
4.	Mr. Sakti Prasad Ghosh	5	Yes
5.	Mr. Vinod Kumar Anand Juneja	5	Yes
6.	Mr. Braja Behari Mahapatra	5	No
7.	Dr. Srabani Roy Choudhury	4	No

Number of other companies or committees in which the director is a Director / Chairman as on 31st March 2016:

SI.		No. of other	No. of other Committee	
No.	Name of the Directors Indian Public Limited	Others **	membership(s) / chairmanship(s) ***	
1.	Mr. Dipak Kumar Banerjee	8	-	8 (Chairman – 4)
2.	Mr. Sunil Jha	7	3	1 (Chairman – Nil)
3.	Mr. Kailash Nath Bhandari	9	-	4 (Chairman – 3)
4.	Mr. Sakti Prasad Ghosh	5	1	4 (Chairman – 1)
5.	Mr. Vinod Kumar Anand Juneja	3	1	3 (Chairman – Nil)
6.	Mr. Braja Behari Mahapatra	1	1	1 (Chairman – Nil)
7.	Dr. Srabani Roy Choudhury	_	-	Nil

^{*} Includes Directorships in private companies that are either holding or subsidiary company of a public company.

COMMITTEES OF THE BOARD

(a) AUDIT COMMITTEE

Composition, Terms of reference, Name of Members and Chairman:

The Audit Committee comprises of Mr. Sakti Prasad Ghosh, Mr. Dipak Kumar Banerjee, Mr. Braja Behari Mahapatra and Mr. Kailash Nath Bhandari, Independent Directors. Mr. Sakti Prasad Ghosh has been appointed as the Chairman of the Audit Committee in place of Mr. Dipak Kumar Banerjee w.e.f 6th November 2015. All the members of the Audit Committee are financially literate and have monetary or related financial management expertise. Mr. Manoj Agarwal, Company Secretary of the Company acts as the Secretary to the Committee. The Chief Financial Officer and Head-Internal Audit of the Company attend the meeting of the Audit Committee. A representative of the Auditor is invited to the Audit Committee Meetings. The Committee also invites senior executives, as and when it considers appropriate to be present at the meetings of the Committee.

The terms of reference of the Audit Committee includes overview of the Company's financial reporting process and ensuring proper disclosures in the financial statements, recommending re-appointment of Auditors and fixation of their remuneration, reviewing/examining Quarterly and Annual Financial Statements before submission to the Board, reviewing adequacy of internal control systems and other matters specified for Audit Committee under Section 177 of the Companies Act 2013 and Regulation 18(3) read with Schedule II of SEBI Listing Regulations .

The Annual General Meeting of the Company held on 23rd September, 2015 was attended by Mr. Dipak Kumar Banerjee, the then Chairman of the Audit Committee.

Meetings and attendance during the year:

Five meetings of the Audit Committee were held during the financial year 2015-16 on 29th May 2015, 4th July 2015, 12th August 2015, 14th November 2015 and 10th February 2016. The maximum time gap between any two consecutive meetings did not exceed 120 (One Hundred Twenty) days. Moreover, the requisite quorum as required by the SEBI Listing Regulations was present in all the meetings of the Audit Committee held during the year. The attendance of each member of the committee is given below:

Sl. No.	Directors	No. of Audit Committee Meetings attended
1.	Mr. Sakti Prasad Ghosh	5
2.	Mr. Dipak Kumar Banerjee	5
3.	Mr. Kailash Nath Bhandari	5
4.	Mr. Braja Behari Mahapatra	5

^{**} Includes Directorships in private limited companies (other than private companies that are either holding or subsidiary of a public company), foreign entities, companies under Section 8 of the Companies Act 2013 and Alternate Directorships.

^{***} Includes only Audit Committee and Stakeholders' Relationship Committee of public companies, whether listed or not.

(b) NOMINATION & REMUNERATION COMMITTEE

Composition, Terms of reference, Name of Members and Chairman:

The Nomination and Remuneration Committee comprises of Mr. Braja Behari Mahapatra, Mr. Dipak Kumar Banerjee, Mr. Sakti Prasad Ghosh and Mr. Kailash Nath Bhandari, Independent Directors. Mr. Braja Behari Mahapatra, Independent Director is the Chairman of the Committee and Mr. Manoj Agarwal, Company Secretary of the Company, acts as the Secretary to the Committee.

The Nomination and Remuneration Committee evaluates the composition and organization of the Board and its Committees in light of regulatory requirements, make recommendations to the Board of Directors in respect to the appointment, reappointment and resignation of Independent, Executive and Non-Executive Directors of the Company and other matters specified for Nomination and Remuneration Committee in Section 178 of the Companies Act 2013 read with Companies (Meetings of Board and its Powers) Rules 2014 and under Regulation 19 read with Schedule II of SEBI Listing Regulations.

Four meetings of the Nomination & Remuneration Committee of the Company were held during the year on 29th May 2015, 4th July 2015, 14th November 2015 and 10th February 2016. The attendance of each member of the committee is given below:

Sl. No.	Directors	No. of Meeting attended
1.	Mr. Braja Behari Mahapatra	4
2.	Mr. Dipak Kumar Banerjee	4
3.	Mr. Kailash Nath Bhandari	4
4.	Mr. Sakti Prasad Ghosh	4

The terms of reference of Nomination and Remuneration Committee includes formulation of the Nomination and Remuneration Policy, Policy on Board Diversity, setting of Performance Evaluation Criteria, etc. The Nomination & Remuneration Policy is available on the Company's website www.shristicorp.com and the link to the same has been provided elsewhere in this Report.

Details of remuneration paid/payable to Directors for the year ended 31st March 2016 are given below:

SI. No.	Directors	Sitting Fees (₹)#	Salary and perquisites (₹)
1.	Mr. Dipak Kumar Banerjee	5,25,000	_
2.	Mr. Kailash Nath Bhandari	5,50,000	_
3.	Mr. Sakti Prasad Ghosh	6,87,000	-
4.	Mr. Vinod Kumar Anand Juneja	3,00,000	_
5.	Mr. Braja Behari Mahapatra	5,50,000	_
6.	Dr. Srabani Roy Choudhury	2,50,000	_
7.	Mr. Sunil Jha	_	80,00,000

[#] Aggregate of fees paid for Board Meetings & Committee Meetings.

Payment of remuneration to the Managing Director is governed by the terms and conditions of his appointment as recommended by the Committee and approved by the Board of Directors and shareholders. The remuneration structure comprises basic salary, perquisites and allowances, variable compensation pay and contribution to provident/ gratuity fund, etc.

The Non-Executive Independent Directors are paid remuneration by way of sitting fees for each meeting of the Board or any Committee thereof attended by them and reimbursement of out-of-pocket expenses incurred, wherever applicable, for attending such meetings. The sitting fees as determined by the Board are presently ₹ 50,000/- for attending each meeting of the Board, ₹ 25,000/- for attending each meeting of the Audit Committee, Nomination and Remuneration Committee and Stakeholders Relationship Committee and ₹ 8,000/- for attending each meeting of Share Transfer Committee. The aforesaid payment is well within the limits prescribed under the Companies Act 2013 and Rules made therein.

No pecuniary transactions have been entered into by the Company with any of the Non-Executive Independent Directors of the Company, save and except the payment of sitting fees to them.

(c) STAKEHOLDERS RELATIONSHIP COMMITTEE

The Stakeholders Relationship Committee oversees redressal of complaints and grievances of the shareholders/investors and quarterly Reconciliation of Share Capital Audit Report as well as compliance with other relevant guidelines of Securities and Exchange Board of India.

Composition, Compliance Officer and number of shareholders' complaints received:

The Stakeholders Relationship Committee presently comprises of Dr. Srabani Roy Choudhury, Mr. Sakti Prasad Ghosh, Mr. Vinod Kumar Anand Juneja, Mr. Braja Behari Mahapatra and Mr. Kailash Nath Bhandari, Independent Directors. Dr. Srabani Roy Choudhury is the Chairperson of the Committee and Mr. Manoj Agarwal, Company Secretary acts as the Secretary of the Committee and Compliance Officer of the Company as well. During the year ended 31st March 2016, the Committee met twice, i.e. on 29th May 2015 and 14th November 2015. The attendance of the Members at the meeting was as follows:

Sl. No.	Name of Director	No. of meetings held during the year	No. of meetings attended
1.	Dr. Srabani Roy Choudhury	2	2
2.	Mr. Kailash Nath Bhandari	2	2
3.	Mr. Sakti Prasad Ghosh	2	2
4.	Mr. Vinod Kumar Anand Juneja	2	2
5.	Mr. Braja Behari Mahapatra	2	2

During the financial year ended 31st March 2016, the Company received 21 complaints from the shareholders and none of the complaints received were pending as on that date. There were no pending investor's grievances lying unresolved as per the data available on the SEBI Complaints Redress System (SCORES) website (www.scores.gov.in) as on 31st March 2016.

(d) SHARE TRANSFER COMMITTEE

The Board of Directors had delegated the power of approving the share transfers, transmission etc. to the Share Transfer Committee comprising of 4 members i.e. Mr. Sakti Prasad Ghosh, Mr. Sunil Jha, Mr. Badri Kumar Tulsyan and Mr. Manoj Agarwal, who met periodically to dispose of all the matters relating to share transfers, transmission, etc. Mr. Sakti Prasad Ghosh is the Chairman of this Committee. The Committee met 17 times during the financial year 2015-16.

Code of Conduct for Directors and Senior Management

A Code of Conduct as applicable to the Board of Directors and Senior Management as approved by the Board, has been displayed on the Company's website www.shristicorp.com. The Board Members and Senior Management have affirmed their compliance with the Code and a declaration signed by the Managing Director pursuant to Regulation 34(3) read with Schedule V of the SEBI Listing Regulations, 2015 is given below:

It is hereby declared that the Company has obtained from all the Board Members and Senior Management an affirmation that they have complied with the Code of Conduct for the financial year 2015-16.

Sunil Jha Managing Director

GENERAL BODY MEETINGS

The last three Annual General Meetings were held as under:

Financial Year	Date of AGM	Time	Location
2014-2015	23.09.2015	10:30 A.M.	'Purbashree Auditorium'
			Eastern Zonal Cultural Centre at Bharatiyam Cultural Multiplex, IB – 201, Sector – III, Salt Lake, Kolkata – 700 106
2013-2014	19.09.2014	10:30 A.M.	'Purbashree Auditorium'
			Eastern Zonal Cultural Centre at Bharatiyam Cultural Multiplex, IB – 201, Sector – III, Salt Lake, Kolkata – 700 106
2012-2013	24.09.2013	10:30 A.M.	'Purbashree Auditorium'
			Eastern Zonal Cultural Centre at Bharatiyam Cultural Multiplex, IB – 201, Sector – III, Salt Lake, Kolkata – 700 106

The details of the Special Resolution passed by the Company at its last three Annual General Meetings are as under:

Date of AGM	Particulars of Special Resolution Passed
23.09.2015	i) Revision in remuneration of Mr Sunil Jha, Managing Director of the Company
19.09.2014	i) Appointment of Mr. Sunil Jha (DIN 00085667) as Managing Director of the Company
	ii) Alteration of Articles of Association of the Company
	iii) Keeping of the Register of Members etc. at the office of Registrar and Share Transfer Agents in India.
24.09.2013	NIL

Postal Ballot

No resolution requiring a postal ballot was placed before the last Annual General Meeting of the Company held on 23rd September 2015. Similarly, no resolution requiring a postal ballot is being proposed at the ensuing Annual General Meeting of the Company.

Disclosures

Disclosures on materially significant related party transactions, i.e. transactions of the Company of material nature, with its promoters, the directors or the management, their subsidiaries or relatives etc. that may have potential conflict with the interests of the Company at large.

The disclosure of related party transactions is a part of the Note no. 27 in notes to Standalone Financial Statement of the Annual Report. In terms of SEBI Listing Regulations, the Company has formulated a Policy on Related Party Transactions which can be accessed on the website of the Company at www.shristicorp.com and the said link has been provided elsewhere in this Report.

Non-compliance by the Company, penalties, strictures imposed on the Company by Stock Exchange or SEBI or any statutory authority, on any matter related to capital markets, during the last three years.

During the last three years, there were no strictures or penalties imposed by either Stock Exchanges or SEBI or any statutory authority for non – compliance of any matter related to capital markets.

Whistle Blower Policy (Vigil Mechanism)

Pursuant to Section 177 of the Companies Act 2013 read with SEBI Listing Regulations the Company has in place a Whistle Blower Policy for establishing a vigil mechanism for Directors and employees to report instances of unethical and/or improper conduct and actioning suitable steps to investigate and correct the same. No employee was denied access to the Chairman of Audit Committee during the year.

Code of Conduct for Prevention of Insider Trading

In view of the enactment of SEBI (Prohibition of Insider Trading) Regulations 2015, the Board of Directors of the Company

had approved and adopted Code of Conduct for Prevention of Insider Trading w.e.f. 15th May 2015. This code is applicable to all Promoters, Directors, Key Managerial Personnel and Designated Employees of the Company. The Code is available on the website of the Company at www.shristicorp.com.

Subsidiary Companies' Monitoring Framework

All subsidiary companies are managed Independently by their respective Board of Directors, with their Boards having the rights and obligations to manage such companies in the best interest of their stakeholders. Shristi Housing Development Limited, the material subsidiary of the Company has been amalgamated with the Company pursuant to the Hon'ble High Court Order dated 16th February 2016 which became effective on 31st March 2016. The Company monitors performance of subsidiary companies, inter alia, by the following means:

- Financial statements, in particular investments made by unlisted subsidiary companies, are reviewed quarterly by the Company's Audit Committee.
- · Minutes of Board meetings of unlisted subsidiary companies are placed before the Company's Board regularly.
- A statement containing all significant transactions and arrangements entered into by unlisted subsidiary companies is placed before the Company's Board.

The Company has complied with the mandatory requirements of the Corporate Governance as stipulated under SEBI Listing Regulations.

Discretionary requirements

Shareholders' rights

The quarterly, half yearly and annual financial results of the Company are published in leading newspapers and are also posted on Company's website.

Audit Qualification

There are no qualifications in the Auditors' Report to the Members on the financial statements for the year ended 31st March 2016.

Separate posts of Chairman and CEO

The Company has appointed separate persons to the post of Chairman and Managing Director.

Reporting of Internal Auditor

The Internal Auditor reports to the Audit Committee of the Board of Directors of the Company. The Audit Committee is empowered to hold separate meetings and discussions with the Internal Auditor.

Disclosure of Compliance with Corporate Governance

The Company has complied with the Corporate Governance requirements specified in Regulations 17 to 27 and Clause (b) to (i) of sub-regulation (2) of Regulation 46 of SEBI Listing Regulations.

MEANS OF COMMUNICATION

Quarterly Results	The Quarterly results of the Company are published in leading Newspapers having wide circulation and regularly put on Company's website.
Newspapers in which results are normally published	Financial Express and Aajkaal
Any website, where displayed	Yes, at the Company's own website www.shristicorp.com
Whether it also displays official news releases	Yes
The presentations made to institutional investors or to the analysts	Yes
Whether Management Discussion and Analysis is a part of Annual Report or not	Yes



1. Annual General Meeting

a. Date & Time : Friday, 23rd September 2016 at 11:00 a.m.

b. Venue
 : 'India Power Convergence Centre'
 Plot No. X-1, 2 & 3, Block-EP, Sector-V,

Salt Lake City, Kolkata-700091

c. Financial Year : April 1, 2015 to March 31, 2016

d. Book Closure Date : 17th September to 23rd September 2016 (both days inclusive)

e. Date of Payment of Dividend : 27th September 2016 to 19th October 2016 (both days inclusive)

f. Annual General Meeting For the Year ending on 31st March 2017

: August / September 2017

2. Financial Calendar (Tentative)

Financial reporting for 2016-17

Particulars	Quarterly/ Half Year/ Year Ending	Tentative Schedule
Unaudited Financial Results (1st Qtr.)	Q.E. 30th June 2016	Within 14th August 2016
Unaudited Financial Results (2nd Qtr.)	Q.E. / H.Y.E. 30th Sept. 2016	Within 14th November 2016
Unaudited Financial Results (3rd Qtr.)	Q.E. 31st December 2016	Within 14th February 2017
Audited Financial Results (4th Qtr./ Annual)	Y.E.31st March 2017	Within 30th May 2017

3. Listing on Stock Exchanges

- : The equity shares of the Company are presently listed on the following Stock Exchanges:
 - a. The Calcutta Stock Exchange Limited7, Lyons Range, Kolkata 700001
 - Phiroze Jeejeebhoy Towers, Dalal Street, Mumbai 400001

4. Listing & Custodian Fees

: Listing fees for 2016-17 have been paid to all the above mentioned Stock Exchanges.

Annual Custodial fees for the financial year 2016-17 has been paid to NSDL and CDSL.

- 5. International Securities Identification Number (ISIN)
- : INE472C01027

6. Stock Codes

: The Calcutta Stock Exchange Limited - 10026027

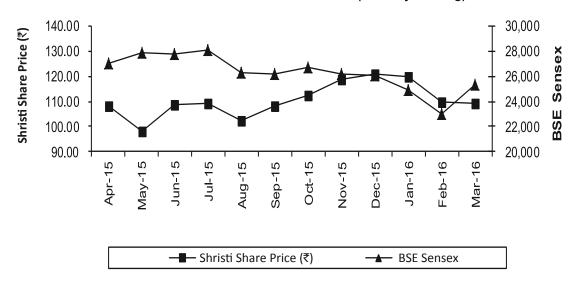
BSE Limited - 511411

7. Corporate Identity number (CIN) : L65922WB1990PLC049541

8. Stock Market Data :

Manth	Vasu	CSE		BSE		BSE SENSEX	
Month	Year	High	Low	High	Low	High	Low
April	2015	-	-	131.00	100.00	29094.61	26897.54
May	2015	-	-	117.90	96.00	28071.16	26423.99
June	2015	-	-	120.80	91.20	27968.75	26307.07
July	2015	-	-	126.40	106.00	28578.33	27416.39
August	2015	-	-	120.00	89.20	28417.59	25298.42
September	2015	-	-	109.90	85.00	26471.82	24833.54
October	2015	-	-	118.00	100.10	27618.14	26168.71
November	2015	-	-	126.00	103.00	26824.30	25451.42
December	2015	-	-	135.00	110.10	26256.42	24867.73
January	2016	-	-	127.50	100.00	26197.27	23839.76
February	2016	-	-	129.70	99.90	25002.32	22494.61
March	2016	-	-	124.90	97.50	25479.62	23133.18

SHRISTI SHARE PRICE Vs BSE SENSEX (Monthly Closing)



PERFORMANCE IN COMPARISION TO BSE INDICES

9. Registered Office

a. Address : Plot No. X-1, 2 & 3, Block-EP, Sector-V, Salt Lake City, Kolkata-700091

b. Telephone No. : 91-33-4020 2020/ 4015 4646

c. Fascimile No : 91-33-4020 2099

d. Website : www.shristicorp.com

e. E-mail : investor.relations@shristicorp.com

10. Financial Year : 1st April to 31st March

Shristi Infrastructure Development Corporation Limited

11. Registrar & Share Transfer Agent's Detail:

a. Name & Address : M/s. Karvy Computershare Private Limited

Karvy Selenium Tower B, Plot 31-32, Gachibowli,

Financial District, Nanakramguda, Hyderabad – 500 032

b. Telephone No. : 040-67161500, 1800-345-4001

c. Fascimile No. : 040-23420814

d. Website : www.karvycomputershare.com

e. Email : einward.ris@karvy.com

12. Distribution of Shareholding as on 31st March 2016:

No. of Shares	No. of Shareholders		No. of shares	
	Total	%	Total	%
Upto 500	12004	99.0920	404073	1.8201
501 to 1000	48	0.3962	40399	0.1820
1001 to 2000	33	0.2724	48864	0.2201
2001 to 3000	6	0.0495	14648	0.0660
3001 to 4000	4	0.0330	14715	0.0663
4001 to 5000	1	0.0083	4279	0.0193
5001 to 10000	7	0.0578	50588	0.2279
10001 to 50000	6	0.0495	160416	0.7226
50001 to 100000	1	0.0083	100600	0.4532
100001 & above	4	0.0330	21361418	96.2226
Total	12114	100	22200000	100

13. Dividend History (Last 5 Years):

Year	Dividend per share (₹)	Total Dividend(₹)
31.03.2015	0.25	55,50,000
31.03.2014	0.30	66,60,000
31.03.2013	025	55,50,000
31.03.2012	0.20	44,40,000
31.03.2011	0.50	1,11,00,000

14. Categories of Shareholders as on 31st March 2016

Category Code	Category of Shareholder	Total No. of Shares	No. of shares in demat	Percent of shareholding
А	Shareholding of Promoter and Promoter Group			
1	Indian	16638919	16638919	74.95
2	Foreign	_	_	_
	Total Shareholding of Promoter and Promoter Group	16638919	16638919	16638919
В	Public Shareholding			
1	Institutions	700	20	0.003
2	Non-Institutions	5560381	5353829	25.0468
	Total Public Shareholding	5560381	5353829	25.0468

С	Shares held by Custodians and against which	_	-	_
	Depository Receipts have been issued			
	Grand Total (A+B+C)	22200000	21992768	100

15. Measures adopted to protect the interests of the Shareholders

a. Share Transfer Processing

Requests for share transfers are cleared and advices are mailed within a time period of 15 days from the date of receipt, if the same are found to be valid in all respects. The Share Transfer Committee meets at least once in a fortnight. During the year 2015-16, the Share Transfer Committee met 17 times.

The Company obtains from Company Secretary in Practice a half yearly certificate of compliance with the share transfer formalities as required under Regulation 40(9) of the SEBI Listing Regulations and files a copy of the certificate with the Stock Exchanges.

b. Bad Delivery

In case of Bad Delivery, the relevant documents are sent immediately after specifying the defects through a covering letter.

c. Redressal of Grievances

Necessary system has been put in place in order to attend with promptness any grievance or queries by the Shareholders. An exclusive email id has been designated by the Company for prompt redressal of shareholder's grievances. The shareholders can email their queries / grievances to investor.relations@shristicorp.com.

d. Prevention of Fraudulent Transfers

A locking provision is in existence whereby, whenever any intimation is received from the shareholders regarding loss of shares or of any legal dispute, the shares are immediately kept locked so that fraudulent transfer is stalled.

e. Dematerialization of shares

The equity shares of the Company are permitted to be traded only in dematerialized form and are available for demat under both the Depository Systems in India – National Securities Depository Limited (NSDL) and Central Depository Services (India) Limited (CDSL).

As on 31st March 2016, a total of 21992768 equity shares of the Company, which forms 99.06% of Share Capital, stand dematerialized.

16. Address for Shareholders' correspondence

The Company Secretary
Shristi Infrastructure Development Corporation Limited
Plot No.X-1, 2 & 3, Block-EP, Sector-V
Salt Lake City
Kolkata – 700 091

The shareholders could send their correspondence to the Company at the aforesaid address or the office of the Company's Registrar and Share Transfer Agents, M/s. Karvy Computershare Private Limited Ltd. at Karvy Selenium Tower B, Plot 31-32, Gachibowli, Financial District, Nanakramguda, Hyderabad – 500 032

17. Transfer to Unclaimed dividend to Investor Education and Protection Fund (IEPF)

Pursuant to Section 205A and 205C of the Companies Act 1956, dividends which remains unpaid/unclaimed for a period of 7 (Seven) years from the date of transfer to the unpaid dividend account are required to be transferred by the Company to the Investor Education and Protection Fund (IEPF) administered by the Central Government. Given below are the dates of

Financial Year	Date of declaration of Dividend	Due date of transfer to IEPF
2008-09	19.09.2009	25.10.2016
2009-10	20.09.2010	26.10.2017
2010-11	21.09.2011	27.10.2018
2011-12	22.09.2012	28.10.2019
2012-13	24.09.2013	30.10.2020
2013-14	19.09.2014	27.10.2021
2014-15	23.09.2015	29.10.2022

The shareholders are regularly advised to claim the un-encashed dividends lying in the unpaid dividend accounts of the Company before the due dates for crediting the same to the IEPF. Moreover, the details of unclaimed dividend by the Members for the past years which have not been transferred to the Central Government are readily available for viewing by the members on the website of the Company at www.shristicorp.com. Further, during the year under review, the Company has transferred ₹ 1,75,938/- to the Investor Education and Protection Fund (IEPF).

18. National Electronic Clearing Service (NECS)

The Securities and Exchange Board of India (SEBI) vide its Circular No. CIR/MRD/ DP/10/2013 dated 21st March 2013, has mandated usage of electronic mode for making cash payments such as dividend, etc. to the investors of Companies whose securities are listed on the Stock Exchanges. In the absence of requisite details to make electronic payment, companies may use physical payment instruments for making cash payments to the investors and are required to mandatorily print the bank account details on such payment instruments.

The Company is using NECS mandate for remittance of dividend either through NECS or other electronic modes failing which the bank details available with the depository participants and the Company's RTA are printed on the dividend warrant. All the arrangements are subject to RBI guidelines, issued from time to time.

Members, who wish to avail of the electronic facility of remittance, may update their bank details with the depository participants for shares held in demat form and Members holding securities of the Company in physical form are requested to update their bank details with the Company or its RTA by sending a duly filled and signed NECS mandate. Members may notify their depository participants and the Company or its RTA, respectively, about any change in the bank account details.

19. Nomination

Individual shareholders holding shares singly or jointly in physical form can nominate a person in whose name the shares shall be transferable in case of death of the registered shareholder(s). Nomination facility in respect of shares held in electronic form is also available with the depository participants as per the bye – laws and business rules applicable to NSDL and CDSL. Nomination forms can be obtained from the Company's Registrar and Share Transfer Agents.

20. Reconciliation of Share Capital Audit

As stipulated by SEBI, a qualified practicing Company Secretary carries out an audit to reconcile the total admitted capital with NSDL and CDSL and the total issued and listed capital. This audit is carried out every quarter and the report thereon is submitted to the Stock Exchanges. The audit confirms that the total Listed and Paid-up capital is in agreement with the aggregate of the total number of shares in dematerialized form (held with NSDL and CDSL) and total number of shares in physical form.

21. Secretarial Audit

The Company undertook Secretarial Audit of records and documents in compliance with Section 204 of the Companies Act 2013 and the Rules made thereunder. The Secretarial Audit Report obtained from a Practicing Company Secretary confirms that the Company has complied with all the applicable laws on the Company and the same has been provided in this Annual Report as an Annexure to Director's Report.

22. Web links to Company's policies and programmes

Policy for determining Material Subsidiaries:

http://www.shristicorp.com/Policy%20on%20determining%20_Material_%20Subsidiaries.pdf

Vigil Mechanism Policy (Whistle Blower Policy):

http://www.shristicorp.com/Whistle%20Blower%20Policy.pdf.

Policy on Related Party Transactions:

http://www.shristicorp.com/Related%20Party%20Transactions%20(RPTs)%20Policy.pdf

Familiarization Programme:

http://www.shristicorp.com/Familiarisation%20Programme%20for%20Independent%20Directors.pdf

Nomination and Remuneration Policy:

http://www.shristicorp.com/Nomination%20and%20Remuneration%20Policy.pdf

Policy on Board Diversity:

http://www.shristicorp.com/Policy%20on%20Board%20Diversity.pdf

Shisti Code of Conduct for Prevention of Insider Trading:

http://www.shristicorp.com/Shristi%20Code%20of%20Conduct.pdf

Shristi Code of Fair Disclosure:

http://www.shristicorp.com/Shristi%20Code%20of%20Fair%20Disclosures.pdf

Shristi Code of Ethics for Board of Directors and Senior Executives:

http://www.shristicorp.com/Shristi%20Code%20of%20Ethics.pdf

CERTIFICATION BY MANAGING DIRECTOR AND CHIEF FINANCIAL OFFICER (Pursuant to Regulation 17(8) of SEBI (Listing Obligations and Disclosure Requirements) Regulations, 2015)

27th May, 2016

The Board of Directors

M/s. Shristi Infrastructure Development Corporation Limited

We, Sunil Jha, Managing Director and Badri Kumar Tulsyan, Chief Financial Officer of M/s. Shristi Infrastructure Development Corporation Limited both certify to the Board that we have reviewed the Financial Statements and the Cash Flow Statement of the Company for the Financial Year ended 31st March 2016 and to the best of our knowledge and we belief, we certify that:

- A. We have reviewed the financial statements for the year ended 31st March, 2016 and that to the best of our knowledge and belief, we state that:
 - 1. these statements do not contain any materially untrue statement or omit any material fact or contain statements that might be misleading;
 - 2. these statements together present a true and fair view of the Company's affairs and are in compliance with existing accounting standards, applicable laws and regulations.
- B. We further state that to the best of our knowledge and belief, no transactions were entered into by the Company during the year which are fraudulent, illegal or violative of the Company's code of conduct.
- C. We accept responsibility for establishing and maintaining internal controls for financial reporting and that we have evaluated the effectiveness of internal control systems of the Company pertaining to financial reporting and have disclosed to the Auditors and the Audit Committee, deficiencies in the design or operation of such internal controls, if any, of which we are aware and the steps we have taken or propose to take to rectify these deficiencies.
- D. We have indicated to the Auditors and the Audit Committee
 - 1. there has been no significant change in internal control over financial reporting during the year;
 - 2. there has been no significant change in the accounting policies during the year and that the same have been disclosed in the notes to the financial statements and
 - 3. there has been no instance of significant fraud of which we have become aware and the involvement therein of the management or an employee having a significant role in the Company's internal control systems over financial reporting.

Sunil JhaManaging Director

Badri Kumar Tulsyan Chief Financial Officer

AUDITORS' CERTIFICATE ON CORPORATE GOVERNANCE

To the Members of

M/S. SHRISTI INFRASTRUCTURE DEVELOPMENT CORPORATION LIMITED

We have examined the compliance of the conditions of Corporate Governance by M/s. Shristi Infrastructure Development Corporation Limited for the year ended 31st March 2016, as stipulated in Clause 49 of the Listing Agreement of the said Company with the Stock Exchanges for the period 1st April 2015 to 30th November 2015 and the relevant provisions of Chapter IV of the Securities and Exchange Board of India (Listing Obligations and Disclosure Requirements) Regulations, 2015 ('Listing Regulations') for the period 1st December 2015 to 31st March 2016.

The compliance of conditions of Corporate Governance is the responsibility of the management. Our examination was limited to procedures and implementation thereof, adopted by the Company for ensuring the compliance of the conditions of Corporate Governance. It is neither an audit nor an expression of the opinion on the financial statements of the Company.

In our opinion and to the best of our information and according to the explanations given to us, we certify that the Company has complied with the conditions of Corporate Governance as stipulated in the above-mentioned Listing Agreement/Listing Regulations, as applicable.

We further state that such compliance is neither an assurance as to the future viability of the Company nor the efficiency or effectiveness with which the management has conducted the affairs of the Company.

For S. S. Kothari & Co. Chartered Accountants Firm Regn. No.302034E

R. N. BardhanPartner
Membership No.17270

Place: Kolkata

Date: 27th May 2016

Independent Auditors' Report

To the Members of Shristi Infrastructure Development Corporation Limited

Report on the Financial Statements

We have audited the accompanying financial statements of Shristi Infrastructure Development Corporation Limited ("the Company"), which comprise the Balance Sheet as at 31st March 2016, the Statement of Profit and Loss, the Cash Flow Statement for the year then ended and a summary of significant accounting policies and other explanatory information.

Management's Responsibility for the Standalone Financial Statements

The Company's Board of Directors is responsible for the matters stated in Section 134(5) of the Companies Act, 2013 ("the Act") with respect to the preparation of these financial statements that give a true and fair view of the financial position, financial performance and cash flows of the Company in accordance with the accounting principles generally accepted in India, including the Accounting Standards specified under Section 133 of the Act, read with Rule 7 of the Companies (Accounts) Rules, 2014 and Companies (Accounting Standards) Amendment Rules, 2016. This responsibility also includes maintenance of adequate accounting records in accordance with the provisions of the Act for safeguarding the assets of the Company and for preventing and detecting frauds and other irregularities; selection and application of appropriate accounting policies; making judgments and estimates that are reasonable and prudent; and design, implementation and maintenance of adequate internal financial controls, that were operating effectively for ensuring the accuracy and completeness of the accounting records, relevant to the preparation and presentation of the financial statements that give a true and fair view and are free from material misstatement, whether due to fraud or error.

Auditor's Responsibility

Our responsibility is to express an opinion on these standalone financial statements based on our audit. We have taken into account the provisions of the Act, the accounting and auditing standards and matters which are required to be included in the audit report under the provisions of the Act and the Rules made thereunder.

We conducted our audit in accordance with the Standards on Auditing specified under Section 143(10) of the Act. Those Standards require that we comply with ethical requirements and plan and perform the audit to obtain reasonable assurance about whether the financial statements are free from material misstatement.

An audit involves performing procedures to obtain audit evidence about the amounts and the disclosures in the financial statements. The procedures selected depend on the auditor's judgment, including the assessment of the risks of material misstatement of the financial statements, whether due to fraud or error. In making those risk assessments, the auditor considers internal financial control relevant to the Company's preparation of the financial statements that give a true and fair view in order to design audit procedures that are appropriate in the circumstances. An audit also includes evaluating the appropriateness of the accounting policies used and the reasonableness of the accounting estimates made by the Company's Directors, as well as evaluating the overall presentation of the financial statements.

We believe that the audit evidence we have obtained is sufficient and appropriate to provide a basis for our audit opinion on the standalone financial statements.

Opinion

In our opinion and to the best of our information and according to the explanations given to us, the aforesaid financial statements give the information required by the Act in the manner so required and give a true and fair view in conformity with the accounting principles generally accepted in India, of the state of affairs of the Company as at 31st March 2016 and its profit and its cash flows for the year ended on that date.

Report on Other Legal and Regulatory Requirements

- 1. As required by the Companies (Auditor's Report) Order, 2016 ("the Order") issued by the Central Government of India in terms of sub-section (11) of section 143 of the Act, we give in the "Annexure- A", a statement on the matters specified in paragraphs 3 and 4 of the said Order to the extent applicable to the Company.
- 2. As required by section 143 (3) of the Act, we report that:
 - (a) we have sought and obtained all the information and explanations which to the best of our knowledge and belief were

necessary for the purpose of our audit;

- (b) In our opinion, proper books of account as required by law have been kept by the Company so far as it appears from our examination of those books;
- (c) the Balance Sheet, the Statement of Profit and Loss and Cash Flow Statement, dealt with by this report are in agreement with the books of account;
- (d) In our opinion, the aforesaid standalone financial statement comply with the Accounting Standards specified under Section 133 of the Act, read with Rule 7 of the Companies (Accounts) Rules, 2014 and Companies (Accounting Standards) Amendment Rules, 2016;
- (e) On the basis of written representations received from the directors as at 31st March 2016 taken on record by the Board of Directors, none of the directors as on 31st March 2016 are disqualified from being appointed as a director in terms of Section 164(2) of the Act; and
- (f) with respect to the adequacy of the internal financial controls over financial reporting of the Company and the operating effectiveness of such controls, refer to our separate report in "Annexure-B"; and
- (g) With respect to the other matters to be included in the Auditor's report in accordance with Rule 11 of the Companies (Audit and Auditors) Rules 2014, in our opinion and to the best of our information and according to the explanations given to us:
 - i. The Company does not have any pending litigations which would impact the financial position;
 - ii. The Company did not have any long-term contracts including derivative contracts for which there were any material foreseeable losses; and
 - iii. There has been no delay in transferring amounts required to be transferred to Investor Education and Protection Fund by the Company.

For **S. S. Kothari & Co.** Chartered Accountants Firm's Regn. No. 302034E

R. N. Bardhan *Partner*Membership No. 017270

Place: Kolkata Dated: 27th May 2016

Annexure - A to the Independent Auditors' Report

(Referred to in paragraph 1 under the heading "Report on Other Legal and Regulatory Requirements of our report of even date to the members of Shristi Infrastructure Development Corporation Limited on the standalone financial statements for the year ended 31st March, 2016)

- 1. a) The Company has maintained proper records of Fixed Assets showing full particulars including quantitative details and situation of fixed assets.
 - b) The Company has a phased program of physical verification of its fixed assets, which in our opinion, is reasonable having regard to the size of the Company and the nature of its business. In accordance with such program, the management has physically verified fixed assets during the year and no material discrepancies were noticed on such verification.
 - c) The title deeds of immovable properties are held in the name of the Company.
- 2. As explained to us, inventories have been physically verified during the year by the management at reasonable intervals. No material discrepancies were noticed on such verifications of stocks by the management as compared to book records.
- 3. a) The Company has granted unsecured loans (repayable on demand) to companies covered in the register maintained under Section 189 of the Companies Act, 2013.
 - b) The terms and conditions of the grant of such loans are not prejudicial to the interests of the company.
 - c) In respect of the aforesaid loans, the Company has regularly received, from the parties, repayment of principal amounts and interests as stipulated.
- 4. In our opinion and according to the information and explanations given to us, the Company has complied with the provisions of section 185 and 186 of the Act, with respect to the loans, investments, guarantees and securities made.
- 5. The Company has not accepted any deposits during the year, thus the directives issued by the Reserve Bank of India and the provisions of Sections 73 to 76 or any other relevant provisions of the Companies Act and Rules framed there under, is not applicable. Accordingly clause (v) of Paragraph 3 of the order is not applicable to the Company.
- 6. According to the information and explanations given by the management, maintenance of cost records under Section 148(1) of the Companies Act, 2013 prescribed by the Central Government are maintained by the Company. However we have not broadly reviewed the same.
- 7. a) According to the information and explanations given to us and on the basis of our examination of the records, the Company has generally been regular in depositing with the appropriate authorities undisputed statutory dues including provident fund and employees' state insurance. However there are certain delays in depositing with appropriate authority undisputed statutory dues in respect of income tax deducted at source, sales tax, service tax, value added tax and cess, during the year ended 31 March 2016. As explained to us, the Company did not have any dues on account of investor education and fund, duty of customs and duty of excise arise during the year. According to the information and explanations given to us, there are no undisputed amount payable in respect of income tax, sales tax, service tax, value added tax, cess which were outstanding at the year end for a period of more than 6 months from the date they became payable.
 - b) According to the information and explanations given to us, there are no dues of income tax, sales tax, service tax, value added tax and cess and Service tax which have not been deposited on account of any dispute.
- 8. The Company has taken term loans from banks and financial institutions during the year and there is no default in repayment of such loans.
- 9. The Company did not raise any money by way of initial public offer or further public offer (including debt instruments). Term Loans taken during the year were applied for the purposes for which they were raised.
- 10. According to the information and explanations given to us, no material fraud by the Company or on the Company by its officers or employees has been noticed or reported during the course of our audit.
- 11. According to the information and explanations given to us and based on our examination of the records of the Company,

- managerial remuneration paid or provided by the Company is in accordance with the provisions of Section 197 read with Schedule V to the Act, during the year.
- 12. In our opinion and according to the information and explanations given to us, the Company is not a nidhi company. Accordingly, paragraph 3(xii) of the Order is not applicable.
- 13. According to the information and explanations given to us and based on our examination of the records of the Company, transactions with Related Parties are in compliance with Sections 177 and 188 of the Companies Act, 2013. All such transactions have been disclosed in the financial statements as required by the applicable auditing standards.
- 14. According to the information and explanations given to us and based on our examination of the records of the Company, the Company has not made any preferential allotment or private placement of shares or fully or partly convertible debentures during the year.
- 15. According to the information and explanations given to us and based on our examination of the records of the Company, the Company has not entered into non-cash transactions with directors or persons connected with him. Accordingly, paragraph 3(xv) of the Order is not applicable.
- 16. The Company is not required to be registered under Section 45-IA of the Reserve Bank of India.

For **S. S. Kothari & Co.** Chartered Accountants Firm's Regn. No. 302034E

R. N. Bardhan *Partner*Membership No. 017270

Place: Kolkata Dated: 27th May 2016

Annexure - B to the Independent Auditors' Report

(Referred to in paragraph 2(f) under the heading "Report on Other Legal and Regulatory Requirements of our report of even date to the members of Shristi Infrastructure Development Corporation Limited on the standalone financial statements for the year ended 31st March, 2016)

Report on the Internal Financial Controls under Clause (i) of Sub-section 3 of Section 143 of the Companies Act, 2013 ("the Act")

We have audited the internal financial controls over financial reporting of **Shristi Infrastructure Development Corporation Limited ("the Company")** for the year ended on that date.

Management's Responsibility for Internal Financial Controls

The Company's management is responsible for establishing and maintaining internal financial controls based on the internal control over financial reporting criteria established by the Company considering the essential components of internal control stated in the Guidance Note on Audit of Internal Financial Controls over Financial Reporting issued by the Institute of Chartered Accountants of India ('ICAI'). These responsibilities include the design, implementation and maintenance of adequate internal financial controls that were operating effectively for ensuring the orderly and efficient conduct of its business, including adherence to Company's policies, the safeguarding of its assets, the prevention and detection of frauds and errors, the accuracy and completeness of the accounting records, and the timely preparation of reliable financial information, as required under the Companies Act, 2013.

Auditors' Responsibility

Our responsibility is to express an opinion on the Company's internal financial controls over financial reporting based on our audit. We conducted our audit in accordance with the Guidance Note on Audit of Internal Financial Controls over Financial Reporting (the "Guidance Note") and the Standards on Auditing, issued by ICAI and deemed to be prescribed under Section 143(10) of the Companies Act, 2013, to the extent applicable to an audit of internal financial controls, both applicable to an audit of Internal Financial Controls and, both issued by the Institute of Chartered Accountants of India. Those Standards and the Guidance Note require that we comply with ethical requirements and plan and perform the audit to obtain reasonable assurance about whether adequate internal financial controls over financial reporting was established and maintained and if such controls operated effectively in all material respects.

Our audit involves performing procedures to obtain audit evidence about the adequacy of the internal financial controls system over financial reporting and their operating effectiveness. Our audit of internal financial controls over financial reporting included obtaining an understanding of internal financial controls over financial reporting, assessing the risk that a material weakness exists, and testing and evaluating the design and operating effectiveness of internal control based on the assessed risk. The procedures selected depend on the auditor's judgment, including the assessment of the risks of material misstatement of the financial statements, whether due to fraud or error.

We believe that the audit evidence we have obtained is sufficient and appropriate to provide a basis for our audit opinion on the Company's internal financial controls system over financial reporting.

Meaning of Internal Financial Controls over Financial Reporting

A company's internal financial control over financial reporting is a process designed to provide reasonable assurance regarding the reliability of financial reporting and the preparation of financial statements for external purposes in accordance with generally accepted accounting principles. A company's internal financial control over financial reporting includes those policies and procedures that (1) pertain to the maintenance of records that, in reasonable detail, accurately and fairly reflect the transactions and dispositions of the assets of the company; (2) provide reasonable assurance that transactions are recorded as necessary to permit preparation of financial statements in accordance with generally accepted accounting principles, and that receipts and expenditures of the company are being made only in accordance with authorizations of management and directors of the company; and (3) provide reasonable assurance regarding prevention or timely detection of unauthorized acquisition, use, or disposition of the company's assets that could have a material effect on the financial statements.

Inherent Limitations of Internal Financial Controls Over Financial Reporting

Because of the inherent limitations of internal financial controls over financial reporting, including the possibility of collusion

or improper management override of controls, material misstatements due to error or fraud may occur and not be detected. Also, projections of any evaluation of the internal financial controls over financial reporting to future periods are subject to the risk that the internal financial control over financial reporting may become inadequate because of changes in conditions, or that the degree of compliance with the policies or procedures may deteriorate.

Opinion

In our opinion, the Company has, in all material respects, an adequate internal financial controls system over financial reporting and such internal financial controls over financial reporting were operating effectively as at 31 March 2016, based on the internal control over financial reporting criteria established by the Company considering the essential components of internal control stated in the Guidance Note on Audit of Internal Financial Controls Over Financial Reporting issued by the Institute of Chartered Accountants of India.

For **S. S. Kothari & Co.** Chartered Accountants Firm's Regn. No. 302034E

R. N. Bardhan *Partner*Membership No. 017270

Place: Kolkata Dated: 27th May 2016

Balance Sheet as at March 31, 2016

(All Figures in ₹)

				, 8
Particulars		Note No.	As at March 31, 2016	As at March 31, 2015
I. EQUITY & LIABILITIES				
Shareholders' Funds				
Share Capital		2	22,20,00,000	22,20,00,000
Reserve and Surplus		3	3,75,38,30,880	81,35,29,600
Non-Current Liabilities				
Long Term Borrowings		4	1,97,89,68,179	_
Long Term Provisions		5	58,67,583	38,87,906
Other Non-Current Liab	oilities	6	2,27,72,56,276	19,13,55,591
Current Liabilities				
Short Term Borrowings		7	1,33,21,29,771	83,59,66,530
Trade Payables			40,78,54,569	41,80,11,392
Short Term Provisions		8	4,90,96,763	4,07,35,373
Other Current Liabilitie	S	9	13,61,19,855	47,06,80,950
TOTAL			10,16,31,23,873	2,99,61,67,344
II. ASSETS				
Non-Current Assets				
Fixed Assets				
Tangible Assets		10.1	1,24,07,11,158	50,55,135
Development Rights		10.2	76,31,89,591	72,00,00,000
Non-Current Investmen	nt	11	2,76,83,33,202	44,55,521
Deferred Tax Assets (ne	et)		14,99,041	9,35,464
Long Term Loans and A	dvances	12	81,33,39,620	_
Current Assets				
Inventories		13	1,54,79,12,517	1,80,37,467
Trade Receivables		14	71,63,30,214	1,21,42,86,452
Cash and Cash Equivale	ents	15	3,61,02,503	3,60,92,058
Short Term Loans and A	Advances	16	2,27,57,06,028	99,73,05,245
TOTAL			10,16,31,23,873	2,99,61,67,344
Significant Accounting Policies		1		

The accompanying notes are an integral part of the financial statements

As per our report of even date

For S. S. KOTHARI & CO.

Chartered Accountants

Firm Regn. No. 302034E Dipak Kr. Banerjee Sunil Jha Chairman **Managing Director**

R.N. BARDHAN

Partner

Membership No.17270

Place: Kolkata B. K. Tulsyan **Manoj Agarwal** Date: 27th May 2016 Chief Financial Officer Company Secretary

On behalf of the Board

Statement of Profit & Loss for the year ended March 31, 2016

(All Figures in ₹)

				(All Figures III C
Part	iculars	Note No.	Year ended March 31, 2016	Year ended March 31, 2015
III.	INCOME	1101		
	Revenue from Operations	17	1,58,21,37,248	1,05,01,59,902
	Other Income	18	4,34,87,147	2,36,04,335
	Total Revenue		1,62,56,24,395	1,07,37,64,237
IV.	EXPENSES			
	(Increase)/Decrease in Stock	19	1,44,20,710	66,55,101
	Direct Project Expenses	20	92,88,22,397	78,94,46,229
	Employee Benefit Expenses	21	6,02,86,751	2,41,77,792
	Finance Cost	22	34,52,65,516	11,83,52,854
	Depreciation and Amortization	23	45,01,694	25,06,971
	Other Expenses	24	23,40,89,913	10,14,05,012
	Total Expenses		1,58,73,86,980	1,04,25,43,958
V.	PROFIT/(LOSS) BEFORE EXCEPTIONAL AND EXTRAORDINARY ITEMS AND TAX	(III- IV)	3,82,37,414	3,12,20,278
VI.	EXCEPTIONAL ITEMS			
VII.	PROFIT BEFORE EXTRAORDINARY ITEMS AND TAX	(V- VI)	3,82,37,414	3,12,20,278
VIII.	EXTRAORDINARY ITEMS		-	_
IX.	PROFIT BEFORE TAX	(VII- VIII)	3,82,37,414	3,12,20,278
х.	TAX EXPENSES			
	- Current Tax		1,24,00,000	1,01,00,000
	 Income Tax for Earlier Years 		-	-
	 Deferred Tax 		(4,77,080)	(13,74,847)
XI.	PROFIT/(LOSS) FOR THE PERIOD AFTER TAX	(IX- X)	2,63,14,494	2,24,95,125
XII.	EARNING PER EQUITY SHARE(FACE VALUE OF ₹ 10 EACH)			
	(1) Basic		1.19	1.01
	(2) Diluted		1.19	1.01
Sign	ificant Accounting Policies	1		

The accompanying notes are an integral part of the financial statements

As per our report of even date

For S. S. KOTHARI & CO.

Chartered Accountants

Firm Regn. No. 302034E

R.N. BARDHAN

Partner

Membership No.17270

Place: Kolkata

Date: 27th May 2016

On behalf of the Board

Dipak Kr. Banerjee

Sunil Jha

Chairman

Managing Director

B. K. Tulsyan Chief Financial Officer Manoj Agarwal Company Secretary

Cash Flow Statement for the year ended March 31, 2016

(All Figures in ₹)

Pa	rticulars	_	ear ended rch, 2016	For the ye 31st Mar	
Α.	CASH FLOW FROM OPERATING ACTIVITIES				
	Net Profit Before Tax and Extraordinary Items		3,82,37,414		3,12,20,278
	Adjusted for:				
	Depreciation and Amortisation	45,01,694		25,06,971	
	Liabilities no longer required written back	(33,01,751)		(22,349)	
	Amalgamation Adjustments	2,85,83,14,439		-	
	Interest Expense	29,20,59,124		11,11,45,920	
	Interest Income	(55,13,508)		(45,41,502)	
			3,14,60,59,998		10,90,89,040
	Operating Profit Before Working Capital Changes		3,18,42,97,412		14,03,09,318
	Adjustments for				
	(Increase)/ Decrease in Trade Receivables	49,79,56,238		8,52,94,732	
	(Increase)/ Decrease in Inventories	(1,52,98,75,050)		92,24,071	
	(Increase)/ Decrease in Short Term Loans & Advances	(1,22,64,66,355)		12,15,17,450	
	(Increase)/ Decrease in Long Term Loans & Advances	(81,33,39,620)		-	
	Increase / (Decrease) in Trade Payables	(68,55,072)		10,72,15,557	
	Increase / (Decrease) in Short Term Provisions	2,68,397		(2,14,03,093)	
	Increase / (Decrease) in Long Term Provisions	19,79,677		-	
	Increase / (Decrease) in Other Current and Non- Current Liabilities	1,82,14,98,177		(32,47,47,160)	
			(1,25,48,33,609)		(2,28,98,444)
	Cash Generated from Operations		1,92,94,63,803		11,74,10,874
	Taxes Paid		(1,15,85,018)		(2,15,02,773)
	Net Cash Flow From Operating Activities		1,91,78,78,785		9,59,08,101
В.	CASH FLOW FROM INVESTING ACTIVITIES				
	Purchase of Fixed Assets	(1,28,33,47,307)		-	
	Purchase of Investments	(2,76,38,77,680)		_	
	Interest Received	16,71,149		29,23,758	
	Net Cash Flow from Investing Activities		(4,04,55,53,838)		29,23,758

Cash Flow Statement for the year ended March 31, 2016

(All Figures in ₹)

Particulars		For the year ended 31st March, 2016		For the year ended 31st March, 2015	
C.	CASH FLOW FROM FINANCING ACTIVITIES				
	Receipt of Borrowings	2,47,51,31,420		60,78,603	
	Interest Paid	(36,29,13,308)		(11,11,45,920)	
	Dividend Paid	(48,54,403)		(11,10,000)	
	Dividend Tax Paid	(11,29,850)		(2,017)	
	Net Cash Flow from Financing Activities		2,10,62,33,859		(10,61,79,334)
	Net Increase / (Decrease) in Cash and Cash Equivalents (A+B+C)		(2,14,41,195)		(73,47,475)
	Opening Balance of Cash and Cash Equivalents		3,60,92,058		4,34,39,533
	Addition on Amalgamation		2,14,51,639		_
	Closing Balance of Cash and Cash Equivalents		3,61,02,503		3,60,92,058

As per our report of even date

For S. S. KOTHARI & CO.

Chartered Accountants

Firm Regn. No. 302034E

R.N. BARDHAN

Partner

Membership No.17270

Place: Kolkata

Date: 27th May 2016

On behalf of the Board

Dipak Kr. Banerjee

Chairman

B. K. Tulsyan

Chief Financial Officer

Managing Director

Sunil Jha

Manoj Agarwal

Company Secretary

Note 1: Significant Accounting Policies & Practices

a. Company Overview

One of the leading construction and Infrastructure Development Companies in India, Shristi Infrastructure Development Corporation Ltd. started commercial operation in 1990. Shristi Infrastructure Construction activities include construction of power plants, sub-stations, transmission lines, hotels, buildings etc.

b. Basis of Accounting:

The financial statements have been prepared in accordance with the Mandatory Accounting Standards prescribed under Section 133 of the Companies Act 2013 read together with the Companies (Accounts) Rules, 2014 and Companies (Accounting Standards) Amendment Rules 2016. The Financial Statements have been prepared under the historical cost convention on an accrual basis. The accounting policies have been consistently applied by the Company and are consistent with those used in the previous year.

c. a) Fixed Assets:

Fixed Assets are stated at cost of acquisition, other attributable expenditure less accumulated depreciation.

b) Development Rights

Development rights for land will be amortised in future years upon completion of the respective project.

d. Investments:

Investments are stated at cost inclusive of brokerage and stamp charges. Unquoted investments are valued at cost. Investments held/intended to be held for a period exceeding one year are classified as long-term investments. Provision for diminution in the value of Long Term Investments is made only if such a decline is other than temporary in the opinion of the Management.

e. Depreciation:

Depreciation on fixed assets is provided under Written down Value method using useful life prescribed in Schedule II to the Companies Act, 2013.

f. Impairment of Assets:

At each Balance Sheet date, the Company assesses whether there is any indication that assets may be impaired. If any such indication exists, the Company estimates the recoverable amount. If the carrying amount of the assets exceeds its recoverable amount, an impairment loss is recognized in the accounts to the extent the carrying amount exceeds the recoverable amount. The impairment loss recognized in prior accounting period is reversed if there has been a change in the estimate of recoverable amount.

g. Revenue Recognition:

Contract receipts are recognized under percentage completion method in respect of work contract business. Interest revenue is recognized on a time proportion basis taking into account the amount outstanding and the rate applicable. Claims are accounted for on acceptance by client or evidence of such acceptance.

h. Retirement Benefits:

- a) Gratuity liability and Compensated leave encashment to employees is accounted for on the basis of actuarial valuation using Projected Unit Credit Method.
- b) Company's Contributions to Provident are charged to Profit & Loss account in the year when the contributions to the respective funds are due.

i. Inventories:

Raw Materials are valued at weighted average cost and Work-in-Progress is valued at lower of cost and estimated net realizable value.

j. Borrowing Cost:

Borrowing Costs that are attributable to the acquisition and construction of qualifying asset are capitalized as part of the cost of the asset. Other borrowing costs are recognized as expense in the year of the expense.

k. Taxation:

- (a) Current Tax is provided on accessible income as per Income Tax Act, 1961. In accordance with the tax Regulation as applicable to the company.
- (b) Deferred tax Deferred tax charge or credit reflect the tax effect, of the timing differences between accounting income and taxable income for the period which are capable of being reversed in future. The deferred tax charge or credit and the corresponding deferred tax liabilities or assets are recognized using the tax rates that have been enacted or substantially enacted by the balance sheet date. Deferred taxes are recognized only to the extent there is reasonable certainty that the assets can be realized in future.

I. Contingent Liability:

Liabilities which are material and whose future outcome cannot be ascertained with reasonable certainty are treated as contingent and disclose as per note no. 25. The Company creates a provision when there is a present obligation as a result of past events and it is probable that there will be outflow of resources and a reliable estimate of the obligation can be made off the amount of the obligation. Contingent liabilities are not recognized but are disclosed in the notes to the financial statements. A disclosure for a contingent liability is made when there is a possible obligation or a present obligation that may, but probably will not, require an outflow of resources. When there is a possible obligation or a present obligation in respect of which the likelihood of outflow of resources is remote, no provision or disclosure is made.

(All Figures in ₹)

NOTE 2: Share Capital

Particulars	As at March 31, 2016	As at March 31, 2015
Authorised:		
30500000 (Previous Year 30500000) Equity Shares of ₹ 10 Each	30,50,00,000	30,50,00,000
Issued, Subscribed and Paid-up:		
22200000 Equity Shares of ₹ 10/- each fully paid -up	22,20,00,000	22,20,00,000
(Previous year 22200000 Equity Shares of ₹ 10/- Each fully paid up)	22,20,00,000	22,20,00,000

a) Rights, Preference, repayability and restriction, if any, on equity shares

All general rights applicable as per Companies Act

b) Reconciliation of number of Shares outstanding at the beginning and end of the year

Particulars	As at March 31, 2016		at March 31, 2016 As at March 31,	
raiticulais	Number	Value	Number	Value
As at the beginning of the year	22200000	22,20,00,000	22200000	22,20,00,000
As at the end of the year	22200000	22,20,00,000	22200000	22,20,00,000

c) Details of shareholders holding more than 5% shares in the Company

Name of the shareholder	As at March 31, 2016		As at March 31, 2015	
Name of the Shareholder	Number	Shareholding (%)	Number	Shareholding (%)
Equity shares of ₹ 10 each fully paid:				
Adishakti Commercial Private Limited	16538319	74.50	13148943	59.23
Kancham Enterprises Private Limited	2731800	12.31	-	_
Venkateshwar Vyawsay Private Limited	1978200	8.91	_	_
Adishakti Retail Private Limited	_	_	3080000	13.87
Opulent Venture Capital Trust	_	-	4800000	21.62

NOTE 3: Reserve & Surplus

Particulars	As at March 31, 2016	As at March 31, 2015
Special Reserve [In terms of Sec. 36(1)(viii) of the Income Tax Act,1961]	2,61,08,244	2,61,08,244
Capital Reseve		
As per Last Account	70,73,37,000	70,73,37,000
General Reserve		
As per Last Account	38,00,000	38,00,000
Addition on Amalgamation [Refer Note 40 ('c) 3]	2,89,85,83,862	_
Profit and Loss Account		
As per Last Account	7,62,84,356	6,10,54,392
Addition on Amalgamation [Refer Note 40 ('c) 3]	1,54,02,924	_
Transfer from Profit & Loss Account	2,63,14,494	2,24,95,125
Income Tax for Earlier Years Adjusted	-	27,387
Depreciation Charged to Retained Earnings	-	(6,12,698)
Proposed Dividend	-	(55,50,000)
Provision for Dividend Tax	_	(11,29,850)
	3,75,38,30,880	81,35,29,600

(All Figures in ₹)

Note 4: Long-Term Borrowings

Particulars	As at March 31, 2016	As at March 31, 2015
Secured Term Loans		
from Axis Bank Limited (Loan is secured by a first charge on all present and future moveable fixed assets, entire current assets together with 4.5 acres of land)	1,02,77,39,337	_
from ICICI Bank Limited (Sanctioned and availed for Joint Development Agreement and is pending creation of security)	50,00,00,000	_
from Srei Infrastructure Finance Limited (First Pari Passu charge by way of hypothecation of entire project assets and project receivables including stores, spares, tools and accessories)	45,00,00,000	_
Car Loan repayable after one year	12,28,842	_
	1,97,89,68,179	_

NOTE 5: Long-Term Provisions

Particulars	As at	As at	
Fai ticulais	March 31, 2016	March 31, 2015	
Provision for Gratuity	20,97,236	10,96,153	
Provision for Leave Encashment	20,14,825	10,36,231	
Provision for Dimunition in value of investment	17,55,522	17,55,522	
	58,67,583	38,87,906	

NOTE 6: Other Non- Current Liabilities

Particulars	As at March 31, 2016	As at March 31, 2015
Expenses Payable	10,703	_
Advance from Body Corporates	65,46,03,909	19,13,55,591
Security Deposit Received	1,62,26,41,664	_
	2,27,72,56,276	19,13,55,591

NOTE 7: Short Term Borrowings

Particulars	As at March 31, 2016	As at March 31, 2015
Secured Loan [Refer Note 32]		
Working Capital Loan from Banks	27,42,55,084	49,59,66,530
Overdraft Facility from Bank	15,00,79,178	_
Car Loan repayable within one year	7,95,509	_
Unsecured Loan		
Bodies Corporate	90,70,00,000	34,00,00,000
	1,33,21,29,771	83,59,66,530

Significant Accounting Policies and Notes to Financial Statements (Contd.) (All Figures in ₹)

NOTE 8: Short Term Provisions

Particulars	As at March 31, 2016	As at March 31, 2015
Provision for Gratuity	1,43,513	53,803
Provision for Leave Encashment	2,36,342	57,655
Provision for Dividend	-	55,50,000
Provision for Dividend Tax	-	11,29,850
Provision for Taxation	4,87,16,908	3,39,44,065
	4,90,96,763	4,07,35,373

NOTE 9: Other Current Liabilities

Particulars	As at March 31, 2016	As at March 31, 2015
Amounts to be credited to Investor Education & Protection Fund:		
Unclaimed Dividend	12,70,206	5,74,609
Interest Accrued and due	1,05,35,791	8,13,89,975
Income Received in Advance	1,83,36,161	25,60,65,571
Temporary OD	_	6,25,00,000
Other Liabilities	10,59,77,697	7,01,50,795
	13,61,19,855	47,06,80,950

NOTE 10- Fixed Assets

	Gross Block			Depreciation / Amortisation			Depreciation / Amortisation			Net I	Block		
Particulars	As on	Addition on	Addition	Sales/ Adjust-	As on	As on	Addition on	For the	Adjusted with	Sales/ Adjust-	As on	As on	As on
r di dicalais	01.04.2015	Amalgama-	during the	ments during	31.03.2016	01.04.2015	Amalgama-	year	Retained	ments during	31.03.2016	31.03.2016	31.03.2015
		tion	year	the year			tion		Earnings	the year			
1. Tangible Assets													
Land	_	1,22,42,54,017	50,00,000	-	1,22,92,54,017	_	_	_	_	_	_	1,22,92,54,017	_
Building	93,80,350	-	_	_	93,80,350	93,45,871	_	23,922	_	_	93,69,793	10,557	34,479
Plant & Machinery	1,02,67,384	40,00,000	_	-	1,42,67,384	79,26,958	2,06,332	11,33,889	-	_	92,67,179	50,00,205	23,40,427
Vehicles	52,39,815	41,78,258	14,82,197	29,84,245	79,16,025	45,62,820	15,45,916	11,02,051	_	27,07,504	45,03,283	34,12,742	6,76,995
Furniture & Fixture	45,88,913	30,42,805	49,052	_	76,80,770	33,12,446	13,69,387	8,47,445	_	_	55,29,278	21,51,492	12,76,467
Office Equipment	29,57,667	7,95,386	83,284	_	38,36,337	26,42,311	4,73,987	3,33,819	_	_	34,50,117	3,86,220	3,15,355
Computers & Acces-	79,18,509	4,06,202	68,350	_	83,93,061	75,07,096	3,26,187	63,853	_	_	78,97,136	4,95,925	4,11,413
sories													
	4,03,52,638	1,23,66,76,668	66,82,883	29,84,245	1,28,07,27,944	3,52,97,502	39,21,809	35,04,979	_	27,07,504	4,00,16,786	1,24,07,11,158	50,55,136
2. Development	72,00,00,000	4,31,89,590	-	-	76,31,89,590	-		-	-	-	-	76,31,89,590	72,00,00,000
Rights													
	72,00,00,000	4,31,89,590	_	-	76,31,89,590	_		-	-	_	-	76,31,89,591	72,00,00,000
Current Year	76,03,52,638	1,27,98,66,258	66,82,883	29,84,245	2,04,39,17,534	3,52,97,502		35,04,979	-	27,07,504	4,00,16,786	2,00,39,00,749	72,50,55,136
Previous Year	76,03,52,638	-	-	-	76,03,52,638	3,21,77,834	-	25,06,971	-	-	3,52,97,502	72,50,55,136	

Significant Accounting Policies and Notes to Financial Statements (Contd.) (All Figures in ₹)

NOTE 11: Non- Current Investments

Particulars	As at March 31, 2016	As at March 31, 2015
Equity Shares (Other Than Trade)		
(at cost fully paid up unless otherwise specified)		
In Subsidiaries		
Shristi Housing Development Limited 50220000 (P.Y. 50220000) Equity Shares of ₹ 10/- each fully paid up	-	27,00,000
Shristi Urban Infrastructure Development Limited 2999960 (P.Y. 2999960) Equity Shares of ₹ 10/- each fully paid up	2,99,99,600	-
Border Transport Infrastructure Development Limited 354500 (P.Y. 354500) Equity Shares of ₹ 10/- each fully paid up	2,87,90,000	-
East Kolkata Infrastructure Development Private Limited 100000 (P.Y. 100000) Equity Shares of ₹ 10/- each fully paid up	10,00,000	-
Kanchanjanga Integreted Infra. Development Private Limited 369700 (P.Y. 369700) Equity Shares of ₹ 10/- each fully paid up	36,97,000	-
Medinet Services Private Limited 30000 (P.Y. 30000) Equity Shares of ₹ 10/- each fully paid up	3,00,000	-
Shristi Udaipur Hotels and Resorts Private Limited 1950000 (P.Y. 1950000) Equity Shares of ₹ 10/- each fully paid up	1,95,00,000	-
Vipani Hotels & Resorts Private Limited 496000 (P.Y. 496000) Equity Shares of ₹ 10/- each fully paid up	27,80,080	-
Finetune Engineering Services Private Limited 2000000 (P.Y. 2000000) Equity Shares of ₹ 10/- each fully paid up	1,04,10,000	-
In Joint Ventures		
Bengal Shristi Infrastructure Development Limited 989800 (P.Y. 989800) Equity Shares of ₹ 10/- each fully paid up	1,23,13,00,000	-
TSCCF Shristi Infrastructure Development Limited 247500 (P.Y. 247500) Equity Shares of ₹ 10/- each fully paid up	24,75,000	-
Shristi Hotel Private Limited 59985000 (P.Y. 59985000) Equity Shares of ₹ 10/- each fully paid up Note: out of the above 59985000 shares 13831154 shares are pending transfer in the name of the Company	1,28,87,00,000	_
In Debentures		
247500 (P.Y. 247500) Optionally Convertible Debentures of TSCCF Shristi	24,75,000	_
Infrastructure Development Limited		
Others: QUOTED		
Sterling Guarantee & Finance Limited 15100 (P.Y. 15100) Equity Shares of ₹ 10/- each fully paid up	2,26,500	2,26,500
UNQUOTED		
Asian Health Care Services Limited 10500000 (P.Y. 2100000) Equity Shares of ₹ 10/- Each fully paid up	10,50,00,000	-
Note: out of the above 10500000 Shares 8400000 shares are pending transfer in the name of the Company		
Suasth Health Care (India) Private Limited 4000000 (P.Y. 4000000) Equity Shares of ₹ 10/- Each fully paid up	4,00,00,000	-

(All Figures in ₹)

Particulars	As at March 31, 2016	As at March 31, 2015
Telerama (India) Limited (in liquidation) 9500 (P.Y. 9500) Equity Shares of ₹ 10/- each fully paid up	1,09,022	1,09,022
Continental Commercial Company Limited 14200 (P.Y. 14200) Equity Shares of ₹ 100/- each fully paid up	14,20,000	14,20,000
Avarsekar Reality Private Limited 100 (P.Y. Nil) Equity Shares of ₹ 10/- each fully paid up	1,000	_
Vindhyachal Attivo Food Park Private Limited 15000 (P.Y. Nil) Equity Shares of ₹ 10/- each fully paid up	1,50,000	_
Net Investment	2,76,83,33,202	44,55,521

NOTE 12 : Long Term Loans & Advances

Particulars	As at March 31, 2016	As at March 31, 2015
Advances Recoverable in cash or in kind	81,33,39,620	_
	81,33,39,620	_

NOTE 13 : Inventory

(As taken, valued and certified by the management)

Particulars	As at March 31, 2016	As at March 31, 2015
Raw Materials	23,55,622	4,14,963
Work in Progress	1,54,55,56,895	1,76,22,504
	1,54,79,12,517	1,80,37,467

NOTE 14 : Trade Receivables

Particulars	As at March 31, 2016	As at March 31, 2015
Sundry Debtors		
Unsecured, Considered good:		
Debts over six months	-	47,74,32,216
Others	71,63,30,214	73,68,54,235
	71,63,30,214	1,21,42,86,452

NOTE 15 : Cash and Cash Equivalents

Particulars	As at March 31, 2016	As at March 31, 2015
Cash in Hand	6,16,537	5,58,447
Balance with Scheduled Banks :		
In Current Accounts	66,63,350	44,56,592
In Unclaimed Dividend Account	12,70,206	5,74,609
In Special Account (Relating to Public Deposit)	1,72,410	1,72,410
In Fixed Deposit Accounts	2,73,80,000	3,03,30,000
	3,61,02,503	3,60,92,058

Significant Accounting Policies and Notes to Financial Statements (Contd.) (All Figures in ₹)

NOTE 16: Short Term Loans and Advances

Particulars	As at March 31, 2016	As at March 31, 2015
Unsecured and Considered good:		
Advances recoverable in cash or in kind or for value to be received		
To Related Parties	1,43,00,50,293	72,15,80,126
To Others	73,63,81,438	20,67,96,426
Advance Income Tax including Tax Deducted at Source	9,94,16,305	6,29,09,255
Prepaid Expenses	1,05,288	1,09,094
Interest Accrued on Others	97,35,704	58,93,345
Security and Other Deposits:		
Others	17,000	17,000
	2,27,57,06,028	99,73,05,245

NOTE 17 : Revenue from Operations

Particulars	Year ended March 31, 2016	Year ended March 31, 2015
Income from Operations	1,23,35,94,612	1,04,31,83,437
Revenue from Real Estate Projects	34,85,42,636	69,76,465
	1,58,21,37,248	1,05,01,59,902

NOTE 18: Other Income

Particulars	Year ended March 31, 2016	Year ended March 31, 2015
Interest:		
Fixed Deposits	55,13,508	45,41,502
Profit on sale of Fixed Assets	43,258	_
Liability no longer required written back	33,01,751	22,349
Miscellaneous Receipts	3,46,28,630	1,90,40,484
	4,34,87,147	2,36,04,335

Note- 19 : (Increase)/Decrease In Stock

Particulars	Year ended March 31, 2016	Year ended March 31, 2015
Opening Stock:		
Work in Progress	1,76,22,504	2,42,77,605
Addition on Amalgamation	1,54,23,55,101	_
Less: Closing Stock:		
Work in Progress	(1,54,55,56,895)	(1,76,22,504)
	1,44,20,710	66,55,101

Significant Accounting Policies and Notes to Financial Statements (Contd.) (All Figures in ₹)

NOTE- 20 : Direct Project Expenses

Particulars	Year ended March 31, 2016	Year ended March 31, 2015
Opening Stock of Raw Materials	4,14,963	29,83,933
Addition on Amalgamation	48,24,551	_
Add : Purchases	42,32,34,763	24,91,03,269
Less : Closing Stock of Raw Materials	(23,55,622)	(4,14,963)
	42,61,18,655	25,16,72,239
Construction Expenses	49,68,53,035	53,11,48,556
Consumable and Fuel Expenses	39,36,158	24,36,178
Miscellaneous Site Expenses	19,14,549	41,89,257
	92,88,22,397	78,94,46,229

NOTE 21: Employee Benefit Expenses

Particulars	Year ended March 31, 2016	Year ended March 31, 2015
Salaries, Wages, Gratuity & Staff Cost	5,97,74,295	2,38,92,377
Staff Welfare	5,12,456	2,85,415
	6,02,86,751	2,41,77,792

NOTE 22 : Finance Cost

Particulars	Year ended March 31, 2016	Year ended March 31, 2015
Interest Expense	29,20,59,124	11,11,45,920
Bank Charges	4,98,55,906	13,69,082
Other Finance Charges	33,50,486	58,37,852
	34,52,65,516	11,83,52,854

NOTE 23 : Depreciation and Amortization Expenses

Particulars	As at March 31, 2016	As at March 31, 2015
Depreciation and Amortization	45,01,694	25,06,971
	45,01,694	25,06,971

NOTE 24 : Other Expenses

Particulars	As at March 31, 2016	As at March 31, 2015
Business Development Expenses	59,16,651	19,61,704
Consultancy, Professional Fees and Other Service Charges	3,02,19,064	1,04,28,214
Directors' Sitting Fees	28,62,000	31,09,000
Rent	21,50,734	8,78,312
Rates and Taxes	79,46,257	3,86,96,212
Electricity Charges	13,20,493	5,34,797
Insurance Cost	8,33,158	6,52,590
Printing and Stationery	6,95,168	8,03,315

(All Figures in ₹)

Particulars	As at March 31, 2016	As at March 31, 2015
Postage & Telephone Expenses	9,40,997	16,01,516
Travelling and Conveyance Expenses	1,83,10,828	1,25,92,483
Irrecoverable Debts/Loans and Advances written off	12,38,25,626	1,24,83,010
Repairs and Maintenance	27,75,975	27,23,133
Remuneration to Auditor:		
As Statutory Auditors	1,44,125	1,40,450
As Tax Audit Fees	28,625	28,090
Advertisement	47,41,177	9,92,284
Miscellaneous Expenses	3,13,79,037	1,37,79,902
	23,40,89,913	10,14,05,012

25. Contingent Liabilities

- (a) Bank Guarantee: Guarantees given by bank on behalf of the Company amounting to ₹23.00 Lakhs. (P.Y. ₹14.00 lakhs.)
- (b) Outstanding Guarantee: The Company has given guarantee for loans taken by other companies from Banks or financial institutions and outstanding amount as on 31st March 2016 is ₹ 34,802 Lakhs. (P.Y. ₹ 20,256 lakhs)
- **26.** There are no Micro, Small and Medium Enterprises, to whom the Company owes dues, which are outstanding for more than 45 days as at 31st March 2016. This information as required to be disclosed under the Micro, Small and Medium Enterprises Development Act, 2006 has been determined to the extent such parties have been identified on the basis of information available with the Company.

27. Related Party Transactions

The Company has transactions with the following related parties:

A. Key Management Personnel:

Sunil Jha : Managing Director

Hari Prasad Kanoria : Chief Mentor

Badri Kumar Tulsyan : Chief Financial Officer

Manoj Agarwal : Company Secretary

Summary of transactions with the above-related parties is as follows:

Nature of Transactions	Transactions for the year ended on 31st March 2016 (₹)	Transactions for the year ended on 31st March 2015 $(\centsymbol{\overline{\tau}})$
Remuneration to Key Management Personnel:		
Sunil Jha	80,00,000	71,63,054
Badri Kumar Tulsyan	40,65,396	30,19,396
Manoj Agarwal	19,51,032	16,36,104
Reimbursement of Expenses to:		
Chief Mentor	4,98,873	3,81,542

B. Subsidiary Company:

Shristi Urban Infrastructure Development Limited

Shristi Udaipur Hotels & Resorts Private Limited

Border Transport Infrastructure Development Limited

East Kolkata Infrastructure Development Private Limited

Kanchan Janga Integrated Infrastructure Development Private Limited

Medi-Net Services Private Limited

Finetune Engineering Services Private Limited

Vipani Hotels & Resorts Private Limited

C. Joint Ventures:

Bengal Shristi Infrastructure Development Limited

TSCCF Shristi Infrastructure Development Limited

Shristi Hotel Private Limited

D. Associates:

Suasth Health Care (India) Private Limited

Suasth Liver Centre Private Limited

Transactions with above companies are as below:

Nature of Transactions	Balance as on 1st April 2015 (₹)	Received during the year (₹)	Paid during the year (₹)	Balance as on 31st March 2016 (₹)
SUBSIDIARIES:				
Shristi Urban Infrastructure Development Limited				
Investment in Shares	29,999,600	_	_	29,999,600
Short Term Advance	32,715,442	_	4,909,355	37,624,797
Shristi Udaipur Hotels & Resorts Private Limited				
Investment in Shares	19,500,000	_	_	19,500,000
Mobilisation Advance Received	137,130,679	_	_	137,130,679
Short Term Advance	306,460,217	_	2,747,692	309,207,909
Kanchan Janga Integrated Infrastructure Dev. Pvt. Ltd.				
Investment in Shares	3,697,000	_	_	3,697,000
Short Term Advance	9,119,763	_	25,466,587	34,586,350
Border Transport Infrastructure Development Limited				
Investment in Shares	28,790,000	_	_	28,790,000
East Kolkata Infrastructure Development Private Limited				
Investment in Shares	1,000,000	_	_	1,000,000
Medinet Services Private Limited				
Investment in Shares	300,000	_	_	300,000
Short Term Advance	29,481,855	_	8,275	29,490,130
Finetune Engineering Services Private Limited				
Investment in Shares	10,410,000	_	_	10,410,000
Short Term Advance	13,703	19,291	5,588	-
Vipani Hotels & Resorts Private Limited				
Investment in Shares	2,780,080		_	2,780,080
Short Term Advance	4,247,258	821,500	35,000	3,460,758

(All Figures in ₹)

			`	All Figures III ()
Nature of Transactions	Balance as on 1st April	Received during the	Paid during the year	Balance as on 31st March
	2015 (₹)	year (₹)	(₹)	2016 (₹)
JOINT VENTURES:				
Shristi Hotel Private Limited				
Investment in Shares	1,288,700,000	_	_	1,288,700,000
Sundry Debtors	(248,132,405)	162,556,631	553,007,506	142,318,470
Security Deposit Received	120,000,000	_	_	120,000,000
Bengal Shristi Infrastructure Development Limited				
Investment in Shares	1,231,300,000	_	_	1,231,300,000
Short Term Advance	356,897,535	23,321,404	154,204,604	487,780,735
TSCCF Shristi Infrastructure Development Limited				
Investment in Shares	2,475,000	_	_	2,475,000
Investment in Debentures	2,475,000	_	_	2,475,000
ASSOCIATES:				
Suasth Health Care (India) Private Limited				
Investment in Shares	40,000,000	_	_	40,000,000
Short Term Advance	377,705,888	_	146,193,726	523,899,614
KEY MANAGEMENT PERSONNEL:				
Sunil Jha				
Short term Advance	5,100,000	1,300,000	200,000	4,000,000

^{28.} The contract income & other income have been accounted for inclusive of tax deducted at source ₹ 1,15,85,018/- (P.Y. ₹ 2,15,02,773/-).

29. Expenditure in Foreign Currency:

Particulars	During 2015 - 16 (₹)	During 2014 - 15 (₹)
Travelling Expenses	23,59,492/-	22,96,876/-

- **30.** Deferred Tax has been recognized as per AS 22 in respect of timing difference relating to accumulated depreciation and 43B items, which is capable of being reversed in future.
- **31.** Keeping in view the nature of operations of the Company, the requirements for quantitative details are not applicable to construction business and accordingly not furnished.
- **32.** a) Cash Credit Accounts with UCO Bank, Indian Bank, Oriental Bank of Commerce, Yes Bank, and Axis Bank Ltd are collaterally secured by mortgage of land with Corporate & Personal Guarantee belonging to third party.
 - b) Overdraft facility sanctioned for working capital purposes is secured by way of second / subservient charge over the current assets of the Company.
 - c) Car Loan from Bank is secured against the car purchased from the loan.

33. Earnings Per Share (EPS):

Particulars	2015-2016	2014-2015
Net profit after tax as per profit and loss account (₹)	26,314,495	22,495,125
Number of Shares	22200000	22200000
Basic and Diluted Earnings Per Share (₹)	1.19	1.01
Face Value per Equity Share (₹)	10	10

The basic Earnings Per Share ('EPS') is computed by dividing the net profit after tax for the year by the weighted average number of equity shares outstanding during the year. For the purpose of calculating diluted earnings per share, net profit after tax for the year and the weighted average number of shares outstanding during the year are adjusted for the effects of all dilutive potential equity shares. The dilutive potential equity shares are deemed converted as of the beginning of the period, unless they have been issued at a later date. The diluted potential equity shares have been adjusted for the proceeds receivable had the shares been actually issued at \ fair value (i.e. the average market value of the outstanding shares). In computing dilutive earnings per share, only potential equity shares that are dilutive and that reduce profit / loss per share are included.

34. Segment wise details as required by AS-17 of "Segment Reporting" notified by the Central Government under the Companies (Accounts) Rules, 2014 and Companies (Accounting Standards) Amendment Rules 2016 is as under:

Particulars		Year Ended 31st March 2016 Audited (₹ Lakhs)	Year Ended 31st March 2015 Audited (₹ Lakhs)
1.	Segment Revenue		
	a) Construction & Allied Services	12,376	10,432
	b) Infrastructure Development & Real Estate	3,445	70
	Total Income from Operations	15,821	10,502
	Add: Un-allocable Income	435	236
	Total Income	16,256	10,738
2.	Segment Results		
	a) Construction & Allied Services	2,837	1,489
	b) Infrastructure Development & Real Estate	998	7
	Total Profit Before Interest and Tax	3,835	1,496
	Less: Interest	3,453	1,184
	Total Profit Before Tax	382	312
3.	Capital Employed		
	(Segment Assets-Segment Liabilities)		
	a) Construction & Allied Services	5,177	6,906
	b) Infrastructure Development & Real Estate	34,581	3,449
	Total	39,758	10,355

- **35.** a) The disclosures required under Accounting Standard 15 "Employee Benefits" notified in the Companies (Accounting Standard) Rules 2006, are given below:
 - Contribution to Defined Contribution Plan, recognized are charged off for the year are as Employer's Contribution to Provident Fund ₹ 16,32,554/- (P.Y. ₹ 8,30,210/-) and Employer's Contribution to ESI ₹ 53,375/- (P.Y. ₹ 39,651/-)
 - b) The Company has a defined benefit gratuity plan. Every employee who has completed five years or more of service gets a gratuity on departure at 15 days last drawn salary for each completed year of service. The scheme is not funded with any insurance company.

The following tables summarize the components of net benefit expenses recognized in the Statement of Profit & Loss and the funded status and amounts recognized in the balance sheet for the respective plan.

SI No	Particulars	Gratuity (₹)		Leave end (₹	
		2015-16	2014-15	2015-16	2014-15
(i)	Net Employee Expense/Benefit				
	Current Service Cost	5,56,655	2,59,671	5,54,890	2,52,353

SI No	Particulars		Gratuity (₹)		cashment ₹)
	Interest cost on Benefit Obligation	89,876	92,440	90,293	81,092
	Net Actuarial (gains)/loss recognized in the period	15,94,218	(3,63,199)	16,32,134	(1,72,973)
	Total Employer Expense	22,40,749	(11,088)	22,77,317	1,60,472
(ii)	Actual Return on Plan Assets	_	_	_	_
(iii)	Movement in Benefit Liability				
	Opening Defined Benefit Obligation	11,49,956	11,61,044	10,93,886	9,33,414
	Interest Cost	89,876	92,440	90,293	81,092
	Current Service Cost	5,56,655	2,59,671	5,54,890	2,52,353
	Actuarial (gains)/losses on obligation	4,44,262	(3,63,199)	5,38,248	(1,72,973)
	Benefits paid	-	-	(26,150)	-
	Closing Benefit Obligation	22,40,749	11,49,956	22,51,167	10,93,886
(iv)	The Principal actuarial assumptions are as follows:				
	Discount rates	8.00%	8.00%	8.00%	8.00%
	Salary increase	6.00%	5.00%	6.00%	5.00%
	Withdrawal rates	Varying between	Varying between	Varying between	Varying between
		•	8% per annum to	•	
		•	· ·	*	1% per annum,
			, ,	, ,	depending on
		_	duration and age	_	_
		or the employees	of the employees	or the employees	or the employees

36. Contract Receipt includes unbilled revenue and value of Materials sold to sub-contractors.

37. Derivative Transaction:

There is no derivative transaction of the Company during the year.

38. Capital expenditure - Contingent & Commitment:

There is no commitment by the Company towards capital expenditure and no contingent liabilities arise on this account.

39. Use of Estimates and Judgment:

The Company has not made any estimate or made use of any judgment while recording transactions of the Company.

- 40 (a) Pursuant to scheme of amalgamation between the Company (Transferee Company) and Shristi Housing Development Limited, Vitthal Hospitality Private Limited and Vivekananda Skyroad Limited (herein after refer to as Transferor Companies) as approved by the Hon'ble Calcutta High Court on 16th February 2016 the Transferor Companies stand amalgamated with the Transferee Company. Consequently all the properties, rights and powers of the Transferor Companies with effect from the Appointed Date (1st January, 2015) transferred to and vest in the Transferee Company & all the estate & interest of the Transferor Companies. Also all the debt liabilities, duties and obligations of the Transferor Companies from the said appointed date transferred to the Transferee Company and become the debt liabilities, duties and obligation of the Transferee Company.
 - (b) The effective date of Amalgamation for accounting purposes is 31st March 2016.
 - (c) The amalgamation has been accounted for under "Pooling and Interest method" as prescribed by the accounting standard, AS-14 "Accounting of Amalgamation" in accordance to which;
 - 1. The assets and liabilities of the transferor companies have been incorporated In the Financial Statement of the

Transferee Company with effect from the appointed date.

- 2. In terms of the said scheme of Amalgamation all shares held by the Transferee Company in the share capital of Shristi Housing Development Limited and all shares held by Shristi Housing Development Limited in the share capital of Vitthal Hospitality Private Limited and Vivekananda Skyroad Limited shall stand cancelled, upon the scheme becoming effective. Accordingly in lieu thereof no allotment of any new share or any payment is made to any person.
- 3. Details of Summarised Values of assets and liabilities of Shristi Housing Development Limited, Vitthal Hospitality Private Limited and Vivekananda Skyroad Limited as acquired pursuant to the scheme and the treatment of the difference between the net assets acquired and the cost of investments held by the Company are as under:-

Particulars	Appointed date 1st January 2015 (₹)
Fixed Assets (Net)	1,288,651,001
Inventories	1,472,656,084
Investments	2,545,865,680
Current and Non-Current Assets	2,024,663,043
Cash and Bank Balances	24,303,274
Total Assets	7,356,139,081
Loans	1,899,639,903
Current and Non-Current Liabilities	2,539,812,392
Total Liabilities	4,439,452,295
Net Assets Acquired	2,916,686,786
Less: Value of Investments held by the Company	2,700,000
Balance adjusted against reserves	2,913,986,786
Details of Amount adjusted against reserves	
General Reserve Taken over	2,898,583,862
Statement of Profit and Loss account Taken over 15,402,924	
TOTAL	2,913,986,786

41. Previous year figures have been rearranged and regrouped, wherever considered necessary. Current year figures includes amount taken over on Amalgamation of the Transferor Companies and hence not strictly comparable with the previous year's figures.

On behalf of the Board

As per our report of even date

For **S. S. KOTHARI & CO.**

Chartered Accountants

R.N. BARDHAN

Partner

Membership No.17270

Place: Kolkata B. K. Tulsyan Manoj Agarwal
Date: 27th May 2016 Chief Financial Officer Company Secretary

80

Independent Auditors' Report

To the Members of Shristi Infrastructure Development Corporation Limited Report on the Consolidated Financial Statements

We have audited the consolidated financial statements of Shristi Infrastructure Development Corporation Limited ("the Holding Company") and its subsidiaries, its associates and jointly controlled entities (the Holding Company and its subsidiaries, associates and jointly controlled entities together referred to as "the Group"), which comprise the Balance Sheet as at 31st March 2016, the consolidated statement of Profit and Loss and the consolidated Cash Flow Statement for the year then ended, and a summary of significant accounting policies and other explanatory information (here in after referred to as "the consolidated financial statements").

Management's Responsibility for the Consolidated Financial Statements

The Holding Company's Board of Directors is responsible for the matters stated in Section 134(5) of the Companies Act, 2013 ("the Act") with respect to the preparation of these consolidated financial statements that give a true and fair view of the financial position, financial performance and consolidated cash flows of the group in accordance with the accounting principles generally accepted in India, including the Accounting Standards specified under Section 133 of the Act, read with Rule 7 of the Companies (Accounts) Rules, 2014 and Companies (Accounting Standards) Amendment Rules, 2016. This responsibility also includes maintenance of adequate accounting records in accordance with the provisions of the Act for safeguarding the assets of the Group and for preventing and detecting frauds and other irregularities; selection and application of appropriate accounting policies; making judgments and estimates that are reasonable and prudent; and design, implementation and maintenance of adequate internal financial controls, that were operating effectively for ensuring the accuracy and completeness of the accounting records, relevant to the preparation and presentation of the consolidated financial statements that give a true and fair view and are free from material misstatement, whether due to fraud or error.

Auditor's Responsibility

Our responsibility is to express an opinion on these consolidated financial statements based on our audit. We have taken into account the provisions of the Act, the accounting and auditing standards and matters which are required to be included in the audit report under the provisions of the Act and the Rules made there under.

We conducted our audit in accordance with the Standards on Auditing specified under Section 143(10) of the Act. Those Standards require that we comply with ethical requirements and plan and perform the audit to obtain reasonable assurance about whether the consolidated financial statements are free from material misstatement.

An audit involves performing procedures to obtain audit evidence about the amounts and the disclosures in the consolidated financial statements. The procedures selected depend on the auditor's judgment, including the assessment of the risks of material misstatement of the consolidated financial statements, whether due to fraud or error. In making those risk assessments, the auditor considers internal financial control relevant to the Group's preparation of the consolidated financial statements that give a true and fair view in order to design audit procedures that are appropriate in the circumstances. An audit also includes evaluating the appropriateness of the accounting policies used and the reasonableness of the accounting estimates made by the Group's Directors, as well as evaluating the overall presentation of the consolidated financial statements.

We believe that the audit evidence we have obtained is sufficient and appropriate to provide a basis for our audit opinion on the consolidated financial statements.

Opinion

In our opinion and to the best of our information and according to the explanations given to us, the aforesaid consolidated financial statements give the information required by the Act in the manner so required and give a true and fair view in conformity with the accounting principles generally accepted in India, of the state of affairs of the Group as at 31st March 2016 and its profit and its cash flows for the year ended on that date.

Report on Other Legal and Regulatory Requirements

- 1. As required by section 143 (3) of the Act, we report that:
 - (a) we have sought and obtained all the information and explanations which to the best of our knowledge and belief were necessary for the purpose of our audit;

Shristi Infrastructure Development Corporation Limited

- (b) In our opinion, proper books of account as required by law have been kept by the Group so far as it appears from our examination of those books;
- (c) The Consolidated Balance Sheet, the Consolidated Statement of Profit and Loss and the Consolidated Cash Flow, dealt with by this report are in agreement with the books of account maintained for the purpose of preparation of the Consolidated Financial Statements;
- (d) In our opinion, the aforesaid consolidated financial statement comply with the Accounting Standards specified under Section 133 of the Act read with Rule 7 of the Companies (Accounts) Rules, 2014 and Companies (Accounting Standards) Amendment Rules, 2016;
- (e) On the basis of written representations received from the Directors of the Holding Company as at 31st March 2016 taken on record by the Board of Directors of the Holding Company and the reports of the auditors of the subsidiaries companies, associates and jointly controlled entities, none of the Directors of the Holding Company as on 31st March 2016 are disqualified from being appointed as a director in terms of Section 164(2) of the Act; and
- (f) with respect to the adequacy of the internal financial controls over financial reporting of the Group and the operating effectiveness of such controls, refer to our separate report in "Annexure"; and
- (g) With respect to the other matters to be included in the Auditor's report in accordance with Rule 11 of the Companies (Audit and Auditors) Rules, 2014, in our opinion and to the best of our information and according to the explanations given to us:
 - i. The Group does not have any pending litigations which would impact the financial position;
 - ii. The Group did not have any long-term contracts including derivative contracts for which there were any material foreseeable losses; and
 - iii. There has been no delay in transferring amounts required to be transferred to Investor Education and Protection Fund by the Company.

For **S. S. Kothari & Co.** *Chartered Accountants* Firm's Regn. No.302034E

R. N. Bardhan
Partner
Membership No. 017270

Place: Kolkata Dated: 27th May 2016

Annexure to the Independent Auditors' Report

(Referred to in paragraph 2(f) under the heading "Report on Other Legal and Regulatory Requirements of our report of even date to the members of Shristi Infrastructure Development Corporation Limited on the consolidated financial statements for the year ended 31st March, 2016)

Report on the Internal Financial Controls under Clause (i) of Sub-section 3 of Section 143 of the Companies Act, 2013 ("the Act")

We have audited the internal financial controls over financial reporting of Shristi Infrastructure Development Corporation Limited Group for the year ended on that date.

Management's Responsibility for Internal Financial Controls

The Group's management is responsible for establishing and maintaining internal financial controls based on the internal control over financial reporting criteria established by the Group considering the essential components of internal control stated in the Guidance Note on Audit of Internal Financial Controls over Financial Reporting issued by the Institute of Chartered Accountants of India ('ICAI'). These responsibilities include the design, implementation and maintenance of adequate internal financial controls that were operating effectively for ensuring the orderly and efficient conduct of its business, including adherence to group's policies, the safeguarding of its assets, the prevention and detection of frauds and errors, the accuracy and completeness of the accounting records, and the timely preparation of reliable financial information, as required under the Companies Act, 2013.

Auditors' Responsibility

Our responsibility is to express an opinion on the Group's internal financial controls over financial reporting based on our audit. We conducted our audit in accordance with the Guidance Note on Audit of Internal Financial Controls over Financial Reporting (the "Guidance Note") and the Standards on Auditing, issued by ICAI and deemed to be prescribed under section 143(10) of the Companies Act, 2013, to the extent applicable to an audit of internal financial controls, both applicable to an audit of Internal Financial Controls and, both issued by the Institute of Chartered Accountants of India. Those Standards and the Guidance Note require that we comply with ethical requirements and plan and perform the audit to obtain reasonable assurance about whether adequate internal financial controls over financial reporting was established and maintained and if such controls operated effectively in all material respects.

Our audit involves performing procedures to obtain audit evidence about the adequacy of the internal financial controls system over financial reporting and their operating effectiveness. Our audit of internal financial controls over financial reporting included obtaining an understanding of internal financial controls over financial reporting, assessing the risk that a material weakness exists, and testing and evaluating the design and operating effectiveness of internal control based on the assessed risk. The procedures selected depend on the auditor's judgment, including the assessment of the risks of material misstatement of the consolidated financial statements, whether due to fraud or error.

We believe that the audit evidence we have obtained is sufficient and appropriate to provide a basis for our audit opinion on the Group's internal financial controls system over financial reporting.

Meaning of Internal Financial Controls over Financial Reporting

A group's internal financial control over financial reporting is a process designed to provide reasonable assurance regarding the reliability of financial reporting and the preparation of consolidated financial statements for external purposes in accordance with generally accepted accounting principles. A group's internal financial control over financial reporting includes those policies and procedures that (1) pertain to the maintenance of records that, in reasonable detail, accurately and fairly reflect the transactions and dispositions of the assets of the group; (2) provide reasonable assurance that transactions are recorded as necessary to permit preparation of consolidated financial statements in accordance with generally accepted accounting principles, and that receipts and expenditures of the group are being made only in accordance with authorizations of management and directors of the group; and (3) provide reasonable assurance regarding prevention or timely detection of unauthorized acquisition, use, or disposition of the group's assets that could have a material effect on the consolidated financial statements.

Shristi Infrastructure Development Corporation Limited

Inherent Limitations of Internal Financial Controls Over Financial Reporting

Because of the inherent limitations of internal financial controls over financial reporting, including the possibility of collusion or improper management override of controls, material misstatements due to error or fraud may occur and not be detected. Also, projections of any evaluation of the internal financial controls over financial reporting to future periods are subject to the risk that the internal financial control over financial reporting may become inadequate because of changes in conditions, or that the degree of compliance with the policies or procedures may deteriorate.

Opinion

In our opinion, the Group has, in all material respects, an adequate internal financial controls system over financial reporting and such internal financial controls over financial reporting were operating effectively as at 31 March 2016, based on the internal control over financial reporting criteria established by the Group considering the essential components of internal control stated in the Guidance Note on Audit of Internal Financial Controls Over Financial Reporting issued by the Institute of Chartered Accountants of India.

For **S. S. Kothari & Co.** Chartered Accountants Firm's Regn. No.302034E

R. N. Bardhan
Partner
Membership No. 017270

Place: Kolkata Dated: 27th May 2016

Consolidated Balance Sheet as at March 31, 2016

(All Figures in ₹)

	Particulars	Note No.	As at March 31, 2016	As at March 31, 2015
ī.	EQUITY & LIABILITIES			ĺ
	(1) Shareholders' Funds			
	(a) Share Capital	2	22,20,00,000	22,20,00,000
	(b) Reserve and Surplus	3	3,99,53,31,040	3,97,49,95,219
	(2) Non-Current Liabilities			
	(a) Long Term Borrowings	4	3,90,80,10,835	3,31,05,24,521
	(b) Long Term Provisions	5	1,39,77,187	1,20,91,385
	(c) Other Non Current Liabilities	6	2,28,87,16,205	86,77,30,518
	(3) Minority Interest		2,15,06,519	2,15,45,065
	(5) Current Liabilities			
	(a) Short Term Borrowings	7	1,33,21,29,771	1,05,49,71,149
	(b) Trade Payables		63,81,13,662	67,37,28,257
	(c) Short Term Provisions	8	5,44,37,521	4,77,07,460
	(d) Other Current Liabilities	9	68,49,27,698	1,46,15,33,828
	TOTAL		13,15,91,50,438	11,64,68,27,402
II.	ASSETS			
	(1) Non-Current Assets			
	(a) Fixed Assets			
	(i)Tangible Assets	10.1	1,36,48,09,302	1,36,79,02,121
	(ii) Intangible Assets	10.2	1,61,300	5,06,519
	(III) Development Rights	10.3	90,83,93,244	90,83,93,243
	(IV) Capital Work-In-Progress	10.4	2,03,72,96,092	1,54,58,88,954
	(b) Non-Current Investments	11	2,20,93,79,745	2,12,59,94,357
	(c) Deferred Tax Assets (net)		16,64,516	16,85,129
	(d) Long Term Loans and Advances	12	1,08,78,94,295	28,19,46,626
	(e) Other Non-Current Assets	13	4,30,143	3,79,52,195
	(2) Current Assets			
	(a) Inventories	14	2,77,97,34,302	2,81,01,30,100
	(b) Trade Receivables	15	92,70,42,438	67,03,74,512
	(c) Cash and Cash Equivalents	16	8,40,64,474	13,84,34,562
	(d) Short Term Loans and Advances	17	1,75,82,80,587	1,75,76,19,084
	TOTAL		13,15,91,50,438	11,64,68,27,402
	Significant Accounting Policies	1		

The accompanying notes are an integral part of the financial statements

As per our report of even date

For **S. S. KOTHARI & CO.**

Chartered Accountants

Firm Regn. No. 302034E

R.N. BARDHAN

Partner

Membership No.17270

Place: Kolkata Date: 27th May 2016 On behalf of the Board

Dipak Kr. Banerjee

Sunil Jha

Chairman

Managing Director

B. K. Tulsyan *Chief Financial Officer*

Manoj Agarwal Company Secretary

Consolidated Statement of Profit & Loss for the year ended March 31, 2016

(All Figures in ₹)

				(All Figures III V
Part	culars	Note No.	Year ended March 31, 2016	Year ended March 31, 2015
III.	INCOME			
	Revenue from Operations	18	1,97,49,29,811	1,54,09,42,216
	Other Income	19	6,57,36,595	4,17,22,843
	Total Revenue		2,04,06,66,406	1,58,26,65,059
IV.	EXPENSES			
	(Increase)/Decrease in Stock	20	2,75,11,907	(37,74,78,944)
	Direct Project Expenses	21	1,03,20,53,484	1,16,33,62,796
	Employee Benefit Expenses	22	12,29,95,598	11,05,05,143
	Finance Cost	23	54,50,77,914	45,54,76,247
	Depreciation and Amortization Expenses	24	1,04,31,966	91,04,979
	Other Expenses	25	26,57,86,298	18,48,86,615
	Total Expenses		2,00,38,57,167	1,54,58,56,836
V.	PROFIT/(LOSS) BEFORE EXCEPTIONAL AND EXTRAORDINARY ITEMS AND TAX	(III- IV)	3,68,09,239	3,68,08,223
VI.	EXCEPTIONAL ITEMS			
VII.	PROFIT BEFORE EXTRAORDINARY ITEMS AND TAX	(V- VI)	3,68,09,239	3,68,08,223
VIII.	EXTRAORDINARY ITEMS		96,198	
IX.	PROFIT BEFORE TAX	(VII- VIII)	3,67,13,041	3,68,08,223
Χ.	TAX EXPENSE:			
	- Current Tax		1,42,35,996	1,28,81,383
	– Income Tax for earlier years		23,069	1,05,226
	- Deferred Tax		(2,52,034)	(18,64,408)
XI.	PROFIT/(LOSS) OF THE PERIOD FROM CONTINUING OPERATION AFTER TAX	(IX- X)	2,27,06,010	2,56,86,022
XII.	TRANSFERRED TO MINORITY SHAREHOLDERS		32,491	22,007
XIII.	PROFIT/(LOSS) FOR THE PERIOD	(XI - XII)	2,26,73,520	2,56,64,016
XIV.	EARNING PER EQUITY SHARE (FACE VALUE of ₹ 10 EACH)			
	(1) Basic		1.02	1.16
	(2) Diluted		1.02	1.16
Signi	ficant Accounting Policies	1		

The accompanying notes are an integral part of the financial statements

As per our report of even date

For S. S. KOTHARI & CO.

Chartered Accountants

Firm Regn. No. 302034E

R.N. BARDHAN

Partner

Membership No.17270

Place: Kolkata Date: 27th May 2016 On behalf of the Board

Dipak Kr. Banerjee

Sunil Jha

Chairman

Managing Director

B. K. Tulsyan *Chief Financial Officer*

Manoj Agarwal
Company Secretary

86

Consolidated Cash Flow Statement for the year ended March 31, 2016

(All Figures in ₹)

	Year ended Year ended				
Pa	rticulars		31st March 2016		enaea rch 2015
Α.	CASH FLOW FROM OPERATING ACTIVITIES				
	Net Profit Before Tax and Extraordinary Items		3,68,09,239		3,68,08,223
	Adjusted for:				
	Depreciation and Amortisation	1,04,31,966		91,04,979	
	Profit on Sale of Fixed Asset	(65,500)		_	
	Liabilities no longer required written back	(34,11,275)		(22,349)	
	Consolidation Adjustments	(4,36,83,017)		(2,98,69,846)	
	Interest Expense	49,17,68,186		43,15,38,316	
	Interest Income	(73,53,128)	44,76,87,231	(1,46,25,441)	39,61,25,660
	Operating Profit Before Working Capital Changes		48,44,96,470		43,29,33,883
	Adjusted for :				
	(Increase)/ Decrease in Trade Receivables	(25,66,67,926)		8,00,57,943	
	(Increase)/ Decrease in Inventories	3,03,95,798		(37,70,71,552)	
	(Increase)/ Decrease in Short Term Loans & Advances	5,82,84,138		37,12,62,755	
	(Increase)/ Decrease in Long Term Loans & Advances	(80,59,47,669)		(2,40,24,408)	
	(Increase)/ Decrease in Other Non- Current Assets	3,75,39,978		83,55,443	
	Increase / (Decrease) in Trade Payables	(3,22,03,320)		20,52,16,948	
	Increase / (Decrease) in Short Term Provisions	2,83,863		(2,77,526)	
	Increase / (Decrease) in Long Term Provisions	18,85,803		13,44,220	
	Increase / (Decrease) in Other Current and Non Current Liabilities	72,79,82,835	(23,84,46,500)	(50,66,31,179)	(24,17,67,357)
	Cash generated from operations		24,60,49,970		19,11,66,526
	Taxes Paid		(1,58,47,444)		(2,90,77,448)
	Net Cash Flow from Operating Activities		23,02,02,526		16,20,89,078
В.	CASH FLOW FROM INVESTING ACTIVITIES				
	Purchase of Fixed Assets	(49,77,48,170)		(62,86,63,058)	
	Purchase of Investments	(8,41,34,480)		(13,47,02,270)	
	Interest Received	47,16,418		1,22,97,048	
	Net Cash Flow from Investing Activities		(57,71,66,232)		(75,10,68,280)

Consolidated Cash Flow Statement for the year ended March 31, 2016

(All Figures in ₹)

Particulars		Year ended 31st March 2016		Year ended 31st March 2015	
C.	CASH FLOW FROM FINANCING ACTIVITIES				
	Receipt of Borrowings	87,46,44,935		75,07,61,120	
	Interest Paid	(57,60,67,062)		(31,99,31,084)	
	Dividend Paid	(48,54,403)		(66,09,729)	
	Dividend Tax Paid	(11,29,850)		(11,33,489)	
	Net Cash Flow from Financing Activities		29,25,93,620		42,30,86,818
	Net Increase / (Decrease) in Cash and Cash Equivalents (A+B+C)		(5,43,70,086)		(16,58,92,384)
	Opening Balance of Cash and Cash Equivalents		13,84,34,562		30,43,26,946
	Closing Balance of Cash and Cash Equivalents		8,40,64,474		13,84,34,562

On behalf of the Board

As per our report of even date

For S. S. KOTHARI & CO.

Chartered Accountants

R.N. BARDHAN

Partner

Membership No.17270

Place: Kolkata

B. K. Tulsyan

Manoj Agarwal

Chief Financial Officer

Company Secretary

Consolidated Significant Accounting Policies and Notes to Financial Statements

Note 1: CONSOLIDATED SIGNIFICANT ACCOUNTING POLICIES

(i) Basis of Accounting

The financial statements have been prepared in accordance with the Mandatory Accounting Standards prescribed under Section 133 of the Companies Act 2013 read together with the Companies (Accounts) Rules, 2014, and Companies (Accounting Standards) Amendment Rules 2016. The Financial Statements have been prepared under the historical cost convention on an accrual basis. The accounting policies have been consistently applied by the Company and are consistent with those used in the previous year.

(ii) Principles of Consolidation

The Consolidated Financial Statements have been prepared in accordance with the principles and procedures required for the preparation of Consolidated Financial Statements as laid down under the Accounting Standard (AS-21) Consolidated Financial Statements & Accounting Standard (AS-27) Financial Reporting of Interests in Joint Ventures as per The Companies (Accounting Standard) Rules, 2006:

- (a) The Financial Statements of the Holding Company and its subsidiaries have been combined on line by line basis by adding together like items of Assets, Liabilities, Income and Expenses excluding intra-group balances and transactions resulting in to unrealized profits or losses.
- (b) The financial statements of the Joint Ventures have been consolidated using the proportionate consolidation method.
- (c) The effect of intra group transactions between Shristi Infrastructure Development Corporation Limited and its subsidiaries is eliminated in consolidation.
- (d) Regarding Investments in subsidiaries, minority interest in the net assets of consolidated subsidiary consist of:
 - I The amount of equity attributable to minorities at the date of which Investment in the subsidiary is made.
 - II The minority's share of movements in equity since the date of the parent subsidiary relationship came into existence.
 - III Minority interest's share of net profit for the year of consolidated subsidiary is identified and adjusted against profit after tax of the group.
- (e) Uniform accounting policies for like transactions and other events in similar circumstances have been adopted and presented to the extent possible, in the same manner as the parent Company's separate financial statements.
- (f) Investments, i.e., long-term investments, in subsidiaries and joint ventures companies are valued at cost. Provision for diminution in value, other than temporary, is considered wherever necessary on an individual basis.

Consolidated Significant Accounting Policies and Notes to Financial Statements (Contd.) (All Figures in ₹)

NOTE 2: Share Capital

As at

March 31, 2016	March 31, 2015
30,50,00,000	30,50,00,000
	_
22,20,00,000	22,20,00,000
22,20,00,000	22,20,00,000
	30,50,00,000

a) Rights, Preference, repayability and restriction, if any, on equity shares

All general rights applicable as per Companies Act

As at

b) Reconciliation of number of Shares outstanding at the beginning and end of the year

Particulars	As at Ma	rch 31, 2016	As at March 31, 2015	
raiticulais	Number	Value	Number	Value
As at the beginning of the year	22200000	22,20,00,000	22200000	22,20,00,000
As at the end of the year	22200000	22,20,00,000	22200000	22,20,00,000

c) Details of shareholders holding more than 5% shares in the Company

Name of the shareholder	As at Ma	arch 31, 2016	As at March 31, 2015	
Name of the Shareholder	Number	Shareholding (%)	Number	Shareholding (%)
Equity shares of ₹ 10 each fully paid:				
Adishakti Commercial Private Limited	16538319	74.50	13148943	59.23
Kancham Enterprises Private Limited	2731800	12.31	_	_
Venkateshwar Vyawsay Private Limited	1978200	8.91	_	_
Adishakti Retail Private Limited	-	-	3080000	13.87
Opulent Venture Capital Trust	-	_	4800000	21.62

NOTE 3: Reserve & Surplus

Particulars	As at March 31, 2016	As at March 31, 2015
Special Reserve	2,61,08,244	2,61,08,244
[In terms of Sec. 36(1) (viii) of the Income Tax Act, 1961]		
Securities Premium Account	23,84,61,540	23,84,61,540
Capital Reseve		
As per last Account	71,91,06,920	71,91,06,920
Adjustment for purchase of shares	-	(59,000)
Adjustment for share of profit/loss of Associate Company	(40,14,247)	(39,97,730)
General Reserve		
As per last Account	2,90,85,07,257	2,90,85,07,257
Profit and Loss Account		
As per Last Account	8,68,67,988	6,92,63,701
Transfer from Profit & Loss Account	2,26,73,520	2,56,64,016
Income Tax for earlier years adjusted	-	27,387
Earlier years adjustment	(14,06,363)	(4,42,138)
MAT Credit Entitlement	2,10,688	4,70,133

(All Figures in ₹)

Particulars	As at March 31, 2016	As at March 31, 2015
Depreciation charged to Retained earnings	(11,84,507)	(14,35,261)
Dividend Proposed	-	(55,50,000)
Provision for Dividend Tax	-	(11,29,850)
	3,99,53,31,040	3,97,49,95,219

Note 4: Long-Term Borrowings

Particulars	As at March 31, 2016	As at March 31, 2015
Secured Term Loans:		
from Banks	2,61,51,73,046	1,32,48,67,943
from Financial Institutions	1,29,28,37,789	1,98,56,56,578
[secured by charge on land and the structures standing there upon]		
	3,90,80,10,835	3,31,05,24,521

NOTE 5: Long-Term Provisions

Particulars	As at	As at		
Fai ticulais	March 31, 2016	March 31, 2015		
Provision for Gratuity	60,50,868	57,53,365		
Provision for Leave Encashment	61,70,797	45,82,498		
Provision for Dimunition in value of Investment	17,55,522	17,55,522		
	1,39,77,187	1,20,91,385		

NOTE 6: Other Non-Current Liabilities

Particulars	As at March 31, 2016	As at March 31, 2015
Expenses Payable	10,703	-
Advance from Body Corporates	65,50,31,134	86,56,45,714
Security Deposit Payable	1,63,36,74,368	20,84,804
	2,28,87,16,205	86,77,30,518

NOTE 7: Short Term Borrowings

Particulars	As at March 31, 2016	As at March 31, 2015
Secured Loan:		
Working Capital Loan from Banks	42,43,34,262	49,59,66,530
Car Loan from Bank	7,95,509	25,04,619
Unsecured Loan:		
Bodies Corporate	90,70,00,000	55,65,00,000
	1,33,21,29,771	1,05,49,71,149

NOTE 8: Short Term Provisions

Particulars	As at March 31, 2016	As at March 31, 2015
Provision for Gratuity	3,10,593	1,85,945
Provision for Leave encashment	4,32,159	2,38,056

Consolidated Significant Accounting Policies and Notes to Financial Statements (Contd.) (All Figures in ₹)

Particulars	As at March 31, 2016	As at March 31, 2015
Provision for Expenses	79,153	1,14,040
Provision for Dividend	_	55,50,000
Provision for Dividend Tax	-	11,29,850
Provision for Taxation	5,36,15,616	4,04,89,569
	5,44,37,521	4,77,07,460

NOTE 9: Other Current Liabilities

Particulars	As at March 31, 2016	As at March 31, 2015
Amounts to be credited to Investor Education & Protection Fund:		
Unclaimed Dividend	12,70,206	5,74,609
Interest Accrued and Due	5,19,94,979	13,62,93,854
Current Maturities of Long Term Borrowings	5,00,00,000	5,00,00,000
Income Received in Advance	29,38,16,942	77,72,74,985
Retention Money Received	10,83,470	_
Temporary Overdraft	2,72,24,720	8,34,67,900
Security Deposits Received	2,33,66,428	8,29,14,404
Other Liabilities	23,61,70,953	33,10,08,076
	68,49,27,698	1,46,15,33,828

NOTE 10: Fixed Assets

	Gross Block			Depreciation / Amortisation			Depreciation / Amortisation			Block	
Particulars	As on 01.04.2015	Addition during the year	Sales/ Adjust- ments during the year	As on 31.03.2016	As on 01.04.2015	For the year	Adjusted with Retained Earnings	Sales/ Adjust- ments during the year	As on 31.03.2016	As on 31.03.2016	As on 31.03.2015
1. Tangible Assets											
Land	1,32,19,72,075	50,00,000	-	1,32,69,72,075	60,91,771	8,70,253	-	-	69,62,024	1,32,00,10,051	1,31,58,80,304
Building	3,42,51,453	_	-	3,42,51,453	1,28,92,442	4,08,873	-	_	1,33,01,316	2,09,50,138	2,13,59,011
Plant & Machinery	2,51,16,746	13,790	ı	2,51,30,536	1,20,65,058	15,96,140	-	_	1,36,61,199	1,14,69,338	1,30,51,688
Vehicles	98,25,730	14,82,197	33,91,902	79,16,025	63,61,259	11,69,426	-	30,27,403	45,03,282	34,12,743	34,64,471
Furniture & Fixture	2,61,27,886	1,33,474	-	2,62,61,360	1,41,70,295	60,13,519	_	10,88,348	1,90,95,465	71,65,895	1,19,57,591
Office Equipment	65,18,439	4,21,698	-	69,40,136	58,05,385	11,67,217	_	1,04,542	68,68,060	72,077	7,13,053
Computers & Accessories	1,52,06,743	5,64,190	ı	1,57,70,933	1,37,30,740	3,11,131	1	-	1,40,41,871	17,29,061	14,76,003
	1,43,90,19,072	76,15,349	33,91,902	1,44,32,42,519	7,11,16,951	1,15,36,559	-	42,20,294	7,84,33,217	1,36,48,09,302	1,36,79,02,121
2. Intangible Assets											
Computer Software	25,92,747	68,446	-	26,61,193	20,86,228	4,67,596	_	53,930	24,99,894	1,61,299	5,06,519
	25,92,747	68,446	-	26,61,193	20,86,228	4,67,596	_	53,930	24,99,894	1,61,300	5,06,519
3. Development Rights	90,94,82,924	_	-	90,94,82,924	10,89,681	_	_	_	10,89,681	90,83,93,243	90,83,93,243
	90,94,82,924	-	-	90,94,82,924	10,89,681	-	-	_	10,89,681	90,83,93,244	90,83,93,243
4. Capital Work in Progress	1,54,58,88,955	49,14,07,137	-	2,03,72,96,092	_	_	_	_	-	2,03,72,96,092	1,54,58,88,955
	1,54,58,88,955	49,14,07,137	-	2,03,72,96,092	_	_	_	-	-	2,03,72,96,092	1,54,58,88,955
Current Year	3,89,69,83,698	49,90,90,932	33,91,902	4,39,26,82,728	7,42,92,859	1,20,04,155	-	42,74,224	8,20,22,791	4,31,06,59,937	3,82,26,90,839
Previous Year	3,28,59,02,091	63,12,58,086	1,76,480	3,89,69,83,698	8,35,18,426	1,00,24,076	8,97,387	1,47,029	7,42,92,859	3,82,26,90,839	

Consolidated Significant Accounting Policies and Notes to Financial Statements (Contd.) (All Figures in ₹)

NOTE 11: Non- Current Investments

Particulars	As at March 31, 2016	As at March 31, 2015
1. Equity Shares (Other Than Trade)		
(at cost fully paid up unless otherwise specified)		
QUOTED		
Sterling Guarantee & Finance Limited	2,26,500	2,26,500
15100 (P.Y. 15100) Equity Shares of ₹ 10/- each fully paid up		
UNQUOTED		
Others		
Asian Healthcare Services Limited	10,50,00,000	2,10,00,000
10500000 (P.Y. 2100000) Equity Shares of ₹ 10/- Each fully paid up		
Note: out of the above 10500000 shares 8400000 shares are pending		
transfer in the name of the Company		
Suasth Health Care (India) Private Limited	3,59,85,753	3,60,02,270
4000000 (P.Y. 4000000) Equity Shares of ₹ 10/- Each fully paid up		
(Value adjusted with share of profit / Loss upto 31st March 2016)		
Telerama (India) Limited (in liquidation)	1,09,022	1,09,022
9500 (P.Y. 9500) Equity Shares of ₹ 10/- each fully paid up		
Continental Commercial Company Limited	14,20,000	14,20,000
14200 (P.Y. 14200) Equity Shares of ₹ 100/- each fully paid up		
Avarsekar Realty Private Limited	1,000	_
100 (P.Y. Nil) Equity Shares of ₹ 10/- each fully paid up		
Vindhyachal Attivo Food Park Private Limited	1,50,000	-
15000 (P.Y. Nil) Equity Shares of ₹ 10/- each fully paid up		
2. In Joint Ventures		
Bengal Shristi Infrastructure Development Limited	1,23,13,00,000	1,23,13,00,000
989800 (P.Y. 989800) Equity Shares of ₹ 10/- each fully paid up		
Shristi Hotel Private Limited	1,28,87,00,000	1,28,87,00,000
59985000 (P.Y. 59985000) Equity Shares of ₹ 10/- each fully paid up		
Note: out of the above 59985000 shares 13831154 shares are pending		
transfer in the name of the Company		
Investment Held by Joint Ventures in others	3,93,431	3,93,431
Consolidation Eliminations	(47,14,36,596)	(47,14,36,596)
3. Investment Property		
Written Down Value	1,82,79,729	1,90,28,823
Less: Depreciation	(7,49,094)	(7,49,094)
Net Investment	2,20,93,79,745	2,12,59,94,357

NOTE 12: Long Term Loans & Advances

Particulars	As at March 31, 2016	As at March 31, 2015
Security Deposits	7,19,41,708	1,19,80,232
Advances Recoverable in cash or in kind	1,01,05,36,375	26,47,60,870
Mat Credit Entitlement	54,16,212	52,05,524
	1,08,78,94,295	28,19,46,626

NOTE 13: Non- Current Assets

Particulars	As at March 31, 2016	As at March 31, 2015
Preliminary & Pre- operative Expense	3,83,040	2,35,61,367
Entertainment Tax Recoverable	-	1,43,61,650
Interest Accrued but not due	47,103	29,178
	4,30,143	3,79,52,195

NOTE 14: Inventory

(As taken, valued and certified by the management)

Particulars	As at March 31, 2016	As at March 31, 2015
Raw Materials	23,55,622	52,39,514
Work in Progress	2,37,92,11,546	2,78,82,68,398
Finished Premises	39,81,67,134	1,66,22,188
	2,77,97,34,302	2,81,01,30,100

NOTE 15: Trade Receivables

Particulars	As at March 31, 2016	As at March 31, 2015
Sundry Debtors		
Unsecured, Considered good:		
Debts over six months	2,80,43,891	7,01,43,532
Others	88,28,09,210	56,30,60,668
Accrued revenue	1,61,89,337	3,71,70,312
	92,70,42,438	67,03,74,512

NOTE 16: Cash and Cash Equivalents

Particulars	As at March 31, 2016	As at March 31, 2015
Cash in Hand	15,07,907	12,74,401
Balance with Scheduled Banks :		
In Current Accounts	1,66,39,456	8,57,72,011
In Unclaimed Dividend Account	12,70,206	5,74,609
In Special Account (Relating to Public Deposit)	1,72,410	1,72,410
In Fixed Deposit Accounts < 3 months	46,213	7,89,260
In Fixed Deposit Accounts > 3 months < 12 months	5,78,44,782	4,98,51,871
In Liquid Funds	65,83,500	
	8,40,64,474	13,84,34,562

NOTE 17: Short Term Loans and Advances

Particulars	As at March 31, 2016	As at March 31, 2015
Unsecured and Considered good:		
Advances recoverable in cash or in kind or for value to be received	1,62,28,95,007	1,66,56,44,232

(All Figures in ₹)

Particulars	As at March 31, 2016	As at March 31, 2015
Advance Income Tax including Tax Deducted at Source	12,37,58,268	8,32,78,856
Prepaid Expenses	3,48,330	2,92,691
Interest Accrued on Others	97,35,704	71,16,919
Security and Other Deposits:		
Government Authorities	-	17,000
Others	15,43,278	12,69,386
	1,75,82,80,587	1,75,76,19,084

NOTE 18: Revenue from Operations

Particulars	Year ended March 31, 2016	Year ended March 31, 2015
Income from Operations	1,61,90,90,291	1,42,57,28,514
Revenue from Real Estate Projects	34,85,42,636	11,08,15,512
Transfer fee/cancellation fee	24,02,352	7,64,203
Box Office Collection (net)	-	12,40,780
Income From Other Operations	48,94,532	23,93,207
	1,97,49,29,811	1,54,09,42,216

NOTE 19: Other Income

Particulars	Year ended March 31, 2016	Year ended March 31, 2015
Interest:		
Fixed Deposits	73,53,128	1,46,21,471
Others	-	3,970
Profit on Sale of Fixed Assets	65,500	_
Rent received	1,01,99,463	14,17,800
Liability no longer required written back	34,11,275	22,349
Miscellaneous Receipts	4,47,07,229	2,56,57,253
	6,57,36,595	4,17,22,843

Note- 20: (Increase)/Decrease In Stock

Particulars	Year ended March 31, 2016	Year ended March 31, 2015
Opening Stock:		
Finished Goods	44,39,690	44,39,690
Work in Progress	2,80,04,50,896	2,42,29,71,951
Less: Closing Stock:		
Finished Goods	(44,39,690)	(44,39,690)
Work in Progress	(2,77,29,38,989)	(2,80,04,50,895)
	2,75,11,907	(37,74,78,944)

NOTE- 21: Direct Project Expenses

Particulars	Year ended March 31, 2016	Year ended March 31, 2015
Opening Stock of Raw Materials	52,39,514	56,46,907
Add : Purchases	42,32,34,763	27,85,01,310
Less : Closing Stock of Raw Materials	(23,55,622)	(52,39,514)
	42,61,18,655	27,89,08,703
Construction Expenses	59,96,62,751	86,86,24,458
Consumable and Fuel Expenses	39,36,158	24,36,178
Miscellaneous Site Expenses	23,35,920	1,33,93,457

1,03,20,53,484

1,16,33,62,796

NOTE 22: Employee Benefit Expenses

Particulars	Year ended March 31, 2016	Year ended March 31, 2015
Salaries, Wages, Gratuity & Staff Cost	12,12,61,541	10,86,91,802
Staff Welfare	17,34,057	18,13,341
	12,29,95,598	11,05,05,143

NOTE 23: Finance Cost

Particulars	Year ended March 31, 2016	Year ended March 31, 2015
Interest Expense	49,17,68,186	43,15,38,316
Bank charges	4,99,41,272	1,79,94,937
Other Finance Charges	33,68,456	59,42,994
	54,50,77,914	45,54,76,247

NOTE 24: Depreciation and Amortization Expenses

Particulars	As at March 31, 2016	As at March 31, 2015
Depreciation and Amortization Expenses	1,05,95,234	92,68,247
Depreciation of Investment Property	7,49,093	7,49,093
Less. Depreiciation charged to project WIP	(9,12,361)	(9,12,361)
	1,04,31,966	91,04,979

NOTE 25: Other Expenses

Particulars	As at March 31, 2016	As at March 31, 2015	
Business Development Expenses	65,89,991	23,54,045	
Consultancy, Professional Fees and Other Service Charges	3,69,75,720	3,53,52,132	
Directors' Sitting Fees	28,62,000	31,09,000	
Rent	28,64,689	26,81,623	
Rates and Taxes	93,05,940	4,20,37,520	
Electricity Charges	21,80,355	32,85,682	
Insurance Cost	8,33,158	7,57,154	

(All Figures in ₹)

	26,57,86,298	18,48,86,615
Miscellaneous Expenses	3,84,22,167	3,90,02,837
Advertisement	64,28,211	62,47,773
As Tax Audit Fees	62,104	88,859
As Auditors	3,97,641	5,34,888
Remuneration to Auditor:	-	_
Repairs and Maintenance	51,65,411	51,14,650
Irrecoverable Debts/Loans and Advances written off	12,38,25,626	1,24,83,010
Travelling and Conveyance Expenses	2,71,07,779	2,78,73,052
Postage & Telephone Expenses	17,50,955	25,84,574
Printing and Stationery	10,14,551	13,79,816

- 26. In accordance with Accounting Standard 21 "Consolidated Financial Statements" notified by the Central Government under Companies (Accounting Standards) Rules 2006, the Consolidated Financial Statements of Shristi Infrastructure Development Corporation Limited includes the financial statements of all its subsidiaries which are more than 50% owned and controlled. Subsidiaries that have subsidiaries have been considered for preparation of the Consolidated Financial Statements of Shristi Infrastructure Development Corporation Limited. Financial Statements of Joint Ventures have been considered in accordance with the requirements of Accounting Standard 27 Financial Reporting of interest in Joint Ventures notified by the Central Government under Companies (Accounting Standards) Rules, 2006.
- 27. There are no Micro, Small and Medium Enterprises, to whom the Company owes dues, which are outstanding for more than 45 days as at 31st March 2016. This information as required to be disclosed under the Micro, Small and Medium Enterprises Development Act, 2006 has been determined to the extent such parties have been identified on the basis of information available with the Company.
- **28.** Deferred Tax has been recognized as per AS 22 in respect of timing difference relating to accumulated depreciation and 43B items, which is capable of being reversed in future.

29. Capital expenditure – Contingent & Commitment:

There is no commitment by the Company towards capital expenditure and no contingent liabilities arise on this account.

30. Use of Estimates and Judgment:

The Company has not made any estimate or made use of any judgment while recording transactions of the Company.

- 31. Contract Receipt includes unbilled revenue and value of Materials sold to sub-contractors.
- 32. (a) Pursuant to scheme of amalgamation between Shristi Infrastructure Development Corporation Limited (Transferee Company) and Shristi Housing Development Ltd., Vitthal Hospitality Private Limited and Vivekananda Skyroad Limited (herein after refer to as Transferor Companies) as approved by the Hon'ble High Court at Kolkata on 16th February, 2016 the Transferor Companies stand amalgamated with the Transferee Company. Consequently all the properties, rights and powers of the Transferor Companies with effect from the Appointed Date (1st January 2015) transferred to and vest in the Transferee Company & all the estate & interest of the Transferor Companies. Also all the debt liabilities, duties and obligations of the Transferee Company and become the debt liabilities, duties and obligation of the Transferee Company.
 - (b) The effective date of Amalgamation for accounting purposes is 31st March 2016.
 - (c) The amalgamation has been accounted for under "Pooling and Interest method" as prescribed by the accounting standard, AS-14 "Accounting of Amalgamation" in accordance to which;
 - 1. The assets and liabilities of the Transferor Companies have been incorporated in the Financial Statement of the Transferee Company with effect from the appointed date.
 - 2. In terms of the said scheme of Amalgamation all shares held by the Transferee Company in the share capital of

(All Figures in ₹)

Shristi Housing Development Limited and all shares held by Shristi Housing Development Limited in the share capital of Vitthal Hospitality Private Limited and Vivekananda Skyroad Limited shall stand cancelled, upon the scheme becoming effective. Accordingly in lieu thereof no allotment of any new share or any payment is made to any person.

3. Details of Summarised Values of assets and liabilities of Shristi Housing Development Ltd., Vitthal Hospitality Private Limited and Vivekananda Skyroad Limited as acquired pursuant to the scheme and the treatment of the difference between the net assets acquired and the cost of investments held by the Company are as under:-

Particulars	Appointed date 1st January 2015 (₹)
Fixed Assets (Net)	1,288,651,001
Inventories	1,472,656,084
Investments	2,545,865,680
Current and Non-Current Assets	2,024,663,043
Cash and Bank Balances	24,303,274
Total Assets	7,356,139,081
Loans	1,899,639,903
Current and Non-Current Liabilities	2,539,812,392
Total Liabilities	4,439,452,295
Net Assets Acquired	2,916,686,786
Less: Value of Investments held by the Company	2,700,000
Balance Adjusted against Reserves	2,913,986,786
Details of Amount Adjusted against Reserves	
General Reserve Taken over	2,898,583,862
Statement of Profit and Loss account Taken over	15,402,924
	2,913,986,786

33. Related Party Transactions

The Company has transactions with the following related parties:

A. Key Management Personnel :

Sunil Jha : Managing Director

Hari Prasad Kanoria : Chief Mentor

Badri Kumar Tulsyan : Chief Financial Officer

Manoj Agarwal : Company Secretary

Summary of transactions with the above-related parties is as follows:

Nature of Transactions	Transactions for the year ended on 31.03.2016 (₹)	Transactions for the year ended on 31.03.2015 (₹)
Remuneration to Key Management Personnel:		
Sunil Jha	80,00,000	71,63,054
Badri Kumar Tulsyan	40,65,396	30,19,396
Manoj Agarwal	19,51,032	16,36,104
Reimbursement of Expenses to:		
Chief Mentor	4,98,873	3,81,542

34. The Consolidated Financial Statement (CFS) comprise the financial statements of Shristi Infrastructure Development

(All Figures in ₹)

Corporation Limited, its Subsidiaries and its interest in Joint Ventures as on 31.03.2016, which are as under:

	Name of the Company	% Shareholding
(i)	Subsidiaries:	
	Shristi Udaipur Hotels & Resorts Private Limited	
	(Balance 60.01% held by SUIDL)	39.99
	Shristi Urban Infrastructure Development Limited (SUIDL)	59.99
	Border Transport Infrastructure Development Limited	100.00
	East Kolkata Infrastructure Development Private Limited	100.00
	Kanchan Janga Integrated Infrastructure Development Private Limited	73.94
	Medinet Services Private Limited	75.00
	Finetune Engineering Services Private Limited	100.00
	Vipani Hotels & Resorts Private Limited	100.00
(iii)	Joint Ventures:	
	Bengal Shristi Infrastructure Development Limited	49.78
	TSCCF Shristi Infrastructure Development Limited *	49.05
	Shristi Hotel Private Limited	50.00
(iv)	Associates	
	Suasth Health Care (India) Private Limited	49.32
	Suasth Liver Centre Private Limited	49.32

^{*} Accounts of these companies for the year ended 31st March, 2016 have not been adopted by the respective Board of Directors.

Transactions with Joint Venture Companies as considered in consolidation are as below:

Particulars	Balance as on 01.04.2015 (₹)	Received during the period (₹)	Paid during the period (₹)	Balance as on 31.03.2016 (₹)
Shristi Hotel Private Limited				
Sundry Debtors	(12,40,66,203)	8,12,78,316	27,65,03,753	7,11,59,234
Security Deposit Received	6,00,00,000	_	_	6,00,00,000
Bengal Shristi Infrastructure				
Development Limited				
Short Term Advance	17,76,76,798	1,16,10,258	7,67,68,757	24,28,35,298

35. Investment in Associate companies has been accounted under the equity method as per (AS 23) – "Accounting for Investment in Associate in Consolidated Financial Statement."

The Company accounts for its share in the change in net assets of the associates, post acquisition, after eliminating unrealized profit and losses resulting from transactions between the Company and its associates to the extent of its shares, through its Profit & Loss Account to the extent such changes is attributable to the associates Profit & Loss Account and through its reserves for the balances, based on available information.

The difference between the cost of investment in the associates and the share of net assets at the time of acquisition of shares in the associates is identified in the financial statement as Goodwill or Capital Reserve as the case may be.

36. Segment wise details as required by AS-17 of "Segment Reporting" notified by the Central Government under the Companies (Accounts) Rules, 2014 and Companies (Accounting Standards) Amendment Rules 2016 is as under-

Particulars	Year Ended 31.03.2016 Audited (₹ Lakhs)	Year Ended 31.03.2015 Audited (₹ Lakhs)		
1. Segment Revenue				
a) Construction & Allied services	12,376	10,502		

(All Figures in ₹)

		, 0
b) Infrastructure Development	7,373	4,781
c) Others	-	126
Total Income from Operations	19,749	15,409
Add: Un-allocable Income	657	417
Total Income	20,406	15,826
2. Segment Results		
a) Construction & Allied services	2,837	1,496
b) Infrastructure Development	3,003	3,396
c) Others	(21)	31
Total Profit Before Interest and Tax	5,819	4,923
Less: Interest	5,451	4,555
Total Profit Before Tax	368	368
3. Capital Employed		
(Segment Assets-Segment Liabilities)		
a) Construction & Allied services	5,177	6,906
b) Infrastructure Development	88,628	77,907
c) Others	770	812
Total	94,575	85,625

37. Contingent Liabilities:

Particulars	2015-16 (₹ in Crores)	2014-15 (₹ in Crores)
Outstanding Guarantees	348.02	202.56

38. Basic and Diluted Earning Per Share:

Earning per share has been considered as per the guidance of AS 20 issued by the Institute of Chartered Accountants of India.

Particulars	2015-2016	2014-2015
Net profit after tax and minority interest as per profit and loss account (₹)	22,673,522	25,664,011
Number of Shares	22200000	22200000
Basic and Diluted Earnings Per Share (₹)	1.02	1.16
Face Value per Equity Share (₹)	10	10

39. Additional Information as per Schedule III of the Companies Act, 2013

SI.		Net Assets i.e. total assets minus total liabilities		Share in Profit or Loss (Profit After Tax)			
No.	Name of the entity	As % of consolidated net assets	Amount	As % of consolidated profit & loss	Amount		
Pare	Parent Company:						
1	Shristi Infrastructure Development Corporation Limited	68.95	3,97,58,30,878	116.06	2,63,14,494		
Subs	idiaries:	_		_			
2	Shristi Urban Infrastructure Development Private Limited	0.48	2,74,88,403	(25.61)	(58,06,355)		
3	Shristi Udaipur Hotels & Resorts Private Limited	0.86	4,95,00,000	_			

(All Figures in ₹)

Name of the entity		e. total assets Il liabilities	Share in Profit After	=	
Name of the entity		l liabilities	After	Tax)	
Name of the entity	As % of		After Tax)		
			As % of		
	consolidated	Amount	consolidated	Amount	
	net assets		profit & loss		
Kanchan Janga Integrated Infrastructure Development Private Limited	0.15	85,91,649	6.15	13,95,944	
Finetune Engineering Services Private Limited	0.04	20,72,608	(0.06)	(13,785)	
Vipani Hotels & Resorts Private Limited	0.01	6,33,715	-	_	
Border Transport Infrastructure Development	0.50	2,87,90,000	-	_	
Limited					
East Kolkata Infrastructure Development Private	0.02	10,00,000	-	_	
Medi-Net Services Private Limited	0.01	3,00,000	_		
ity Interests in all subsidiaries	0.37	2,14,00,700	(0.14)	(32,491)	
iates Companies:					
Suasth Health Care (India) Private Limited	1.41	8,11,00,000	_	_	
Suasth Liver Centre Private Limited	(0.14)	(80,39,187)	_	_	
Asian Healthcare Services Limited	1.82	10,50,00,000	-	_	
Joint Ventures:					
Shristi Hotel Private Limited	24.65	1,42,11,39,865	(0.48)	(1,09,497)	
TSCCF Shristi Infrastructure Development Limited	0.14	82,56,577	2.22	5,04,053	
Bengal Shristi Infrastructure Development Limited	0.75	4,31,05,936	1.86	4,21,157	
TOTAL	100	5,76,61,71,144	100	2,26,73,520	
	Development Private Limited Inetune Engineering Services Private Limited Inetune Engineering Services Private Limited Inpani Hotels & Resorts Private Limited Information Infrastructure Development Infrastructure Development Private Infrastructure Infrastructure Infrastructure Infrastructure Infrastructure Infrastructure Infrastructure Infrastructure Development Inf	Annchan Janga Integrated Infrastructure Development Private Limited Development Private Limited Dinetune Engineering Services Private Limited Dingani Hotels & Resorts Private Limited Dingani Hotels & Resorts Private Limited Dingani Hotels & Resorts Private Limited Development Dingani Hotels & Resorts Private Limited Dingani Hotels & Resorts Private Limited Dingani Hotels & Resorts Private Development Dingani Hotels & Resorts Private Development Dingani Hotels & Resorts Private Development Dingani Hotels & Resorts Private Limited Dingani Hotels Dingani H	Annchan Janga Integrated Infrastructure Development Private Limited Janga Integrated Infrastructure Development Private Limited Janga Integrated Infrastructure Development Development Development Infrastructure Development Developme	Annchan Janga Integrated Infrastructure development Private Limited dinetune Engineering Services Private Limited diagram Hotels & Resorts Private Limited dineture dinetur	

^{40.} The company has reclassified the previous year's figures in accordance with the requirement applicable in the current year.

As per our report of even date For **S. S. KOTHARI & CO.**

Chartered Accountants

Firm Regn. No. 302034E

R.N. BARDHAN

Partner

Membership No.17270

Place: Kolkata

Date: 27th May 2016

On behalf of the Board

Dipak Kr. Banerjee

Chairman

Sunil Jha

Managing Director

B. K. Tulsyan

Chief Financial Officer

Manoj Agarwal Company Secretary

(All Figures in ₹)

Form AOC-1

Statement containing salient features of the Financial Statement of Subsidiaries/ Associate Companies/Jjoint Ventures

[Pursuant to first proviso to sub-section (3) of section 129 read with Rule 5 of Companies (Accounts) Rules, 2014]

Part "A": Subsidiaries

Name of the subsidiary	Shristi Urban Infrastruc ture Development Limited	Shristi Udaipur Hotels & Resorts Private Limited	Kanchan Janga Integrated Infrastruc ture Develop ment Private Limited	Finetune Engineering Services Private Limited	Vipani Hotels & Resorts Private Limited	Infrastruc	East Kolkata Infrastruc ture Development Private Limited	Medi-net Services Private Limited
SI. No.	1	2	3	4	5	6	7	8
Reporting period for the subsidiary	1st April,	1st April,	1st April,	1st April,	1st April,	1st April,	1st April,	1st April,
concerned, if different from the	2015 to 31st	2015 to 31st	2015 to 31st	2015 to 31st	2015 to 31st	2015 to 31st	2015 to 31st	2015 to 31st
holding company's reporting period	March, 2016	March, 2016	March, 2016	March, 2016	March, 2016	March, 2016	March, 2016	March, 2016
Reporting currency and Exchange	INR	INR	INR	INR	INR	INR	INR	INR
rate as on the last date of the								
relevant Financial year in the case of								
foreign subsidiaries								
Share Capital	5,00,00,000	4,95,00,000	50,00,000	2,00,00,000	49,60,000	35,45,000	10,00,000	4,00,000
Reserves & Surplus	(25,11,197)	0	48,94,649	(1,79,27,392)	(43,26,285)	25245000	0	0
Total Assets	9,09,96,632	43,36,09,991	25,63,12,787	21,08,822	41,31,279	2,88,34,117	10,00,000	3,01,55,922
Total Liabilities	9,09,96,632	43,36,09,991	25,63,12,787	21,08,822	41,31,279	2,88,34,117	10,00,000	3,01,55,922
Investments	3,00,00,000	0	0	0	0	0	0	0
Turnover	0	0	9,48,50,504	0	0	0	0	0
Profit/ Loss before Taxation	(57,56,741)	0	20,95,944	(12,970)	0	0	0	0
Provision for Taxation	49,614	0	7,00,000	815	0	0	0	0
Profit/ Loss after Taxation	(58,06,355)	0	13,95,944	(13,785)	0	0	0	0
Proposed Dividend	0	0	0	0	0	0	0	0
% of shareholding	59.99	39.39	73.94	100	100	100	100	75

Note:

- 1. Name of subsidiaries which are yet to commerce operation
 - (i) Border Transport Infrastructure Development Limited
 - (ii) Vipani Hotels & Resorts Private Limited
 - (iii) Finetune Engineering Services Private Limited
- 2. Names of subsidiaries which have been liquidated or sold during the year:
 - (i) Shristi Housing Development Limited, alongwith its two subsidiaries, i.e. Vitthal Hospitality Private Limited and Vivekananda Skyroad Limited has amalgamated with Company pursuant to Hon'ble Calcutta High Court Order, dated 16th February, 2016 which became effective on 31st March, 2016.
 - (ii) During the year under review, the shares held in World City Development Private Limited (sub-subsidiary of Company) has been transferred.

(All Figures in ₹) Form AOC-1

Statement containing salient features of the financial statement of Subsidiaries/ Associate Companies/Joint Ventures Part "B": Associates and Joint Ventures

SI. No.	Name of Associates/Joint Ventures	Shristi Hotel Private Limited	TSCCF Shristi Infrastructure Development Limited	Bengal Shristi Infrastructure Development Limited	Asian Healthcare Services Limited	Suasth Health Care (India) Private Limited	Suasth Liver Centre Private Limited	
	Relationship	Joint Venture	Joint Venture	Joint Venture	Associate	Associate	Associate	
1	Latest audited Balance Sheet Date	31st March 2016	31st March 2016	31st March 2016	31st March 2016	31st March 2016	31st March 2016	
2	Shares of Associate/Joint Ventures held by the company on the year end							
	No.	46153846	247500	989800	10500000	4000000	4000000	
	Amount of Investment in Associates/Joint Venture	461538460	2475000	9898000	105000000	40000000	40000000	
	Extent of Holding %	50	49.05	49.78	49.88	49.32	49.32	
3	Description of how there is significant influence	"Control of 50% of Total Share Capital"	"Control of 49.05% of Total Share Capital"	"Control of 49.78% of Total Share Capital"	"Control of 49.88 of Total Share Capital"	"Control of 49.32% of Total Share Capital"	"Control of 49.32% of Total Share Capital"	
4	Reason why the associate/joint venture is not consolidated	NA	NA	NA	NA	NA	NA	
5	Networth attributable to Shareholding as per latest audited Balance Sheet	1,42,11,39,865	82,56,577	4,31,05,936	10,50,00,000	8,11,00,000	(80,39,187)	
6	Profit / Loss for the year							
	i. Considered in Consolidation	(1,09,497)	5,04,053	4,21,157	0	0	0	
	ii. Not Considered in Consolidation	0	0	0	0	0	0	

1. Names of associates or joint ventures which are yet to commence operations: None

2. Names of associates or joint ventures which have been liquidated or sold during the year: None

On behalf of the Board

Dipak Kr. Banerjee **Sunil Jha** Chairman

Managing Director

Place: Kolkata B. K. Tulsyan Manoj Agarwal Date: 27th May 2016 Chief Financial Officer Company Secretary

Shristi Infrastructure Development Corporation Limited Notes:





Shristi Infrastructure Development Corporation Limited

CIN: L65922WB1990PLC049541

REGISTERED OFFICE:

Plot No. X - 1, 2 & 3, Block EP, Sector - V, Salt Lake City, Kolkata 700 091 Tel: +91 33 4020 2020 | Fax: +91 33 4020 2099

E-mail: contact@shristicorp.com

DELHI OFFICE:

D 2, Southern Park, Saket Place, Saket, New Delhi 110 017 Tel: +91 11 6602 5600 | Fax: +91 11 6602 5883

E-mail: response@shristicorp.com

www.shristicorp.com